

2015 RESEARCH PROGRESS REPORT

ISSN-0090-8142

Hilton-Portland & Executive Tower

PORTLAND, OREGON

March 9-12, 2015

1

FOREWORD

The 2014 Research Progress Report of the Western Society of Weed Science (WSWS) is a compilation of research investigations contributed by weed scientists in the western United States of America. The objective of the Research Progress Report is to provide an avenue for presentation and exchange of on-going research to the weed science community. The information in this report is preliminary; therefore, it is not for the development of endorsements or recommendations.

The reports contained herein and their respective content, format, and style are the responsibility of the author(s) who submitted them. Reports are printed as received from the authors.

WSWS appreciates the time and effort of the authors who shared their research results with the members of WSWS.

Traci Rauch Research Progress Report Editor Western Society of Weed Science www.wsweedscience.org




TABLE OF CONTENTS

Project 1: WEEDS OF RANGE AND NATURAL AREAS

| Effect of aminocyclopyrachlor applied as a dry or liquid formulation on common | |
|--|----|
| milkweed and prairie dogbane | 5 |
| Effect of aminocyclopyrachlor on established grasses | 7 |
| Aminopyralid applied alone or in combination with clopyralid or chlorsulfuron in the | |
| spring for Canada thistle control | 10 |
| Herbicide mixtures applied in the spring or fall for absinth wormwood control | 11 |
| Aminocyclopyrachlor application proximity affects common cottonwood injury | |
| | |

Project 2: WEEDS OF HORTICULTURAL CROPS

| Topramezone for goosegrass control in bermudagrass turf | |
|---|--|
| Farm-scale tests of the effect of spring-applied clopyralid on peppermint oil yield | |

Project 3: WEEDS OF AGRONOMIC CROPS

| Impact of preceding crop on alfalfa suppression of weeds | 21 |
|--|----|
| Glyphosate application timing and tank mixtures with phenmedipham and desmedipham | 23 |
| Tank mix partners used with glyphosate for weed control in Roundup Ready sugar beet | 26 |
| Timing of soil-active herbicide incorporation with sprinkler irrigation | 29 |
| Herbicide application timing in chickpea | 31 |
| Efficacy of pyroxasulfone, fluthiacet, thiencarbazone, flumetsulam, and clopyralid | |
| in glyphosate-resistant irrigated corn | 32 |
| Weed control in irrigated corn with combinations of thiencarbazone, isoxaflutole | |
| pyroxasulfone, fluthiacet, dicamba, and tembotrione | 35 |
| Efficacy of bicyclopyrone, mesotrione, saflufenacil, topramezone, and rimsulfuron in | |
| irrigated glyphosate-resistant corn | 38 |
| Sequential treatments of rimsulfuron, mesotrione, thifensulfuron, isoxaflutole, and | |
| glyphosate mixtures for weed control in irrigated corn | 42 |
| Fallow weed control with preemergence tank mixes of saflufenacil, pyroxasulfone | |
| metribuzin, dicamba, atrazine, isoxaflutole, and thiencarbazone | 45 |
| Crop tolerance to fall herbicide applications in established perennial | |
| ryegrass grown for seed | 48 |
| Palmer amaranth control and sorghum response to pyrasulfotole/bromoxynil | |
| tank mixtures | 50 |
| Weed control and crop response in acetolactase synthase tolerant grain sorghum | |
| with liquid nicosulfuron tank mixtures | |
| Comparison of wild oat and broadleaf herbicides in irrigated spring wheat | |
| Broadleaf weed control in spring wheat with A19278A | |
| Pyroxasulfone on spring wheat - crop safety and efficacy on Italian ryegrass | |
| Wild oat control in spring wheat with flucarbazone-sodium | 61 |
| Italian ryegrass control with pyroxasulfone/carfentrazone in wheat | |
| Rattail fescue and downy brome control in winter wheat | |
| Italian ryegrass control with flumioxazin and pyroxasulfone in winter wheat | 68 |

| Cereal rye control in winter wheat | 70 |
|--|----|
| Management of multiple resistant annual ryegrass with pyroxasulfone | |
| Weed seed management during harvest of winter wheat | |
| ORCF-102 Clearfield winter wheat tolerance to tank-mixes of imazamox and | |
| sulfonylurea herbicides | 74 |
| Winter wheat response to pyroxasulfone | |

Project 4: TEACHING AND TECHNOLOGY TRANSFER

| Newly reported exotic species in Idaho for 2014 | 77 |
|---|----|
| Author Index | 79 |
| Keyword Index | 80 |

Effect of aminocyclopyrachlor applied as a dry or liquid formulation on common milkweed and prairie dogbane. Rodney G. Lym (Department of Plant Sciences, North Dakota State University, Fargo, ND 58108-6050). Aminocyclopyrachlor (AMCP) will control several invasive weeds in pasture, rangeland, and wildlands. While control of leafy spurge, Canada thistle, and the knapweeds are desirable, the gain must be measured against the loss of desirable native forbs. The purpose of this research was to evaluate the effect of AMCP on the native forbs common milkweed (*Asclepias syriaca* L.) and prairie dogbane (*Apocynum cannabinum* L.). While these native forbs are considered desirable in native prairie, they sometimes can be troublesome in cropland.

The common milkweed and prairie dogbane studies were separate experiments and were both established on July 1, 2013 in an ungrazed non-cropped area in north Fargo. The area was undisturbed prairie that had been heavily infested with leafy spurge. However, the *Aphthona* spp. biological control agents had reduced the weed to a minor component of the vegetation and many native species had returned. Treatments were applied using a hand-held boom sprayer delivering 17 gpa at 35 psi. Experimental plots were 3 by 3 feet and replicated six times in a randomized complete block design. The number of common milkweed or prairie dogbane plants in each plot were counted prior to treatment. First injury and then control was evaluated visually using percent injury or stand reduction compared to the untreated control.

Common milkweed was greatly reduced by all treatments in this study but there was a lot of variation from plant to plant and plot to plot as reflected in LSD values of up to 40% (Table 1). AMCP plus metsulfuron reduced common milkweed by an average of 92% compared to an average of 68% with AMCP plus 2,4-D. There was a natural reduction of 35% in the untreated plots from 2013 to 2014.

Prairie dogbane was also severely reduced by all treatments evaluated (Table 2). In contrast to the milkweed study, AMCP plus 2,4-D reduced prairie dogbane more than AMCP plus metsulfuron and control averaged 100 and 73%, respectively. Prairie dogbane declined 37% in the untreated control plots from 2013 to 2014.

AMCP applied with metsulfuron or 2,4-D reduced both common milkweed and prairie dogbane in this study. These species would be adversely affected in an invasive weed control program that included AMCP.

| | | Evaluation date | | | | |
|---------------------------------|----------------|-----------------|------------------------|------------|--|--|
| Treatment ^a | Rate | 31 July 13 | 30 Aug 13 | 14 July 14 | | |
| | oz/A | % injury | % injury — % control — | | | |
| AMCP + metsulfuron ^b | 1.1 + 0.18 | 30 | 67 | 88 | | |
| AMCP + metsulfuron | 1.8 + 0.3 | 37 | 83 | 100 | | |
| $AMCP + 2, 4-D^{\circ}$ | 1 + 7.6 | 27 | 75 | 72 | | |
| AMCP + 2,4-D | 1.7 + 12.7 | 58 | 100 | 64 | | |
| Tribenuron + 2,4-D + dicamba | 1.65 + 5.7 + 1 | 32 | 88 | 92 | | |
| Untreated | | 0 | 0 | 35 | | |
| LSD (0.05) | | 20 | 40 | 35 | | |

Table 1. Common milkweed control with aminocyclopyrachlor applied on July 1, 2013 at Fargo, North Dakota.

^aCommercial surfactant Induce at 0.25% applied with all treatments - Helena Chemical Co., 225 Schilling Blvd, Collierville, TN 38017.

^bCommercial formulations - Rejuvra and ^cRRW97 by E.I. duPont de Nemours and Company, 1007 Market Street, Wilmington, DE 19898.

| | | Evaluation date | | | |
|---------------------------------|----------------|-----------------|-----------|------------|--|
| Treatment ^a | Rate | 31 July 13 | 30 Aug 13 | 14 July 14 | |
| | oz/A | % injury | % control | | |
| AMCP + metsulfuron ^b | 1.1 + 0.18 | 13 | 0 | 71 | |
| AMCP + metsulfuron | 1.8 + 0.3 | 32 | 70 | 76 | |
| $AMCP + 2, 4-D^{\circ}$ | 1 + 7.6 | 74 | 100 | 100 | |
| AMCP + 2,4-D | 1.7 + 12.7 | 99 | 100 | 100 | |
| Tribenuron + 2,4-D + dicamba | 1.65 + 5.7 + 1 | 29 | 90 | 80 | |
| Untreated | • • • | 0 | 0 | 37 | |
| LSD (0.05) | | 40 | 28 | 28 | |

Table 2. Prairie dogbane control with aminocyclopyrachlor applied on July 1, 2013 at Fargo, North Dakota.

^aCommercial surfactant Induce at 0.25% applied with all treatments - Helena Chemical Co., 225 Schilling Blvd, Collierville, TN 38017.

^bCommercial formulations - Rejuvra and ^cRRW97 by E.I. duPont de Nemours and Company, 1007 Market Street, Wilmington, DE 19898.

Effect of aminocyclopyrachlor on established grasses. Rodney G. Lym. (Department of Plant Sciences, North Dakota State University, Fargo, ND 58108-6050). Aminocyclopyrachlor (AMCP) has been used to control a variety of invasive weed species in pasture and rangeland. AMCP is usually applied with chlorsulfuron for broad spectrum weed control, but will also be available as a commercial mixture with 2,4-D. The purpose of this research was to compare AMCP applied with chlorsulfuron formulated as a DG or with 2,4-D as a SL on cool- and warm-season grass species production.

The studies were conducted on North Dakota State University research land near Fargo, North Dakota. The grasses evaluated were the cool season species green needlegrass [*Nassella viridula* (Trin.) Barkworth] var. 'Lodorm' and intermediate wheatgrass [*Thinopyrum intermedium* (Host) Barkworth & D.R. Dewey] var. 'Manifest' and the warm season grass big bluestem (*Andropogon gerardii* Vitman) var. 'Bison'. The AMCP treatments were compared to a standard leafy spurge control herbicide mixture of picloram plus imazapic plus 2,4-D.

Grasses were seeded at Natural Resource Conservation Service recommended rates of 8 to 10 lb/A pure live seed using a 6-row grain drill with 12-inch spacing on May 26, 2011. The plots were 10 by 14 feet and replicated four times in a randomized complete block. Weed competition consisted primarily of Canada thistle (*Cirsium arvense* L.), common ragweed (*Ambrosia artemisiifolia* L), and perennial sowthistle (*Sonchus arvensis* L.). Treatments were applied using a hand-held boom sprayer delivering 17 gpa at 35 psi on June 7, 2013. Herbicide efficacy was estimated by visual assessment of grass response approximately 30 days after treatment and were made on a scale of 0 to 100, with 0 equal to no injury and 100 equal to complete above-ground grass control. Above-ground biomass was harvested in one 0.25-m² quadrats from the fourth and eighth rows, respectively, in each plot in mid-July 2013. Plants were separated into desired grass species, grass weeds, and broadleaf weeds. Harvested plant material was dried at 50 C for at least 72 hr and weighed to estimate yield.

Intermediate wheatgrass production tended to be greater than the untreated control when AMCP was applied at 0.6 to 0.7 oz/A with chlorsulfuron or 2,4-D, respectively (Table 1). Production tended to decrease as the AMCP rate increased. Intermediate wheatgrass production was 2075 lb/A when the standard treatment of picloram plus imazapic plus 2,4-D was applied compared to 3030 lb/A in the untreated control.

Green needlegrass production averaged 2510 lb/A when AMCP plus chlorsulfuron at 0.6 + 0.2 oz/A was used to control weeds compared to 2085 lb/A in the untreated control (Table 2). As in the intermediate wheatgrass study, production tended to decline when picloram plus imazapic plus 2,4-D was applied and only averaged 1690 lb/A. Big bluestem production was similar regardless of the treatment and averaged 3910 lb/A (Table 3)

In summary, treatments that included AMCP generally had greater grass production than the standard treatment of picloram plus imazapic plus 2,4-D. There was very little grass injury from any treatment except when 60% injury was observed when the standard was applied to green needlegrass. Based on this and other studies conducted at North Dakota State University, the use of AMCP for invasive weed control should not reduce desirable grass species production.

| | | | Evalu | ation date/s | pecies | |
|-----------------------------------|------------------|-----------------------|---------------------|---------------------------|------------------|---------------------------|
| | | 2 July 13 | | 8 July 13 | 8 July 13 | |
| Treatment ^a | Rate | Interm | ediate tgrass —— | Weedy broad- leaves | Weedy grasses | Interm. wheat grass |
| | oz/A | % inj lb/A dry weight | | | | % inj |
| $AMCP + chlorsulfuron^{b,c}$ | 0.6 + 0.2 | 1 | 3835 | 0 | 4 | 0 |
| $AMCP + chlorsulfuron^{b}$ | 1 + 0.4 | 3 | 3255 | 0 | 0 | 0 |
| $AMCP + 2,4-D^{b,d}$ | 0.7 + 5.1 | 3 | 3375 | 0 | 0 | 1 |
| $AMCP + 2,4-D^{b}$ | 1 + 7.6 | 3 | 3025 | 0 | 0 | 0 |
| Picloram + imazapic + 2,4-D + MSO | 4 + 1 +16 + 1 qt | 8 | 2075 | 0 | 0 | 1 |
| Untreated | | 2 | 3030 | 0 | 0 | 0 |
| LSD (0.10) | | 3 | 538 | NS | NS | NS |

Table 1. Effect of aminocyclopyrachlor applied with chlorsulfuron or 2,4-D on established intermediate wheatgrass, at Fargo, North Dakota.

^aTreatments were applied on June 7, 2013 to intermediate wheatgrass seeded on May 26, 2011. ^bSurfactant - Induce included at 0.25% - Helena Chemical Co., 225 Schilling Blvd, Collierville, TN 38017. ^cFormulations - Perspective and ^dRRW97 - E.I. duPont de Nemours and Company, 1007 Market Street, Wilmington, DE 19898.

| Table 2. Effect of aminocyclopyrachlor applied with chlorsulfuron or 2,4-D on established green needlegras | s at |
|--|------|
| Fargo, North Dakota. | |

| | Evaluation date/species | | | | | |
|-----------------------------------|-------------------------|-----------------------------|----------------------------|---------------------------|------------------|--------------------------|
| | | <u>2 July 13</u> | <u>2 July 13</u> <u>10</u> | | July 13 | |
| Treatment ^a | Rate | Green nee | edlegrass | Weedy broad- leaves | Weedy grasses | Green needle grass |
| | oz/A | % inj —— lb/A dry weight —— | | | | % inj |
| $AMCP + chlorsulfuron^{b,c}$ | 0.6 + 0.2 | 0.5 | 2510 | 3 | 115 | 0 |
| $AMCP + chlorsulfuron^{b}$ | 1 + 0.4 | 0 | 2180 | 1 | 60 | 0 |
| $AMCP + 2,4-D^{b,d}$ | 0.7 + 5.1 | 1 | 1965 | 8 | 110 | 1 |
| $AMCP + 2,4-D^{b}$ | 1 + 7.6 | 0.5 | 2371 | 3 | 65 | 0 |
| Picloram + imazapic + 2,4-D + MSO | 4 + 1 + 16 + 1 qt | 60 | 1690 | 2 | 70 | 0 |
| Untreated | | 0 | 2085 | 130 | 145 | 0 |
| LSD (0.05) | | 20 | 671 | 32 | NS | NS |

^aTreatments were applied on June 7, 2013 to green needlegrass seeded on May 26, 2011.

^bSurfactant - Induce included at 0.25% - Helena Chemical Co., 225 Schilling Blvd, Collierville, TN 38017.

Formulations - Perspective and ^dRRW97 - E.I. duPont de Nemours and Company, 1007 Market Street,

Wilmington, DE 19898. Surfactant Induce by Helena Chemical Co., 225 Schilling Blvd, Collierville, TN 38017.

| | | Evaluation date/specoes | | | | |
|-------------------------------------|------------------|---------------------------|--------|---------------------------|------------------|------------------|
| | | 2 July 13 | | 22 July 13 | | <u>8 July 14</u> |
| Treatment ^a | Rate | Big bl | uestem | Weedy broad- leaves | Weedy grasses | Big bluestem |
| | oz/A | % inj — lb/A dry weight — | | | | % inj |
| AMCP + chlorsulfuron ^{b,c} | 0.6 + 0.2 | 4 | 3980 | 0 | 65 | 1 |
| AMCP + chlorsulfuron ^b | 1 + 0.4 | 8 | 3930 | 0 | 0 | 1 |
| $AMCP + 2,4-D^{b,d}$ | 0.7 + 5.1 | 2 | 4620 | 0 | 0 | 0 |
| AMCP + 2,4-D ^b | 1 + 7.6 | 2 | 3440 | 0 | 15 | 1 |
| Picloram + imazapic + 2,4-D + MSO | 4 + 1 +16 + 1 qt | 7 | 3575 | 0 | 0 | 1 |
| Untreated | | 2 | 3465 | 6 | 0 | 0 |
| LSD (0.05) | | 0.5 | NS | NS | NS | NS |

Table 3. Effect of aminocyclopyrachlor applied with chlorsulfuron or 2,4-D on established big bluestem at Fargo, North Dakota.

^aTreatments were applied on June 7, 2013 to big bluestem seeded on May 26, 2011.

^bSurfactant - Induce included at 0.25% - Helena Chemical Co., 225 Schilling Blvd, Collierville, TN 38017.

^cFormulations - Perspective and ^dRRW97 - E.I. duPont de Nemours and Company, 1007 Market Street, Wilmington, DE 19898. Surfactant Induce by Helena Chemical Co., 225 Schilling Blvd, Collierville, TN 38017.

<u>Aminopyralid applied alone or in combination with clopyralid or chlorsulfuron in the spring for Canada thistle</u> <u>control.</u> Rodney G. Lym. (Department of Plant Sciences, North Dakota State University, Fargo, ND 58108-6050). Aminopyralid is generally applied at 1.25 to 1.75 oz/A for Canada thistle control in North Dakota. Clopyralid was commonly used to control Canada thistle prior to the release of aminopyralid. Often combinations of herbicides have provided better long-term control of invasive species than a single herbicide used alone, even at maximum use rates. The purpose of this research was to evaluate aminopyralid applied alone or with clopyralid or chlorsulfuron for long-term Canada thistle control.

The experiment was established at two locations in North Dakota. The first site was located on a wildlife production area near Valley City. Treatments were applied June 12, 2012 when Canada thistle was 12 to 24 inches tall and beginning to bolt. The second site was established on an abandoned crop field that had become heavily infested with the weed on the North Dakota State University Agricultural Experiment Station in Fargo. The treatments were applied June 22, 2012 when Canada thistle was in the bolted to early bud growth stage and 8 to 24 inches tall. Herbicides were applied using a hand-held boom sprayer delivering 17 gpa at 35 psi. Experimental plots were 10 by 30 feet and replicated four times in a randomized complete block design. Canada thistle control was evaluated visually using percent stand reduction compared to the untreated control. Results were similar so data were combined over locations.

All treatments provided excellent long-term Canada thistle control except chlorsulfuron applied alone (Table). Also, Canada thistle control was similar whether the location was nearly bareground (Fargo) or had a dense grass cover (Valley City). Aminopyralid applied alone at 1.25, 1.75 and 2.5 oz/A provided an average of 94% Canada thistle control 25 MAT (months after treatment). Control declined to an average of 78% by September 2014 but tended to increase as the application rate increased. Aminocyclopyrachlor plus chlorsulfuron at 1.9 + 0.75 oz/A provided 90% Canada thistle control 27 MAT (September 2014). Canada thistle control was similar whether aminopyralid was applied alone or with clopyralid or chlorsulfuron. Aminopyralid at 1.25 oz/A would be the most cost-effective treatment in this study and is currently widely used to control Canada thistle in pasture, rangeland, and wild lands in the region.

| | | | E | late | | |
|---|------------------|------|------|------------|------|------|
| | _ | 2012 | 2013 | | 20 | 14 |
| Treatment* | Rate | Sept | July | Sept | July | Sept |
| | oz/A | | | -% control | I | |
| Aminopyralid | 1.25 | 84 | 97 | 97 | 93 | 68 |
| Aminopyralid | 1.75 | 89 | 99 | 98 | 92 | 81 |
| Aminopyralid | 2.5 | 92 | 99 | 99 | 98 | 86 |
| Aminopyralid + clopyralid | 0.75 + 3.4 | 86 | 98 | 96 | 91 | 75 |
| Aminopyralid + clopyralid | 1 + 4.6 | 88 | 99 | 99 | 90 | 89 |
| Aminopyralid + clopyralid | 1.25 + 5.75 | 91 | 99 | 98 | 95 | 86 |
| Aminopyralid + chlorsulfuron | 1.25 + 0.5 | 89 | 98 | 98 | 94 | 84 |
| Aminopyralid + chlorsulfuron | 1.75 + 0.75 | 93 | 98 | 98 | 95 | 88 |
| Clopyralid | 5.75 | 87 | 97 | 95 | 84 | 69 |
| Chlorsulfuron | 0.75 | 78 | 33 | 24 | 31 | 22 |
| Aminocyclpyrachlor + chlorsulfuron ^b | 1.9 + 0.75 | 85 | 99 | 99 | 96 | 90 |
| AMCP + chlorsulfuron + aminopyralid | 0.8 + 0.3 + 1.75 | 93 | 99 | 99 | 97 | 84 |
| | | | | | | |
| LSD (0.05) | | 11 | 6 | 24 | 14 | 18 |

Table. Aminopyralid applied alone or with clopyralid or chlorsulfuron at two locations for Canada thistle control in June 2012 at two locations in North Dakota.

^aSurfactant at 0.25% was applied with all treatments - Activator 90 by United Agri Products 7251 W. 4th St. Greeley, CO 80634.

^bCommercial formulation aminocyclopyrachlor (AMCP) plus chlorsulfuron - Perspective by E.I. duPont de Nemours and Company, 1007 Market Street, Wilmington, DE 19898.

<u>Herbicide mixtures applied in the spring or fall for absinth wormwood control.</u> Rodney G. Lym. (Department of Plant Sciences, North Dakota State University, Fargo, ND 58108-6050). Aminopyralid and clopyralid are commonly used to control absinth wormwood in a variety of environments. Aminocyclopyrachlor (AMCP) has also been used to control absinth wormwood in non-grazed or hayed areas. Often combinations of herbicides have provided better long-term control of invasive species than a single herbicide used alone. The purpose of this research was to evaluate aminopyralid or AMCP applied at reduced rates with other herbicides for long-term absinth wormwood control.

The aminopyralid study was established on an active gravel quarry near Valley City, ND that was heavily infested with absinth wormwood. The treatments were applied on May 26 or September 15, 2011. Absinth wormwood was in the vegetative growth stage and 11 to 18 inches tall when treatments were applied in May. Because absinth wormwood grows 4 to 6 feet tall, the plot area was mowed in late-July 2011. The plants had regrown and were 6 to 8 inches tall when the fall treatments were applied.

The AMCP study was established within a fenced area of a horse pasture near Spiritwood, ND. Herbicides were applied on June 3, 2013 when absinth wormwood was 4 to 16 inches tall in the rosette growth stage. Fall treatments were applied on September 13, 2013 to plants that had 12 to 18 inches of regrowth after being mowed in August.

Herbicides were applied using a hand-held boom sprayer delivering 17 gpa at 35 psi. Experimental plots were 10 by 30 feet at Valley City and 10 by 25 feet at Spiritwood. Treatments were replicated four times in a randomized complete block design. Absinth wormwood control was evaluated visually using percent stand reduction compared to the untreated control.

All treatments that contained aminopyralid or clopyralid provided 90% or better absinth wormwood control 36 months after treatment (MAT) whether applied in June or September (Table 1). The most cost-effective treatment was clopyralid plus aminopyralid at 2.4 + 0.5 oz/A which provided 95% absinth wormwood control 36 MAT treatment. The least effective treatment was dicamba applied at 16 oz/A in the spring which provided 56% absinth wormwood control by the end of the study.

All treatments that contained AMCP or aminopyralid applied alone provided 90% or more absinth wormwood control the season after treatment in the pasture location (Table 2). Control was similar whether AMCP at 1.1 or 1.8 oz/A was applied with chlorsulfuron, metsulfuron, or 2,4-D.

In summary, absinth wormwood was easily controlled with aminopyralid or clopyralid applied alone or in combination and with any treatment that contained AMCP whether applied in the spring or fall. The choice of treatments should be based on both cost and other target weeds in the same area where absinth wormwood has established.

| The second system in the second second second system of the provide second second second second second second s | | ,,,,,,,,,,,,,,,,,,,,,,,,,,,,,,,,,,,,,, | | Ev | aluation d | ate | | _ |
|---|------------|--|--------|--------|------------|------------|--------|--------|
| | | 2 | 011 | 20 | 12 | 20 | _2014_ | |
| Treatment ^a | Rate | 13 July | 5 Sept | 17 May | 22 Aug | 3 June | 14 Aug | 20 May |
| | — oz/A —— | | | | — % cont | rol | | |
| Applied 26 May 2011 | | | | | | | | |
| Clopyralid + aminopyralid | 2.4 +0.5 | 92 | 96 | 97 | 96 | 99 | 95 | 95 |
| Clopyralid + aminopyralid | 3.4 + 0.75 | 97 | 99 | 99 | 99 | 100 | 99 | 97 |
| Clopyralid + aminopyralid | 4.6 + 1 | 99 | 99 | 99 | 97 | 100 | 99 | 98 |
| Clopyralid + aminopyralid | 5.8 + 1.3 | 98 | 99 | 100 | 99 | 99 | 97 | 95 |
| Clopyralid + aminopyralid | 6.95 + 1.5 | 100 | 100 | 100 | 99 | 100 | 99 | 99 |
| Aminopyralid | 1.25 | 89 | 95 | 94 | 93 | 9 1 | 90 | 90 |
| Aminopyralid | 1.75 | 95 | 99 | 96 | 96 | 99 | 96 | 94 |
| Clopyralid | 6 | 95 | 99 | 97 | 99 | 99 | 97 | 96 |
| Dicamba | 16 | 93 | 80 | 65 | 75 | 73 | 71 | 56 |
| Applied 15 Sept 2011 | | | | | | | | |
| Clopyralid + aminopyralid | 3.4 + 0.75 | | | 99 | 100 | 100 | 99 | 98 |
| Clopyralid + aminopyralid | 4.6 + 1 | | | 99 | 99 | 100 | 98 | 97 |
| Clopyralid + aminopyralid | 5.8 + 1.3 | | | 99 | 100 | 100 | 96 | 97 |
| Aminopyralid | 1.25 | | | 99 | 99 | 100 | 96 | 96 |
| Dicamba | 16 | | | 91 | 96 | 79 | 84 | 86 |
| LSD (0.05) | | 7 | 5 | 5 | 9 | 14 | 11 | 14 |

Table 1. Efficacy of aminopyralid and clopyralid for absinth wormwood control applied in the spring or fall near Valley City, ND.

^aSurfactant at 0.25% applied with all treatments -Activator 90 from United Agri Products 7251 W. 4th St. Greeley, CO 80634.

| | | <u></u> | Evaluation da | te |
|-----------------------------------|------------|---------|---------------|---------|
| | | 2013 | 2 | 014 |
| Treatment ^a | Rate | 1 Aug | 21 May | 11 Sept |
| | oz/A | | % control | |
| Applied 3 June 2013 | | | | |
| AMCP + metsulfuron ^b | 1.1 + 0.2 | 94 | 94 | 95 |
| AMCP + metsulfuron | 1.8 + 0.3 | 98 | 98 | 95 |
| AMCP + chlorsulfuron ^c | 1 + 0.4 | 94 | 96 | 96 |
| AMCP + chlorsulfuron | 1.8 + 0.7 | 98 | 98 | 90 |
| $AMCP + 2, 4-D^d$ | 1 + 7.6 | 95 | 97 | 96 |
| AMCP + 2,4-D | 1.7 + 12.7 | 98 | 99 | 98 |
| Aminopyralid ^e | 1.75 | 99 | 99 | 99 |
| Applied 13 Sept 2013 | | | | |
| AMCP + metsulfuron ^b | 1.1 + 0.2 | | 93 | 94 |
| AMCP + metsulfuron | 1.8 + 0.3 | | 97 | 95 |
| AMCP + chlorsulfuron ^c | 1 + 0.4 | | 93 | 90 |
| AMCP + chlorsulfuron | 1.8 + 0.7 | | 98 | 95 |
| $AMCP + 2,4-D^{d}$ | 1 + 7.6 | | 95 | 95 |
| AMCP + 2,4-D | 1.7 + 12.7 | | 98 | 95 |
| Aminopyralid ^e | 1.75 | | 99 | 98 |
| LSD (0.05) | | NS | 5 | NS |

Table 2. Efficacy of aminocyclopyrachlor applied with various other herbicides on absinth wormwood applied in spring or fall at Spiritwood, ND.

^aSurfactant at 0.25% applied with all treatments - Induce by Helena Chemical Co., 225 Schilling Blvd, Collierville, TN 38017.

^bFormulations -Rejuvra, ^cPersective, ^dRRW97 by E.I. duPont de Nemours and Company, 1007 Market Street, Wilmington, DE 19898.

^eCommercial formulation - Milestone by Dow AgroSciences LLC, 9330 Zionsville Road, Indianapolis, IN 46268-1189.

<u>Aminocyclopyrachlor application proximity affects common cottonwood injury.</u> Rodney G. Lym (Department of Plant Sciences, North Dakota State University, Fargo, ND 58108-6050). Aminocyclopyrachlor (AMCP) was sold in the turfgrass market starting in the fall of 2010 for broadleaf weed control. Previous research in the region found trees growing nearby but not within an AMCP treated area were not injured by the herbicide. However, DuPont voluntarily withdrew the product from the turf market in August 2011 because of widely reported tree damage following AMCP application. The purpose of this research was to estimate the distance from young cottonwood trees (*Populus deltoides* W. Bartram ex Marshal) AMCP could be applied to avoid injury.

The experiment was established May 2, 2012 in a row of volunteer cottonwood trees about 4 years old at the Maple River Dam in Cass County, ND. AMCP plus chlorsulfuron at 2.4 + 0.95 oz/A, respectively, or picloram at 16 oz/A were applied around a single tree or group of trees at the base, dripline, or 2X the dripline in a 15 foot wide band. Treatments were applied using a hand-held boom sprayer delivering 17 gpa at 35 psi. Care was take to avoid direct application of the herbicides to the tree bark when the base treatments were applied. Each tree (plot) was separated by at least 50 feet and there were two replications in a randomized complete block design. Tree injury was evaluated visually compared to the untreated control with 0 equal to no injury and 100% complete defoliation.

Leaf cupping on cottonwood trees was first noted 42 days after treatment (DAT) when AMCP plus chlorsulfuron was applied at either the base or dripline and averaged 48% (Table 1). Injury increased throughout the growing season and averaged 95 and 67% by 113 DAT for the base and dripline applied treatments, respectively. In comparison, injury only averaged 6% 113 DAT when AMCP + chlorsulfuron was applied at 2X the dripline. Injury symptoms (15%) appeared within 15 DAT when picloram was applied to the base of cottonwood trees and increased to 100% by 70 DAT. Picloram caused 18 and 50% tree injury 113 DAT when applied at the dripline and 2X the dripline, respectively. In general, normal rainfall occurred during the growing season with a total of 4.05 inches received by 113 DAT.

AMCP plus chlorsulfuron applied at the base and dripline resulted in severe cottonwood tree injury the season after treatment and averaged 100% 386 DAT (Table 2). Some leaf regrowth occurred during the second season, but the leaves were disfigured and brittle. AMCP plus chlorsulfuron applied at 2X the dripline resulted in only slight leaf cupping and averaged 18% injury 476 DAT. Cottonwood tree injury was higher with picloram than AMCP plus chlorsulfuron and averaged 100, 43, and 70% injury when applied at the base, dripline, and 2X the dripline, respectively, 476 DAT. A total of 22.84 inches of precipitation (including snow melt) was received during the study.

In summary, cottonwood tree injury from AMCP plus chlorsulfuron was generally less than injury from picloram. However, some injury from the AMCP treatments was observed even when applied at 2X the dripline. Treatments that contain AMCP should be applied greater than 2X the dripline from susceptible tree species.

| | | | | | 2012 | evaluati | on date/DA | AT ^a | |
|--|--|------------|--------|---------------|---------|------------|------------|-----------------|--------|
| | | | 15 May | <u>30 May</u> | 13 June | 28 June | 11 July | <u>26 July</u> | 23 Aug |
| Treatment ^b | Application | Rate | 13 | 28 | 42 | 57 | 70 | 85 | 113 |
| | | | | | 9 | % injury - | | | |
| AMCP ^a + chlorsulfuron ^c | Base | 2.4 + 0.95 | 0 | 0 | 50 | 70 | 90 | 95 | 95 |
| AMCP + chlorsulfuron | Dripline | 2.4 + 0.95 | 0 | 0 | 45 | 52 | 62 | 68 | 67 |
| AMCP + chlorsulfuron | 2X dripline | 2.4 + 0.95 | 0 | 0 | 0 | 0 | 0 | 8 | 6 |
| Picloram + NIS | Base | 16 | 15 | 60 | 68 | 70 | 100 | 100 | 100 |
| Picloram + NIS | Dripline | 16 | 0 | 3 | 15 | 15 | 12 | 13 | 18 |
| Picloram + NIS | 2X dripline | 16 | 0 | 15 | 43 | 49 | 48 | 51 | 50 |
| Untreated | | | | | | | | | |
| | | | | | | | | | |
| Accumulated precipitation | Accumulated precipitation since establishment (inches) | | | | | 1.8 | 2.1 | 3.67 | 4.05 |

Table 1. Cottonwood tree sensitivity to aminocyclopyrachlor and picloram the year of treatment at the Maple River Dam, near Embden, ND.

^aAbbreviations: DAT = days after treatment; AMCP = aminocyclopyrachlor.

^bSurfactant at 0.25% added to all treatments - Induce by Helena Chemical Co., 225 Schilling Blvd, Collierville, TN 38017. ^cCommercial formulation - Perspective by E.I. duPont de Nemours and Company, 1007 Market Street, Wilmington, DE 19898.

Table 2. Cottonwood tree sensitivity to aminocyclopyrachlor and picloram 1 and 2 years after treatment at the Maple River Dam, near Embden, ND.

| | | | 201 | 3 evaluation | date/DAT ^a | _ |
|--|------------------|------------|---------------|----------------|-----------------------|-------|
| | | | <u>23 May</u> | <u>11 June</u> | <u>13 July</u> | 7 Aug |
| Treatment ^b | Application | Rate | 386 | 405 | 451 | 476 |
| | | oz/A | | % in | jury —— | |
| AMCP ^a + chlorsulfuron ^c | Base | 2.4 + 0.95 | 100 | 99 | 88 | 70 |
| AMCP + chlorsulfuron | Dripline | 2.4 + 0.95 | 100 | 98 | 60 | 64 |
| AMCP + chlorsulfuron | 2X dripline | 2.4 + 0.95 | 25 | 55 | 20 | 18 |
| Picloram | Base | 16 | 100 | 100 | 100 | 100 |
| Picloram | Dripline | 16 | 50 | 65 | 35 | 43 |
| Picloram | 2X dripline | 16 | 85 | 35 | 70 | 70 |
| Untreated | 1 | | | | | |
| Accumulated precipitation sin | ce establishment | 14,95 | 16.61 | 21.72 | 22.84 | |

^aAbbreviations: DAT = days after treatment; AMCP = aminocyclopyrachlor.

^bSurfactant at 0.25% added to all treatments - Induce by Helena Chemical Co., 225 Schilling Blvd, Collierville, TN 38017. ^cCommercial formulation - Perspective by E.I. duPont de Nemours and Company, 1007 Market Street, Wilmington, DE 19898.

Topramezone for goosegrass control in bermudagrass turf. Kai Umeda. (University of Arizona Cooperative Extension, Maricopa County, Phoenix, AZ 85040) A small plot experiment was conducted at the Desert Canyon Golf Course in Fountain Hills, AZ in a rough area with common bermudagrass regularly mowed at about 1 inch height. *Eleusine indica* (goosegrass) ranged from 3 to 4 tiller stage to early boot stage of growth. Treatment plots measured 5 ft by 10 ft and were replicated three times in a randomized complete block design. Herbicide treatments were applied using a backpack CO_2 sprayer equipped with a hand-held boom with three flat fan 8003 nozzles spaced 20 inches apart. Sprays were applied in 50 gpa water at 30 psi and a methylated seed oil adjuvant, Hasten was added to all treatments at 0.5% v/v. The experiment was initiated on 11 July 2014 when the air temperature was 94°F, clear sky, humid, with a slight breeze at less than 3 mph and soil temperature at 80°F. A sequential application of topramezone alone at 0.0055, 0.011, and 0.022 lb a.i./A was applied on 07 August when the air temperature was 90°F, clear and calm with soil temperature at 80°F.

Near the end of the summer season at 47 days after the first application (DAA-1) and 20 DAA-2, treatments of topramezone alone 0.0055, 0.011, and 0.022 lb a.i./A gave near complete control of goosegrass at 98 and 99% control (Table 1). Bermudagrass injury was observed at 22% at 11 DAA-1 for the lowest rate of topramezone and recovery occurred within 3 weeks (Table 2). Sequential applications and single treatments of combinations with metribuzin or triclopyr caused unacceptable turfgrass injury. Foramsulfuron treatments gave less than acceptable control at 47 DAA-1. The pre-mix combination achieved acceptable control of 85% at about a month after a single application.

| | Rate | | | ELEIN | control ¹ | | |
|------------------------|----------|--------|--------|--------|----------------------|--------|--------|
| Treatment ² | lb a.i/A | 18 Jul | 31 Jul | 07 Aug | 14 Aug | 20 Aug | 27 Aug |
| | | | | % | | | |
| Untreated check | | 0 d | 0 c | 0 b | 0 d | 0 d | 0 d |
| Topramezone | 0.0055 | 73 b | 78 b | 82 a | 93 a | 93 ab | 98 a |
| Topramezone | 0.011 | 75 b | 85 ab | 85 a | 98 a | 99 a | 99 a |
| Topramezone | 0.016 | 82 ab | 87 ab | 88 a | 98 a | 99 a | 98 a |
| Topramezone + | 0.022 + | 87 a | 99 a | 98 a | 92 ab | 92 ab | 92 ab |
| Metribuzin | 0.5 | | | | | | |
| Topramezone + | 0.022 + | 78 ab | 92 ab | 92 a | 78 bc | 77 bc | 82 bc |
| Triclopyr | 0.188 | | | | | | |
| Foramsulfuron | 0.039 | 50 c | 83 ab | 80 a | 72 c | 75 bc | 77 c |
| Foramsulfuron + | 0.04 + | 77 ab | 83 ab | 83 a | 85 abc | 82 bc | 75 c |
| Halosulfuron + | 0.06 + | | | | | | |
| Thiencarbazone | 0.02 | | | | | | |

Table 1. Herbicides for goosegrass control in bermudagrass, Fountain Hills, AZ

¹Means followed by the same letter in a column are not significantly different using Tukey's HSD at 0.05.

²All treatments initially applied on 11 July 2014. Sequential topramezone only treatments applied on 07 August.

| | Rate | | | Bermudag | rass injury ¹ | | |
|------------------------|----------|--------|--------|----------|--------------------------|--------|--------|
| Treatment ² | lb a.i/A | 18 Jul | 31 Jul | 07 Aug | 14 Aug | 20 Aug | 27 Aug |
| | | | | % |) | | |
| Untreated check | | 0 b | 0 c | 0 c | 0 b | 0 e | 0 c |
| Topramezone | 0.0055 | 22 b | 7 c | 8 bc | 67 a | 32 cde | 23 bc |
| Topramezone | 0.011 | 57 a | 37 b | 33 b | 80 a | 72 ab | 57 ab |
| Topramezone | 0.016 | 73 a | 40 b | 32 b | 80 a | 77 a | 58 ab |
| Topramezone + | 0.022 + | 73 a | 72 a | 80 a | 70 a | 52 abc | 67 a |
| Metribuzin | 0.5 | | | | | | |
| Topramezone + | 0.022 + | 62 a | 68 a | 68 a | 70 a | 40 bcd | 57 ab |
| Triclopyr | 0.188 | | | | | | |
| Foramsulfuron | 0.039 | 10 b | 12 c | 13 bc | 8 b | 0 e | 5 c |
| Foramsulfuron + | 0.04 + | 10 b | 12 c | 17 bc | 13 b | 7 de | 10 c |
| Halosulfuron + | 0.06 + | | | | | | |
| Thiencarbazone | 0.02 | | | | | | |

Table 2. Safety of herbicides for goosegrass control in bermudagrass, Fountain Hills, AZ

¹Means followed by the same letter in a column are not significantly different using Tukey's HSD at 0.05.

²All treatments initially applied on 11 July 2014. Sequential topramezone only treatments applied on 07 August.

Farm-scale tests of the effect of Spring-applied clopyralid on peppermint oil yield.

Robert H. Callihan (P.O. Box 487, Potlatch, Idaho 83855) and Stuart A. Turner (Turner & Co, Inc, 5903 Kilawea Drive, West Richland, WA).

Summary:

May application of 0.19 lb/A clopyralid to a farmer's mature peppermint in central Washington resulted in a 42.92% reduction in yield of mint oil in 2011, and 34.91% reduction in several of this farmer's mint fields in 2012. In 2013, commercial-scale comparisons of the same treatment, replicated in three fields on this farm, showed that clopyralid caused a 30% reduction in harvested biomass and 31.3% reduction in peppermint oil. Clopyralid-induced suppression of oil production in peppermint in these commercial comparisons over three years was relatively large, and consistent with earlier-published small-plot research in the northwestern U.S. Whereas the probability of crop injury from Spring application of clopyralid may be low or location-dependent, our results show that the potential loss in both shoot biomass and mint oil can be substantial.

Introduction:

Published research on the effect of Spring application of clopyralid on peppermint oil production is sparse, particularly for Washington state, the major U. S. peppermint oil producer. In small-plot peppermint research in Oregon (Whitesides et. al. 1977¹, 1976², 1979³ and Brewster, et. al. 1985⁴), Spring treatment with clopyralid at 0.19 lb/A reduced oil yield at some sites by nearly one-third. In University of Idaho research with mechanically-weeded small plots (Lee and Waters, 1986⁵), where neither degree of weed control nor mint crop injury caused any consistent effect on mint oil yield, mint oil yields from plots treated with clopyralid at 0.19 lb/A in the Spring was 43.5% lower than oil yields from the highest-yielding treatment.

In May of 2011, A pivot-irrigated field near Royal City,145 acres in size (field 75), was treated by the farmer with 0.19 lb/A of clopyralid, a current EPA-registered use⁷, in 20 gallons water per acre with a 0.25% v/v nonionic surfactant⁶ for control of meadow salsify (*Tragopogon pratensis L*). At August harvest, 1,140 acres of peppermint grown in 10 of the plaintiff's fields, all pivot-irrigated, that were not treated with clopyralid yielded an average 136.43 pounds of oil, whereas the field treated with clopyralid yielded 77.87 pounds of oil per acre (Figure 1), i.e. the oil yield from the clopyralid-treated field was 42.92% lower.

Between May 1 and June 3, 2012, this farmer applied the same treatment to 1,853 acres; a single 86.9-acre field on the farm was not so treated. All were pivot-irrigated. From August harvest, the average yield of oil from all treated fields was 83.14 pounds per acre, whereas the single untreated field yielded 127.73 pounds of oil per acre (Figure 2), i.e. the oil yield from the clopyralid-treated field was 34.91% lower than that from the untreated field. The average apparent reduction in oil production due to clopyralid for the two years was 38.91%, prompting an investigation of the likelihood of a consistent effect.

Procedure:

Three peppermint fields (field No. 66, 29 and 42) on silt loam soils, representing average production for this grower, were selected for paired testing in a commercial-scale field experiment. All were irrigated by center pivot and farmed alike. Within each of the three fields, a fifteen acre plot was selected for treatment, and an adjacent, larger area for the untreated plot. Treatment was with 0.1875 lb/A clopyralid (236 ml of formulated commercial product⁷) in the Spring with the same surfactant and spray volume, as was done in 2011 and 2012. Field 42 was treated April 28, field 29 on May 10, and field 66 on May 28. All plots were measured, and in August the mint was commercially swathed, chopped, weighed, and distilled, and the oil from each plot was weighed.

Effects of clopyralid on the peppermint crop were evaluated by three separate criteria: (1) injury symptoms, (2) shoot biomass, that is, weight of harvested plant material ("hay") from which oil is extracted and recovered by distillation), and (3) yield of peppermint oil.

Results:

<u>Symptoms:</u> Treated peppermint plants showed injury symptoms consistent with clopyralid in all treated plots in all fields. The primary symptoms observed were stunting, loss of apical dominance, and distorted and undersized leaves.

<u>Plant biomass:</u> At harvest, the average harvested biomass (fresh mint weight) from treated plots was 7,100.7 lb/acre, compared to 9,948.97 lb/acre from untreated areas from the same fields; a difference of 2,848.27

lb/acre, or 28.63%, demonstrating a pronounced growth suppression by clopyralid. A paired-t analysis shows the probability of this growth suppression is greater than 99.99%.

<u>Oil yield</u>: The oil production from treated plots averaged 85.61 lb per acre; untreated portions of the same fields averaged 124.63 # per acre, a 31.31% yield suppression from clopyralid treatment (Table). A "one-tailed" paired-t statistical test shows the probability that the reduction in both biomass and oil yield was due to clopyralid is greater than 99.99%.

| Table. | Influence | of Spring | Application of | of Clopyra | lid on Pep | permint | Biomass and | d Oil Yield | , 2013. | | | |
|--------------|------------------|-----------|----------------|-------------|------------|---------|----------------|-------------|-----------|------|----|----|
| | | | Harv | ested shoo | ot biomass | | Peppermint oil | | | | | |
| Field No. | Clopyra -lid, | Acres | Yield | | Reductio | on | Yield | | Reduction | | | |
| | lb/A | | Total lb | lb/A lb/A % | | % | Total | lb/A | lb/A | % | | |
| 66 | 0 | 51.32 | 518,830 | 10,110 | | | 6,503 | 126.71 | | | | |
| 66 | 19 | 15.00 | 127,700 | 8,513 | 1,597 | 16 | 1,272 | 84.80 | 41.91 | 33 | | |
| 29 | 0 | 47.62 | 398,630 | 8,371 | | | 5,810 | 122.01 | | | | |
| 29 | 19 | 15.52 | 105,000 | 6,765 | 1,606 | 19 | 1,385 | 89.24 | 32.77 | 27 | | |
| 42 | 0 | 68.46 | 778,120 | 11,512 | | | 8,570 | 125.18 | | | | |
| 42 | 19 | 15.47 | 93,180 | 6,023 | 5491 | 48 | 1,281 | 82.80 | 42.38 | 34 | | |
| Total | 0 | 167.40 | 1,695,580 | 10,129 | | | 20,833 | 124.45 | | | | |
| | 19 | 45.99 | 325,880 | 7,085 | 3,044 30 | | | | 3,928 | 85.4 | 31 | 32 |

Combined oil yield data from 2011, 2012, and 2013.

The reduction in oil yield associated with clopyralid in the 2013 experiment was15% lower than the average reduction for the years 2011 and 2013 (Figure, below). However, the 31.26% oil yield reduction caused by clopyralid in 2013 is, for practical considerations, comparable to the 38.41% reduction in 2011 and the 34.89% reduction in 2012.

The average reduction in 2011 and 2012 was 32.83%, which is within 1.57% of the results of the 2013 experiment. Across the five comparisons, the average oil yield from clopyralid-treated mint was 83.76 lbA, compared to the 127.81 lb/A average from non-treated mint, representing a 35% reduction in clopyralid-treated mint. Whereas published data from Oregon do not show consistent oil or biomass reduction due to Spring clopyralid treatment, the Washington data in the Figure show relatively large and consistent reductions in both. Paired-t statistical analysis of the data from three successive years indicate a probability greater than 99.99% that Spring treatment with 0.19 lb/A clopyralid was responsible for the suppression of peppermint oil production in this location.

Conclusions

Analysis of these practical, farm-scale experiences demonstrate that expression of hormonal effects, suppression of plant biomass and inhibition of peppermint oil production were related and due to Spring application of 0.19 lb/A of clopyralid. The question as to why this occurred under Central Washington center pivot irrigation

conditions remains unanswered. In-depth examination of the specific factors responsible for complex physiological, morphological and functional changes resulting in reduced oil production appear to be a logical area of future study.

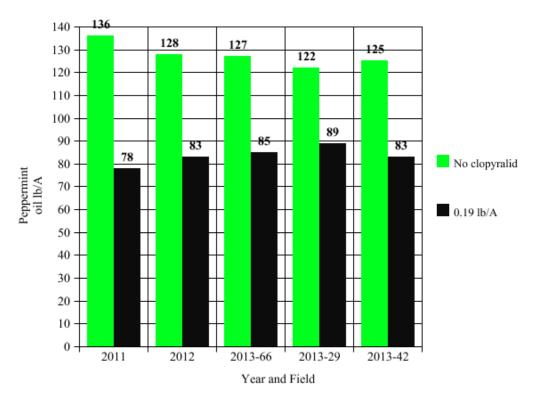


FIGURE: EFFECT OF CLOPYRALID ON OIL YIELD IN 3 YEARS

Acknowledgement: The authors are indebted to Mr. Justin Brown and Royal Mint Co., Royal City, Washington, for contributing land, crop, equipment, and personnel for this project.

Literature Cited

¹ Whitesides, R. E. 1977. Selective control of Cirsium arvense (L.) Scop. in Mentha piperita L. with 3,6dichloropicolinic acid. M.S. thesis, Oregon State University. 111 p.

². Whitesides, R. E., A.P. Appleby and R. L. Spinney. 1976. Selective control of Canada thistle in peppermint with Dowco 290. Research Progress Reports of the Western Society of Weed Science. p. 125-126.

³ Whitesides, R. E. and A. P. Appleby. 1979. Dowco 290 herbicide for selective control of Canada thistle in peppermint. Down to Earth 35 (2):14-18.

⁴ Brewster, B. D., A. P. Appleby and R. L. Spinney. 1986. Tolerance of peppermint to clopyralid. Research Progress Reports of the Western Society of Weed Science. 1986: 172-173.

⁵ Lee, G. A. And B. M. Waters. 1998. Postemergence weed control in peppermint. WSWS Res progress reports p.41-42.

⁶ Preference adjuvant: (<u>http://www.cdms.net/LDat/ld42T000.pdf</u>).

⁷ Stinger herbicide: http://www.cdms.net/ldat/ld02P044.pdf

<u>Impact of preceding crop on alfalfa suppression of weeds</u>. Randy L. Anderson. (USDA-ARS, Brookings SD 57006). Our research program is seeking to develop a continuous no-till system for organic farmers. To guide this program, we devised a rotation comprised of crops with different life cycles to disrupt population dynamics of weeds. Alfalfa is included in this proposed rotation, as it is difficult for weeds to complete their life cycle because of mowing operations and competitiveness of alfalfa. We plan to convert alfalfa to cropland by mowing in the fall of the third year.

One aspect of our program is to identify cultural practices that lead to the most competitive alfalfa stand to strengthen our proposed rotation. This report summarizes the impact of preceding crop on establishment of alfalfa and its suppression of weeds, focusing on weeds in the forage year preceding fall mowing.

Methodology:

The study involved a 4-year interval. In the first year, corn, soybean, and spring wheat were planted using conventional practices. Alfalfa was planted in August following spring wheat harvest, whereas alfalfa was planted in stubble of corn and soybean in April of the 2nd year. Oat was included as a companion crop for alfalfa only with spring planting. Seeding rate for alfalfa was 12 lbs/ac and for oat, 32 lbs/ac. Forage yield and weed measurements were collected in alfalfa during year 4 (the third forage year).

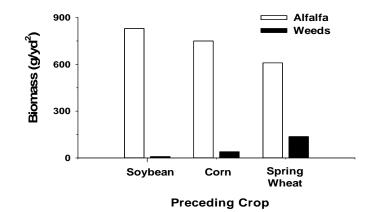
Fresh weight of alfalfa and the weed community was determined in a randomly-placed 2.2-yd² quadrat in each plot. The plots were sampled three times, with sampling occurring just before plots were harvested for forage (1/10 bloom stage). In early June after the first forage harvest, stand density of alfalfa was estimated by counting the number of inches in 1 m of row that was occupied by an alfalfa plant, with a maximum value of 40. Assessment were made at 8 randomly selected sites. This technique provided a non-destructive estimate of the uniformity and inherent competitiveness of the alfalfa stand.

Experimental design was a randomized complete block, with 6 replications. The study was conducted twice; data are averaged across three sampling dates and two studies. Average annual rainfall for the study location is 23 inches per year.

Results:

Weed biomass in alfalfa was highest when following spring wheat, and lowest following soybean (see Figure). Furthermore, alfalfa yield was highest following soybean, being 15% higher than following spring wheat. Weed biomass in alfalfa following spring wheat was 23% of the plant community, but less than 1% when alfalfa followed soybean. This increase in weed biomass likely was related to less dense stands of alfalfa following spring wheat. Based on our occupancy measurements, alfalfa occupied only 24 inches out of a maximum of 40 when following

Figure. Fresh weight of alfalfa and the weed community, averaged across three sampling dates and two studies.



spring wheat, but more than 38 when following soybean (see Table below). Alfalfa occupancy following corn was intermediate between soybean and spring wheat. The gaps in alfalfa stand enabled weeds such as downy brome, common lambsquarters, yellow foxtail, and green foxtail to establish and produce considerable biomass.

Alfalfa seedling establishment was reduced following spring wheat because of volunteer wheat plants and fall weed growth. Alfalfa germinated, but seedlings died due to competition. The dense canopy developed with alfalfa followed soybean was more competitive with weeds. Alfalfa establishment was disrupted somewhat following corn due to corn residues on the soil surface interfering with seed placement during alfalfa planting.

| | | Downy brome | | | | | | |
|----------------|-----------|---------------|------------------------|--|--|--|--|--|
| Preceding crop | Occupancy | Area infested | Density of infestation | | | | | |
| | no. | % | plants/yd ² | | | | | |
| Soybean | 38.6 | 0 | 0 | | | | | |
| Corn | 32.2 | 3 | 28 | | | | | |
| Spring Wheat | 23.6 | 21 | 155 | | | | | |

Table. Uniformity of alfalfa stand (occupancy) and downy brome infestation in the third forage year of the study, averaged across two studies.

Downy brome infested the study area, but was observed only in alfalfa following spring wheat or corn. In the third forage year, downy brome infested 21% of the plot area in the spring wheat-alfalfa sequence (See Table); density of downy brome in the infested area was 155 plants/yd². Downy brome was not present in alfalfa following soybean, whereas infesting 3% of the land area when alfalfa followed corn.

Management Implications:

In our proposed organic rotation for continuous no-till, we included alfalfa because of its beneficial impact of reducing weed density in cropland. To achieve the most competitive canopy of alfalfa to suppress weeds, we suggest planting alfalfa after soybean.

We are encouraging organic producers to consider a 9-year rotation that includes 3 years of alfalfa, a corn-soybean sequence followed by winter wheat and oat, and then corn and soybean again. Alfalfa is grown with an oat companion crop to suppress weed growth in the first year of alfalfa. We believe this rotation design will help producers manage weeds without tillage.

Glyphosate application timing and tank mixtures with phenmedipham and desmedipham. Kelli M. Belmont, Don W. Morishita, Kyle G. Frandsen. (Kimberly Research and Extension Center, University of Idaho, Kimberly, ID 83341). A field experiment was conducted at the University of Idaho Research and Extension Center near Kimberly, Idaho to evaluate various rates of phenmedipham and desmedipham (pmp&dmp) tank mixed with glyphosate and the timing of glyphosate applications for weed control in sugar beet. The pmp&dmp tank mix combinations with glyphosate was of interest because of grower concerns over crop injury in sugar beet. Experimental design was a randomized complete block with four replications. Individual plots were four rows by 30 ft. Soil type was a Portneuf silt loam (19% sand, 60% silt, and 21% clay) with a pH of 8.3, 1.3% organic matter, and CEC of 28.4-meq/100 g soil. 'Holly Hybrid SX1502RR' sugar beet was planted April 17, 2014, in 22-inch rows at a rate of 60,589 seed/A. Common lambsquarters (CHEAL), redroot pigweed (AMARE), kochia (KCHSC), and green foxtail (SETVI) were the major weed species present. Herbicides were applied broadcast with a CO₂-pressurized bicycle-wheel sprayer calibrated to deliver 15 GPA using 11001 flat fan nozzles. Additional environmental and application information is given in Table 1. Crop injury and weed control were evaluated visually 13, 55, and 104 days after the last herbicide application (DALA) on July 2, August 13, and October 1, respectively. The two center rows of each plot were harvested mechanically on October 7.

| Table 1. Environmental condition | ns and weed species densitie | es at application | | |
|----------------------------------|------------------------------|-------------------|----------|-----------|
| Application date | 5/1/2014 | 5/22/2014 | 6/7/2014 | 6/19/2014 |
| Application timing | pre-emergence | 2 leaf | 4 leaf | 6 leaf |
| Air temperature (F) | 67 | 74 | 56 | 57 |
| Soil temperature (F) | 53 | 43 | 55 | 52 |
| Relative humidity (%) | 30 | 74 | 43 | 69 |
| Wind velocity (mph) | 2 | 1 | 3 | 5 |
| Cloud cover (%) | 5 | 15 | 5 | 15 |
| Time of day | 1140 | 0755 | 0800 | 1000 |
| Weed species/ft ² | | | | |
| foxtail, green | - | - | 5 | 1< |
| kochia | - | - | 5 | 11 |
| lambsquarters, common | - | - | 7 | 10 |
| lettuce, prickly | - | - | 1< | - |
| mallow, common | | - | 1< | - |
| nightshade, hairy | - | - | 1< | - |
| pigweed, redroot | - | - | 14 | 6 |

Table 1. Environmental conditions and weed species densities at application

Crop injury 13 DALA ranged from 1 to 5% in all treatments that included pmp&dmp. By 55 DALA, no injury was observed in these same treatments. At 104 DALA crop injury ranged from 0 to 4%, but there was no statistical difference among any of the treatments. Common lambsquarters control with the pmp&dmp + glyphosate combinations provided better season-long control with the 0.25 and 0.33 lb ai/A rates of pmp&dmp compared to the 0.41 and 0.49 lb ai/A pmp&dmp rates. Other treatments that controlled common lambsquarters throughout the season included: 1) glyphosate at 0.77 lb ae/A + AMS at 0.85 lb ai/A applied preemergence (PRE) fb glyphosate at 1.125 lb ae/A + dimethenamid-P at 0.984 lb ai/A + AMS at 0.85 lb ai/A applied at the 4-leaf stage fb glyphosate + AMS applied at the 6-leaf stage; and 2) glyphosate at 1.125 lb ae/A + dimethenamid-P at 0.984 lb ai/A + AMS at 0.85 lb ai/A applied at the 2-leaf stage fb glyphosate + AMS alone with the same rate at the 4-leaf stage. Kochia was controlled kochia 89% or better at the end of the season with no significant difference among herbicide treatments. Redroot pigweed control ranged from 80 to 99% over all of the evaluations dates with no significant difference at any of the evaluation dates. Green foxtail control 104 DALA ranged from 50 to 98%. Glyphosate at 1.125 lb ae/A + AMS at 0.85 lb ai/A applied at the 4-leaf stage fb glyphosate at 0.77 lb ae/A + AMS at 0.85 lb ai/A applied at the 6leaf stage provided only 50% control. The most effective overall weed control treatments included: 1) glyphosate at 0.77 lb ae/A + AMS at 0.85 lb ai/A applied preemergence (PRE) fb glyphosate at 1.125 lb ae/A + dimethenamid-P at 0.984 lb ai/A + AMS at 0.85 lb ai/A applied at the 4-leaf stage fb glyphosate + AMS applied at the 6-leaf stage; 2) glyphosate at 0.77 lb ae/A + AMS at 0.85 lb ai/A applied PRE fb glyphosate + AMS applied at the 2, 4, and 6-leaf stages; and 3) glyphosate at 1.125 lb ae/A + dimethenamid-P at 0.984 lb ai/A + AMS at 0.85 lb ai/A applied at the 2leaf stage fb glyphosate + AMS alone with the same rate at the 4-leaf stage. Root yield ranged from 6 to 56 ton/A with the untreated control having the lowest yield. All of the herbicide treatments had statistically equal yields. The higher vielding treatments ranged from 49 to 56 ton/A. Estimated recoverable sugar (ERS) yield ranged from 1,166 to 11,190 lb/A and basically followed the same pattern as root yield.

| | | | | | | | | | | | Weed control ² | | | | | | | | |
|------------------------|-----------------------|-------|-----|-----------|------|------|------|--------|--------|--------------|---------------------------|--------------|--------------|-------------|-------------------|--------|-------------------|-------|----------|
| | Applicat | tion | | Crop inju | У | | CHEA | L | | KCHSC | | | AMARE | | | SETVI | | Root | |
| Treatment ³ | rate | date | 7/2 | 8/13 | 10/1 | 7/2 | 8/13 | 10/1 | 7/2 | 8/13 | 10/1 | 7/2 | 8/13 | 10/1 | 7/2 | 8/13 | 10/1 | yield | ERS^4 |
| | lb ai/a | | | | | | | | | % | | | | | | | | ton/A | lb/A |
| Untreated control | | | - | - | - | - | - | - | - | | - | - | - | - | - | - | - | 5 b | 1,049 b |
| Glyphosate + | 0.77 lb ae/a | 5/22 | 1 b | 0 a | 0 a | 94 a | 97 a | 98 a | 89 bcd | 99 a | 99 a | 95 a | 98 a | 98 a | 91 b | 96 ab | 94 a | 46 a | 9,064 a |
| pmp&dmp+ | 0.2437 | | | | | | | | | | | | | | | | | | |
| AMS fb | 0.425 | | | | | | | | | | | | | | | | | | |
| Glyphosate + | 0.77 lb ae/a | 6/7 | | | | | | | | | | | | | | | | | |
| pmp&dmp+ | 0.2437 | | | | | | | | | | | | | | | | | | |
| AMS fb | 0.425 | | | | | | | | | | | | | | | | | | |
| Glyphosate + | 0.77 lb ae/a | 6/19 | | | | | | | | | | | | | | | | | |
| pmp&dmp+ | 0.2437 | | | | | | | | | | | | | | | | | | |
| AMS | 0.425 | | | | | | | | | | | | | | | | | | |
| Glyphosate + | 0.77 lb ae/a | 5/22 | 5 a | 0 a | 1 a | 96 a | 98 a | 96 abc | 82 d | 97 a | 95 a | 98 a | 93 a | 96 a | 95 ab | 92 abc | 94 a | 47 a | 9,348 a |
| pmp&dmp+ | 0.325 | | | | | | | | | | | | | | | | | | <i>,</i> |
| AMS fb | 0.425 | | | | | | | | | | | | | | | | | | |
| Glyphosate + | 0.77 lb ae/a | 6/7 | | | | | | | | | | | | | | | | | |
| pmp&dmp+ | 0.325 | | | | | | | | | | | | | | | | | | |
| AMS fb | 0.425 | | | | | | | | | | | | | | | | | | |
| Glyphosate + | 0.77 lb ae/a | 6/19 | | | | | | | | | | | | | | | | | |
| pmp&dmp+ | 0.325 | 0/1/ | | | | | | | | | | | | | | | | | |
| AMS | 0.425 | | | | | | | | | | | | | | | | | | |
| Glyphosate + | 0.423 0.77 lb ae/a | 5/22 | 3 a | 0 a | 0 a | 95 a | 87 a | 87 d | 87 cd | 95 a | 95 a | 97 a | 97 a | 96 a | 94 ab | 82 b-e | 84 ab | 47 a | 8,6090 a |
| pmp&dmp+ | 0.41 | 5122 | 5 a | 0 a | 0 a |)5 a | 07 a | 07 u | 07 cu |) <i>5</i> a |)5 a | <i>) i a</i> | <i>)</i> / a | <i>70 a</i> |) - a0 | 02 D-C | 0 4 a0 | 47 a | 0,0070 a |
| AMS fb | 0.425 | | | | | | | | | | | | | | | | | | |
| Glyphosate + | 0.425 0.77 lb ae/a | 6/7 | | | | | | | | | | | | | | | | | |
| pmp&dmp+ | 0.41 | 0/ / | | | | | | | | | | | | | | | | | |
| AMS fb | 0.425 | | | | | | | | | | | | | | | | | | |
| | | C/10 | | | | | | | | | | | | | | | | | |
| Glyphosate + | 0.77 lb ae/a | 0/19 | | | | | | | | | | | | | | | | | |
| pmp&dmp+ | 0.41 | | | | | | | | | | | | | | | | | | |
| AMS | 0.425 | 5/00 | _ | 0 | 0 | 05 | 06 | 00 1 | 07 1 | 05 | 00 | 06 | 01 | 02 | 00.1 | 00 1 | 741 | 10 | 0.750 |
| Glyphosate + | 0.77 lb ae/a | 5/22 | 5 a | 0 a | 0 a | 95 a | 86 a | 89 cd | 87 cd | 95 a | 89 a | 96 a | 91 a | 93 a | 89 b | 80 cde | 74 b | 46 a | 8,752 a |
| pmp&dmp+ | 0.487 | | | | | | | | | | | | | | | | | | |
| AMS fb | 0.425 | | | | | | | | | | | | | | | | | | |
| Glyphosate + | 0.77 lb ae/a | 6/7 | | | | | | | | | | | | | | | | | |
| pmp&dmp+ | 0.487 | | | | | | | | | | | | | | | | | | |
| AMS fb | 0.425 | | | | | | | | | | | | | | | | | | |
| Glyphosate + | 0.77 lb ae/a | 6/19 | | | | | | | | | | | | | | | | | |
| pmp&dmp+ | 0.487 | | | | | | | | | | | | | | | | | | |
| AMS | 0.425 | | | | | | | | | | | | | | | | | | |
| Glyphosate + | 0.77 lb ae/a | 5/1 | 0 b | 0 a | 4 a | 97 a | 95 a | 96 abc | 99 a | 98 a | 98 a | 99 a | 95 a | 95 a | 96 ab | 90 a-d | 88 ab | 50 a | 10,071 a |
| AMS fb | 0.85 | | | | | | | | | | | | | | | | | | |
| Glyphosate + | 1.125 lb ae/a | a 6/7 | | | | | | | | | | | | | | | | | |
| dimethenamid-P + | 0.984 | | | | | | | | | | | | | | | | | | |
| AMS fb | 0.85 | | | | | | | | | | | | | | | | | | |
| Glyphosate + | 0.77 lb ae/a | 6/19 | | | | | | | | | | | | | | | | | |
| AMS | 0.85 | | | | | | | | | | | | | | | | | | |

Table 2. Crop tolerance, weed control, root yield, and ERS in sugar beets near Kimberly, ID¹

| Table 2. | Continued |
|------------|-----------|
| 1 11010 2. | Commucu |

| | | | | | | Weed control ² | | | | | | | | | | | | | |
|------------------------|---------------|------|-----|------------|------|---------------------------|--------------|--------|--------|-------|------|--------------|-------------|--------------|-------|-------------|-------------|-------|--|
| - 2 | Applicati | | | Crop injur | | - 14 | CHEA | | | KCHSC | | | AMARE | | | SETVI | | Root | |
| Treatment ³ | rate | date | 7/2 | 8/13 | 10/1 | 7/2 | 8/13 | 10/1 | 7/2 | 8/13 | 10/1 | 7/2 | 8/13 | 10/1 | 7/2 | 8/13 | 10/1 | yield | ERS ⁴ |
| | lb ai/a | | | | | | | | | % | | | | | | | | ton/A | lb/A |
| | lb ai/a | | | | | | | | | | | | | | | | | ton/A | lb/A |
| Glyphosate + | 0.77 lb ae/a | 5/1 | 0 b | 0 a | 0 a | 75 b | 84 a | 87 d | 93 a-d | 91 a | 91 a | 85 a | 80 a | 92 a | 75 c | 73 de | 88 ab | 46 a | 9,480 a |
| AMS fb | 0.85 | | | | | | | | | | | | | | | | | | |
| Glyphosate + | 0.77 lb ae/a | 5/22 | | | | | | | | | | | | | | | | | |
| AMS fb | 0.85 | | | | | | | | | | | | | | | | | | |
| Glyphosate + | 1.125 lb ae/a | 6/7 | | | | | | | | | | | | | | | | | |
| AMS | 0.85 | | | | | | | | | | | | | | | | | | |
| Glyphosate + | 0.77 lb ae/a | 5/1 | 0 b | 0 a | 0 a | 97 a | 98 a | 97 ab | 98 ab | 98 a | 98 a | 98 a | 98 a | 96 a | 98 a | 96 a | 96 a | 48 a | 10,009 a |
| AMS fb | 0.85 | | | | | | | | | | | | | | | | | | |
| Glyphosate + | 0.77 lb ae/a | 5/22 | | | | | | | | | | | | | | | | | |
| AMS fb | 0.85 | | | | | | | | | | | | | | | | | | |
| Glyphosate + | 1.125 lb ae/a | 6/7 | | | | | | | | | | | | | | | | | |
| AMS fb | 0.85 | | | | | | | | | | | | | | | | | | |
| Glyphosate + | 0.77 lb ae/a | 6/19 | | | | | | | | | | | | | | | | | |
| AMS | 0.85 | | | | | | | | | | | | | | | | | | |
| Glyphosate + | 1.125 lb ae/a | 6/7 | 0 b | 3 a | 4 a | 96 a | 92 a | 87 d | 98 ab | 97 a | 97 a | 98 a | 84 a | 89 a | 96 ab | 71 e | 50 c | 45 a | 9,372 a |
| AMS fb | 0.85 | | | | | | | | | | | | | | | | | | · |
| Glyphosate + | 0.77 lb ae/a | 6/19 | | | | | | | | | | | | | | | | | |
| AMS | 0.85 | | | | | | | | | | | | | | | | | | |
| Glyphosate + | 0.77 lb ae/a | 6/7 | 0 b | 0 a | 0 a | 97 a | 96 a | 95 a-d | 99 a | 99 a | 99 a | 99 a | 88 a | 97 a | 95 ab | 83 a-e | 85 ab | 49 a | 10,014 a |
| AMS fb | 0.85 | | | | | | | | | | | | | | | | | | -, |
| Glyphosate + | 1.125 lb ae/a | 6/19 | | | | | | | | | | | | | | | | | |
| AMS | 0.85 | | | | | | | | | | | | | | | | | | |
| Glyphosate + | 1.125 lb ae/a | 5/22 | 0 b | 0 a | 0 a | 92 a | 96 a | 97 abc | 96 abc | 89 a | 89 a | 98 a | 96 a | 97 a | 92 ab | 95 ab | 97 a | 44 a | 9,183 a |
| dimethenamid-P + | 0.984 | | | | | | | | | | | | | | | | | | ,, |
| AMS fb | 0.85 | | | | | | | | | | | | | | | | | | |
| Glyphosate + | 0.77 lb ae/a | 6/7 | | | | | | | | | | | | | | | | | |
| AMS | 0.85 | 0, 1 | | | | | | | | | | | | | | | | | |
| Glyphosate + | 0.77 lb ae/a | 5/22 | 0 b | 0 a | 0 a | 95 a | 95 a | 87 d | 98 ab | 98 a | 98 a | 91 a | 98 a | 97 a | 96 ab | 96 a | 98 a | 44 a | 9,216 a |
| AMS fb | 0.85 | 5,22 | 00 | 0 u | 0 u | <i>)</i> 0 u | <i>)</i> 5 u | 07 0 | 20 uo | 70 u | 70 u | <i>/ i u</i> | <i>70 u</i> | <i>)</i> , u | 70 u0 | <i>70 u</i> | <i>70 u</i> | | ,,,,,,,,,,,,,,,,,,,,,,,,,,,,,,,,,,,,,, |
| Glyphosate + | 1.125 lb ae/a | 6/7 | | | | | | | | | | | | | | | | | |
| dimethenamid-P + | 0.984 | 5/1 | | | | | | | | | | | | | | | | | |
| AMS | 0.85 | | | | | | | | | | | | | | | | | | |

¹Means followed by same letter are not significantly different using Fisher's Protected LSD (P=0.05).

²Weeds evaluated for control were: common lambsquarters (CHEAL), kochia (KCHSC), redroot pigweed (AMARE), and green foxtail (SETVI), ³Glyphosate is Roundup PowerMax. Pmp&dmp is phenmedipham and desmedipham and is sold as Betamix. AMS is ammonium sulfate and sold as BroncMax. Dimethenamid-P is Outlook. Fb = followed by.

⁴ERS is estimated recoverable sugar.

Tank mix partners used with glyphosate for weed control in Roundup Ready sugar beet. Kyle G. Frandsen, Don W. Morishita, Kelli M Belmont (Kimberly Research and Extension Center, University of Idaho, Kimberly, ID 83341). A field experiment was conducted at the University of Idaho Research and Extension Center near Kimberly, Idaho to determine effective tank mix partners used in combination with glyphosate as a resistance management strategy in Roundup Ready sugar beet. Experimental design was a randomized complete block with four replications. Individual plots were four rows by 30 ft. Soil type was a Portneuf silt loam (19% sand, 60% silt, and 21% clay) with a pH of 8.3, 1.3% organic matter, and CEC of 28.4-meq/100 g soil. 'Holly Hybrid SX1502RR' sugar beet was planted April 14, 2014, in 22-inch rows at a rate of 60,589 seed/A. Green foxtail (SETVI), kochia (KCHSC), common lambsquarters (CHEAL), common mallow (MALNE), and redroot pigweed (AMARE) were the major weed species present. Herbicides were applied broadcast with a CO₂-pressurized bicycle-wheel sprayer calibrated to deliver 15 gpa using 11001 flat fan nozzles. Additional environmental and application information is given in Table 1. Crop injury and weed control were evaluated visually 9, 13, and 85 days after the last herbicide application (DALA) on June 16, July 2, and September 12. The two center rows of each plot were harvested mechanically on October 7.

| Application date | 4/29/2014 | 5/27/2014 | 6/7/2014 | 6/19/2014 |
|------------------------------|---------------|-----------|----------|-----------|
| Application timing | pre-emergence | 2 leaf | 4 leaf | 6 leaf |
| Air temperature (F) | 62 | 89 | 56 | 67 |
| Soil temperature (F) | 48 | 80 | 55 | 52 |
| Relative humidity (%) | 26 | 19 | 43 | 69 |
| Wind velocity (mph) | 2 | 1 | 3 | 5 |
| Cloud cover (%) | 5 | 5 | 5 | 15 |
| Time of day | 1135 | 1435 | 0820 | 1000 |
| Weed species/ft ² | | | | |
| foxtail, green | - | - | 3 | 5 |
| kochia | - | - | 6 | 20 |
| lambsquarters, common | - | - | 7 | 20 |
| mallow, common | | - | 1< | 1< |
| nightshade, hairy | - | - | 1< | 1< |
| pigweed, redroot | - | - | 2 | 3 |

Table 1. Environmental conditions and weed species densities at application

Crop injury 9 DALA ranged from 0 to 7% (Table 2). By 85 DALA, injury ranged from 0 to 3% and there were no statistical differences in injury between the treatments. Common lambsquarters control 13 DALA ranged from 82 to 99%. Only glyphosate at 1.125 lb ae/A applied at the 2-leaf stage followed by (fb) glyphosate at 0.75 lb ae/A + dimethenamid-P at 0.84 lb ai/A applied at the 4-leaf growth stage did not control common lambsquarters better than 82%. A similar pattern for common lambsquarters control 85 DALA was observed for this same treatment. At the late season evaluation, common lambsquarters control was only 77%. Kochia and redroot pigweed control ranged from 90 to 99% at 13 and 85 DALA for all herbicide treatments. Although there were statistical differences between 90% control and 98% control, the differences were not biologically significant. There were no statistical differences among the treatments for common mallow control on either evaluation date even though control ranged numerically from 74 to 99%. This is likely due to sporadic mallow populations between replications. Green foxtail control 13 DALA ranged from 78 to 99%. Two of the best treatments included acetochlor at 1.125 lb ai/A + glyphosate at 1.125 lb ae/A applied at the 2-leaf growth stage. Green foxtail control with both of these treatments averaged 97%. One of the poorest treatments was acetochlor at 1.125 lb ai/A + glyphosate at 0.75 lb ae/A applied at the 4-leaf growth stage. It was not clear why there was a big difference in green foxtail control between these treatments. At 85 DALA, all of the treatments containing acetochlor controlled green foxtail 90 to 99%. Poorest green foxtail control 85 DALA was with glyphosate alone applied three times and glyphosate + dimethenamid-P at 0.984 lb ai/A applied at the 2-leaf growth stage. Root yield ranged from 44 to 54 ton/A for the herbicide treatments with the untreated control yielding 11 ton/A. Sucrose yield ranged from 9263 lb/A 11788 lb/A with the untreated control averaging 2178 lb/A. Although there were numerical differences in both root and sucrose yield there were only slight statistical differences in treatments. Because weed control was generally good for all treatments it is likely that there was little yield loss from weed competition the variability in yield may likely be attributed to factors other than herbicide treatment such as nutrient or water availability in the field.

| | | | Weed control ² | | | | | | | | | | | | | |
|---|---|---------------------|---------------------------|------|-------|-------|------|------|------|--------|------|------|-------|-------|---------------|------------------|
| 2 | Application | | Crop in | | CHE | | | HSC | | ARE | | LNE | | TVI | Yie | |
| Treatment ³ | rate | dates | 6/16 | 9/12 | 7/2 | 9/12 | 7/2 | 9/12 | 7/2 | 9/12 | 7/2 | 9/12 | 7/2 | 9/12 | Root | ERS ⁴ |
| Untreated control | lb ai/a | | | | - | | | 9 | ~ | - | | | | | ton/a 10 c | lb/a 1,960 c |
| Glyphosate fb glyphosate fb glyphosate | 1.125 lb ae/a 0.75 lb ae/a 0.75 lb ae/a | 5/27 6/7 6/19 | 7 a | 1 a | 95 b | 95 ab | 99 a | 99 a | 98 a | 97 abc | 95 a | 92 a | 83 cd | 69 bc | 46 ab | 9,801 ab |
| Glyphosate + acetochlor fb | 1.125 lb ae/a 1.125 | 5/27 | 1 bc | 0 a | 98 ab | 97 ab | 99 a | 98 a | 99 a | 99 a | 93 a | 86 a | 97 a | 96 a | 40 b | 8,337 b |
| glyphosate fb glyphosate | 0.75 lb ae/a 0.75 lb ae/a | 6/7 6/19 | | | | | | | | | | | | | | |
| Glyphosate fb glyphosate + | 1.125 lb ae/a 0.75 lb ae/a | 5/27 6/7 | 4 ab | 0 a | 97 ab | 97 ab | 99 a | 99 a | 99 a | 99 a | 98 a | 96 a | 78 d | 95 a | 46 ab | 9,482 ab |
| acetochlor fb glyphosate | 1.125 0.75 lb ae/a | 6/19 | | | | | | | | | | | | | | |
| Glyphosate + acetochlor fb | 1.125 lb ae/a 1.125 | 5/27 | 1 bc | 0 a | 96 ab | 95 ab | 99 a | 98 a | 99 a | 99 a | 95 a | 86 a | 96 ab | 90 a | 46 ab | 9,536 ab |
| glyphosate + triflusulfuron + clopyralid fb | 0.75 lb ae/a 0.015 0.094 lb ae/a | 6/7 | | | | | | | | | | | | | | |
| glyphosate | 0.75 lb ae/a | 6/19 | | | | | | | | | | | | | | |
| Glyphosate + triflusulfuron + clopyralid fb | 1.125 lb ae/a 0.015 0.094 lb ae/a | 5/27 | 7 a | 3 a | 97 ab | 93 ab | 99 a | 99 a | 99 a | 98 ab | 96 a | 97 a | 84 cd | 94 a | 45 ab | 8,565 b |
| glyphosate + acetochlor fb | 0.75 lb ae/a 1.125 | 6/7 | | | | | | | | | | | | | | |
| glyphosate | 0.75 lb ae/a | 6/19 | | | | | | | | | | | | | | |
| Glyphosate + acetochlor fb | 1.125 lb ae/a 1.125 | 5/27 | 1 bc | 0 a | 98 ab | 98 a | 98 a | 99 a | 99 a | 99 a | 96 a | 99 a | 97 a | 97 a | 45 ab | 9,272 ab |
| glyphosate + acetochlor fb | 0.75 lb ae/a 1.125 | 6/7 | | | | | | | | | | | | | | |
| glyphosate | 0.75 lb ae/a | 6/19 | | | | | | | | | | | | | | |
| Ethofumesate fb glyphosate + | 1.125 1.125 lb ae/a | 4/29 5/27 | 0 c | 0 a | 99 a | 99 a | 99 a | 98 a | 99 a | 99 a | 96 a | 90 a | 99 a | 99 a | 43 ab | 8,859 b |
| acetochlor fb glyphosate fb glyphosate | 1.125 0.75 lb ae/a 0.75 lb ae/a | 6/7 6/19 | | | | | | | | | | | | | | |

Table 2. Crop tolerance, weed control, root yield, and ERS in sugar beets near Kimberly, ID^1

Table 2. Continued¹

| | | | | | | | | | Weed | l control ² | | | | | | |
|-----------------------------------|------------------------|-------|---------|-------|-------|-------|------|------|------|------------------------|------|------|-------|-------|-------|------------------|
| | Application | | Crop in | njury | CH | EAL | KCI | HSC | AM | ARE | MA | LNE | SET | IVI | Yie | ld |
| Treatment ³ | rate | dates | 6/16 | 9/12 | 7/2 | 9/12 | 7/2 | 9/12 | 7/2 | 9/12 | 7/2 | 9/12 | 7/2 | 9/12 | Root | ERS ⁴ |
| | lb ai/a | | | | | | | 9 | % | | | | | | ton/a | lb/a |
| Ethofumesate fb | 1.125 | 4/29 | 3 abc | 0 a | 99 a | 95 ab | 99 a | 98 a | 99 a | 98 ab | 99 a | 74 a | 98 a | 98 a | 43 ab | 8,968 b |
| glyphosate fb | 1.125 lb ae/a | 5/27 | | | | | | | | | | | | | | |
| glyphosate + acetochlor fb | 0.75 lb ae/a 1.125 | 6/7 | | | | | | | | | | | | | | |
| glyphosate | 0.75 lb ae/a | 6/19 | | | | | | | | | | | | | | |
| Glyphosate + dimethenamid-P fb | 1.125 lb ae/a 0.984 | 5/27 | 2 abc | 3 a | 94 b | 89 bc | 99 a | 99 a | 99 a | 96 bc | 97 a | 85 a | 99 a | 65 c | 45 ab | 9,505 ab |
| glyphosate fb | 0.75 lb ae/a | 6/7 | | | | | | | | | | | | | | |
| glyphosate | 0.75 lb ae/a | 6/19 | | | | | | | | | | | | | | |
| Glyphosate fb | 1.125 lb ae/a | 5/27 | 0 c | 0 a | 96 ab | 94 ab | 98 a | 98 a | 99 a | 99 a | 94 a | 96 a | 90 bc | 98 a | 49 a | 10,609 a |
| glyphosate + | 0.75 lb ae/a | 6/7 | | | | | | | | | | | | | | |
| dimethenamid-P fb glyphosate | 0.984 0.75 lb ae/a | 6/19 | | | | | | | | | | | | | | |
| Siyphosate | | | | | | | | | | | | | | | | |
| Glyphosate fb | 1.125 lb ae/a | 5/27 | 0 c | 3 a | 82 c | 77 c | 93 b | 90 b | 94 b | 93 c | 91 a | 78 a | 91 bc | 88 ab | 43 ab | 9,339 ab |
| glyphosate + | 0.75 lb ae/a | 6/7 | | | | | | | | | | | | | | |
| dimethenamid-P | 0.84 | | | | | | | | | | | | | | | |

¹Means followed by same letter are not significantly different using Fisher's Protected LSD (P=0.05).

 ²Weeds evaluated for control were: common lambsquarters (CHEAL), kochia (KCHSC), redroot pigweed (AMARE), common mallow (MALNE), and green foxtail (SETVI).
 ³ All herbicide applications included ammonium sulfate at 17 lb/100 gallons spray solution. Glyphosate is sold as Roundup PowerMax. Acetochlor is sold as Warrant. Triflusulfuron is sold as UpBeet. Clopyralid is sold as Stinger. Ethofumesate is sold as Nortron SC. Dimethenamid-P is sold as Outlook. Fb=followed by.
 ⁴ERS is estimated recoverable sugar.

Timing of soil-active herbicide incorporation with sprinkler irrigation. Don W. Morishita, Kyle G. Frandsen, and Kelli M. Belmont (Kimberly Research and Extension Center, University of Idaho, Kimberly, ID 83341). A question often asked by growers is how long can a soil-applied herbicide remain on the soil surface before it is incorporated into the soil, either mechanically or with overhead water, and still be effective? Some labels have, such as the Eptam herbicide label, have instructions on how soon a herbicide must be incorporated, but other soil-active herbicides do not. A field experiment was conducted at the University of Idaho Research and Extension Center near Kimberly, Idaho to determine how soon soil-active herbicides applied with glyphosate for weed control in sugar beet need to be incorporated with sprinkler irrigation before they lose their effectiveness. The experimental design was a 4 by 5 factorial randomized complete block with four replications. Five herbicides treatments, consisting of acetochlor, dimethenamid-P, EPTC, ethofumesate, s-metolachlor and glyphosate alone were applied 9, 6, 3, and 0 days before incorporation (DBI) with overhead sprinker irrigation. All of these herbicide treatments, except glyphosate alone, were applied in combination with glyphosate at the 4-leaf sugar beet growth stage. These applications were applied sequentially to glyphosate alone at 0.77 lb ae/A applied at the 2-leaf growth stage. Individual plots were four rows by 30 ft. Soil type was a Portneuf silt loam (19% sand, 60% silt, and 21% clay) with a pH of 8.3, 1.3% organic matter, and CEC of 28.4-meq/100 g soil. 'Holly Hybrid SX1502RR' sugar beet was planted April 14, 2014, in 22inch rows at a rate of 60,590 seed/A. Common lambsquarters (CHEAL), kochia (KCHSC), redroot pigweed (AMARE), hairy nightshade (SOLSA), common mallow (MALNE) and green foxtail (SETVI), were the major weed species present. Herbicides were applied broadcast with a CO₂-pressurized bicycle-wheel sprayer calibrated to deliver 15 GPA using 11001 flat fan nozzles. Additional environmental and application information is given in Table 1. Weed counts by species were taken on July 1 and 14; 14 and 28 days after the herbicide incorporation (DAHI). The two center rows of each plot were harvested mechanically on October 7.

| Table 1. Environmental conditions at application | m. |
|--|----|
|--|----|

| A 11 1 . | | 5 (07 | <i>E</i> 10 | 6/10 | <i>c</i> /1 <i>c</i> |
|-----------------------|--------|-------------------|-------------|-------|----------------------|
| Application date | 5/22 | 5/27 | 6/9 | 6/12 | 6/16 |
| Application timing | 2 leaf | 9 DBI^1 | 6 DBI | 3 DBI | 0 DBI |
| Air temperature (F) | 75 | 59 | 78 | 54 | 53 |
| Soil temperature (F) | 70 | 55 | 60 | 62 | 63 |
| Relative humidity (%) | 37 | 43 | 32 | 48 | 64 |
| Wind velocity (mph) | 2 | 3 | 1 | 9 | 3 |
| Cloud cover (%) | 5 | 0 | 5 | 40 | 100 |
| Time of day | 1310 | 0830 | 1000 | 0800 | 0715 |

¹DBI = days before sprinkler incorporation

Analysis of the data showed significant differences in weed response to incorporation timing and herbicide treatment alone (Tables 2 and 3). There was no interaction between herbicide and incorporation timing. Weed densities 14 DAHI were highest or among the highest in the 9 DBI treatment for all weed species, except KCHSC and the total weed density. There was no statistical difference in weed density for any of the species between the 6 and 3 DBI treatments. For reasons unknown, CHEAL and KCHSC densities in the 0 DBI treatment were equal to or higher than the 3, 6 and 9 DBI treatments. There was no difference in weed densities between the 0, 3, and 6 DBI treatments for AMARE, SETVI, MALNE and SOLSA. When all weed species densities were combined, herbicide applications 3 DBI had the lowest total weed density. At 28 DAHI, there were no differences in weed density between the 0, 3, and 6 DBI treatments for AMARE, SETVI, MALNE and SOLSA. Common lambsquarters and KCHSC densities at 0 DBI were equal to the 9 DBI treatments. Why this occurred is not known. When all weeds species were combined, the total weed density was highest with the 9 DBI treatment and there were no differences between the 0, 3 and 6 DBI treatments. When comparing herbicide treatments, glyphosate applied alone had the highest or was statistically equal to the highest weed densities at 14 and 28 DAHI. Glyphosate applied alone also had the highest total weed densities among the herbicide treatments at 14 and 28 DAHI. S-metolachlor and dimethenamid-P had the lowest total weed densities 28 DAHI, but were not statistically lower than ethofumesate or acetochlor. No differences in sugar beet root or sucrose yield were observed among the different herbicide incorporation treatments. And, as we have seen in previous years, there were no differences in sugar beet root or sucrose yield among any of the herbicide treatments.

| | | | | | | W | eed densit | V^2 | | | | | | | | |
|------------------------|------|------|------|------|------|-------------------|-------------|-------|------|------|------|------|-------|-------|-------|----------|
| Treatment ³ | CH | IEAL | K | CHSC | SET | IVI | AM | IARE | MA | LNE | SO | LSA | All v | veeds | Y | lield |
| | 7/1 | 7/14 | 7/1 | 7/14 | 7/1 | 7/14 | 7/1 | 7/14 | 7/1 | 7/14 | 7/1 | 7/14 | 7/1 | 7/14 | root | ERS^4 |
| DBI | | | | | | pl | ants/30ft2- | | | | | | | | ton/A | lb/A |
| 9 | 50 a | 51 a | 8 b | 6 a | 24 a | 30 a ⁻ | 9 a | 12 a | 38 a | 22 a | 14 a | 6 a | 144 a | 127 a | 48 a | 9,940 a |
| 6 | 29 b | 36 b | 8 b | 2 b | 11 b | 18 b | 7 ab | 6 b | 21 b | 13 b | 6 b | 4 ab | 81bc | 78 b | 52 a | 10,770 a |
| 3 | 21 b | 22 c | 4 b | 1 b | 6 b | 14 b | 1 b | 3 b | 17 b | 8 b | 3 b | 2 b | 55 c | 49 c | 52 a | 10,180 a |
| 0 | 40 a | 35 b | 13 a | 6 a | 6 b | 12 b | 4 b | 5 b | 17 b | 11 b | 7 b | 3 b | 86 b | 72 bc | 52 a | 10,573 a |

Table 2. Weed densities, sugar beet root yield and ERS in response to water incorporation timing with sprinkler irrigation pooled across herbicide treatments, near Kimberly, ID¹

¹Means followed by same letter are not significantly different using Fisher's Protected LSD (P=0.05).

² Weeds counted were: common lambsquarters (CHEAL), kochia (KCHSC), green foxtail (SETVI), redroot pigweed (AMARE), hairy nightshade (SOLSA), All weeds included: common lambsquarters (CHEAL), kochia (KCHSC), green foxtail (SETVI), redroot pigweed (AMARE), hairy nightshade (SOLSA), and annual sowthistle,
 ³DBI = days before incorporation with sprinkler irrigation. All herbicides were applied at different intervals before sprinkler irrigation incorporation.
 ⁴ERS is estimated recoverable sugar.

Table 3. Weed counts per plot, sugar beet root yield, and ERS in response to herbicide treatment pooled across water incorporation timing treatments near Kimberly, ID¹

| | | | | | | | Weed de | nsity ² | | | | | | | | |
|------------------------|-------|------|------|------|------|-------|------------|--------------------|------|------|-------|------|-------|-------|-------|----------|
| Treatment ³ | CH | IEAL | K | CHSC | SE | ΓVI | AM | IARE | MA | LNE | SOI | LSA | All | weeds | Yi | eld |
| | 7/1 | 7/14 | 7/1 | 7/14 | 7/1 | 7/14 | 7/1 | 7/14 | 7/1 | 7/14 | 7/1 | 7/14 | 7/1 | 7/14 | root | ERS^4 |
| | | | | | | p | lants/30ft | 2 | | | | | | | ton/A | lb/A |
| S-metolachlor | 25 c | 26 b | 6 a | 2 a | 5 b | 3 d | 4 b | 3 a | 31 a | 15 a | 9 ab | 5 a | 80 b | 52 c | 51 a | 10,406 a |
| EPTC | 43 ab | 38 b | 12 a | 6 a | 11 b | 22 b | 4 b | 6 a | 16 a | 14 a | 7 abc | 4 ab | 93 b | 90 b | 52 a | 9,827 a |
| Ethofumesate | 30 c | 32 b | 8 a | 3 a | 11 b | 17 bc | 6 b | 6 a | 20 a | 14 a | 8 abc | 4 a | 83 b | 77 bc | 54 a | 10,841 a |
| Dimethenamid-P | 28 c | 27 b | 5 a | 2 a | 11 b | 11 cd | 4 b | 4 a | 28 a | 12 a | 5 bc | 3 ab | 80 b | 58 c | 50 a | 10,149 a |
| Acetochlor | 34 bc | 30 b | 9 a | 4 a | 10 b | 11 cd | 4 b | 8 a | 21 a | 12 a | 3 c | 1 b | 81 b | 65 bc | 50 a | 10,409 a |
| Glyphosate | 51 a | 64 a | 9 a | 4 a | 22 a | 46 a | 12 a | 12 a | 25 a | 14 a | 12 a | 6 a | 133 a | 146 a | 50 a | 10,563 a |

¹Means followed by same letter are not significantly different using Fisher's Protected LSD (P=0.05).

² Weeds counted were: common lambsquarters (CHEAL), kochia (KCHSC), green foxtail (SETVI), redroot pigweed (AMARE), common mallow (MALNE), hairy nightshade (SOLSA), All weeds consisted of a total for all weeds counted.

³Herbicide treatments were applied 0, 3, 6, or 9 days before sprinkler irrigation incorporation. Glyphosate (Roundup PowerMax) plus ammonium sulfate was applied at 0.77 lb ae/A and 2.55 lb ai/A at each of the following times: 2-leaf stage, 9, 6, 3, and 0 days before sprinkler incorporation (5/22, 6/7, 6/9, 6/12, and 6/16) alone and in combination with the soil-active herbicides: *s*-metolachlor (Dual Magnum) at 1.27 lb ai/A, EPTC (Eptam) at 3 lb ai/A, ethofumesate (Nortron SC) at 1.0 lb ai/A, dimethenamid-P (Outlook) at 0.84 lb ai/A, and acetochlor (Warrant) at 1.125 lb ai/A.

⁴ERS is estimated recoverable sugar.

Herbicide application timing in chickpeas. Drew Lyon, Brianna Cowan, Rod Rood and Henry Wetzel (Crop and Soil Sciences Department, Washington State University, Pullman, WA, 99164) A field study was conducted on the WSU Cook Agronomy Farm near Pullman, WA to evaluate different herbicide application timings for the control of broadleaf weeds in chickpeas. The soil at the site is a Palouse silt loam with pH of 5.2 and organic matter content of 3.7%. The experimental design was a randomized complete block with four replications. Plots were eight feet wide by 35 feet in length, trimmed to 33 feet prior to harvest. Fall pre-plant (fallPREPLA) herbicide applications took place on October 31, 2013 using a CO₂ backpack sprayer calibrated to deliver 15 gpa using a spray boom equipped with four, TeeJet XR11002 nozzles on a 20-inch spacing. The air temperature at the time of application was 43°F, relative humidity was 63% and winds were out of the southwest at 1 mph. The pre-plant (PREPLA) application took place on March 25 using the same sprayer specifications. The air temperature was 51°F, relative humidity was 39% and winds were out of the southwest at 2 mph. Mayweed chamomile (ANTCO) was present as rosettes, approximately 1-inch in diameter. On May 2, 200 lb/acre 'Sierra' chickpeas were planted at a depth of 2 inches using a Monsosem vacuum planter with a 10-inch row spacing. The following day, an application of glyphosate at 1.125 lb ae/acre plus ammonium sulfate at 17 lb/100 gal finished spray solution was applied to control emerged weeds. The post-plant, pre-emerge (POSPRE) spray application took place on May 4 using the same sprayer specifications. The air temperature was 53°F, relative humidity was 49% and the wind was still.

The only treatment providing acceptable control of mayweed chamomile in chickpeas was the sulfentrazone treatment applied pre-plant on March 25, approximately five weeks prior to planting. This treatment received 0.56 inch of rain within four days of application and a total of 1.72 inch of rain by planting time. The post-plant, preemerge treatment of sulfentrazone received 0.51 inch of rain within five days of application, but only a total of 0.81 inch over the first five weeks after application. Although there were statistically significant treatment differences for crop injury, no commercially meaningful differences were observed.

| | | _ | | June 25 |
|------------------|---------|---------------------|--------|-------------------|
| | | | Crop | Mayweed chamomile |
| Treatment | Rate | Timing ¹ | injury | control |
| | lb ai/a | | | %% |
| Linuron | 0.625 | fallPREPLA | 0 | 4 |
| Linuron | 0.625 | PREPLA | 3 | 46 |
| Linuron | 0.625 | POSPRE | 0 | 38 |
| Metribuzin | 0.375 | fallPREPLA | 5 | |
| Metribuzin | 0.375 | PREPLA | 0 | 33 |
| Metribuzin | 0.375 | POSPRE | 0 | 44 |
| Sulfentrazone | 0.25 | fallPREPLA | 1 | 33 |
| Sulfentrazone | 0.25 | PREPLA | 1 | |
| Sulfentrazone | 0.25 | POSPRE | 0 | 46 |
| Flumioxazin | 0.064 | fallPREPLA | 0 | 28 |
| Flumioxazin | 0.064 | PREPLA | 0 | 25 |
| Flumioxazin | 0.064 | POSPRE | 1 | 10 |
| Nontreated check | | | | |
| LSD (5%) | | | 2 | 37 |

Table. Herbicide application timing in chickpeas.

¹ FallPREPLA, PREPLA and POSPRE treatments were applied October 31, 2013; March 25 and May 4; respectively.

Efficacy of pyroxasulfone, fluthiacet, thiencarbazone, flumetsulam, and clopyralid in glyphosate-resistant irrigated corn. Randall S. Currie and Patrick W. Geier. (K-State Research and Extension Center, 4500 E. Mary Street, Garden City, KS 67846) An experiment at the Kansas State University Southwest Research-Extension Center in Garden City, KS determined the efficacy of pyroxasulfone, fluthiacet, thiencarbazone, flumetsulam, and clopyralid in irrigated corn. Herbicides were applied as preemergence, early postemergence or preemergence followed by postemergence sequential treatments. Application dates and information is shown in Table. 1. Glyphosate-resistant corn was planted May 21, 2014. Preemergence herbicides were applied using a tractor-mounted, CO₂-pressurized sprayer delivering 20 gpa at 4.1 mph and 30 psi. All early postemergence and postemergence treatments were applied with a CO₂-pressurized backpack sprayer calibrated to deliver 20 gpa at 3.0 mph and 27 psi. Soil was a Ulysses silt loam with 1.4% organic matter, pH of 8.0, and cation exchange capacity of 18.4. Plots were 10 by 35 feet arraigned in a randomized complete block with four replications. Visual weed control was determined on August 20, 2014, which was 91, 68, and 48 days after preemergence, early postemergence and postemergence applications, respectively. Corn yields were determined October 30, 2014 by mechanically harvesting the center two rows of each plot and adjusting grain to 15.5% moisture content. All treatments provided excellent kochia and Russian thistle control (Table 2). Kochia pressure was very light. Treatments that provided 85, 95, 93 or 95 pecent control of Palmer amaranth, green foxtail, crabgrass, or shattercane, respectively, were not statistically superior to the best treatments. All treatments dramatically increased corn yield compare to the control. Treatments that elevated yield above 123.2 bu/A were not statistically superior to the best treatments.

| | Table 1. Application informa | tion. |
|---|------------------------------|-------|
| _ | A | D |

_

| Application timing | Preemergence | Early postemergence | Postemergence |
|-----------------------|--------------|---------------------|---------------|
| Application date | May 21, 2014 | June 13, 2014 | July 3, 2014 |
| Air temperature (F) | 78 | 60 | 66 |
| Relative humidity (%) | 44 | 60 | 64 |
| Soil temperature (F) | 52 | 45 | 52 |
| Wind speed (mph) | 8 to 11 | 4 to 6 | 3 to 5 |
| Wind direction | Northeast | South | South |
| Soil moisture | Good | Good | Good |

| | | | | | 91 Days aft | ter planting | | | |
|--------------------------|--------|---------------------|--------------------|--------------------|--------------------|--------------------|---------------------------------------|--------------------|-------|
| Herbicide ¹ | Rate | Timing ² | SASKR ³ | KCHSC ⁴ | AMAPA ⁵ | SETVI ⁶ | DIGSS ⁷ | SORVU ⁸ | Yield |
| | | | | | | ю ——— | · · · · · · · · · · · · · · · · · · · | | Bu/A |
| Atrazine/ | 32 oz | А | 100 | 100 | 96 | 98 | 94 | 98 | 102.5 |
| Pyroxasulfone/fluthiacet | | | | | | | | | |
| Isoxaflutole | 2 oz | А | | | | | | | |
| Atrazine/ | 32 oz | А | 100 | 100 | 100 | 100 | 99 | 100 | 141.9 |
| Pyroxasulfone/fluthiacet | | | | | | | | | |
| Glyphosate+AMS | 32 oz | С | | | | | | | |
| Thiencarbazone/ | 4 oz | А | 100 | 100 | 97 | 100 | 96 | 100 | 135.4 |
| Isoxaflutole | | | | | | | | | |
| Glyphosate+AMS | 32 oz | С | | | | | | | |
| Acetochlor/ | 2 qt | А | 100 | 100 | 99 | 100 | 97 | 100 | 131.0 |
| Atrazine | | | | | | | | | |
| Glyphosate+AMS | 32 oz | С | | | | | | | |
| Pyroxasulfone/fluthiacet | 8 oz | А | 100 | 100 | 100 | 100 | 98 | 98 | 130.7 |
| Mesotrione/ | 2.5 oz | С | | | | | | | |
| Fluthiacet | | | | | | | | | |
| Atrazine | 16 oz | С | | | | | | | |
| Glyphosate+AMS | 32 oz | С | | | | | | | |
| Pyroxasulfone/fluthiacet | 6 oz | А | 99 | 100 | 91 | 100 | 98 | 100 | 128.7 |
| Mesotrione/fluthiacet | 2.5 oz | С | | | | | | | |
| Atrazine | 16 oz | С | | | | | | | |
| Glyphosate+AMS | 32 oz | С | | | | | | | |
| Atrazine/ | 24 oz | А | 100 | 100 | 100 | 100 | 98 | 100 | 134.7 |
| Pyroxasulfone/fluthiacet | | | | | | | | | |
| Mesotrione/fluthiacet | 2.5 oz | С | | | | | | | |
| Atrazine | 16 oz | С | | | | | | | |
| Glyphosate+AMS | 32 oz | С | | | | | | | |
| Atrazine/ | 16 oz | А | 100 | 100 | 98 | 100 | 95 | 100 | 127.3 |
| Pyroxasulfone/fluthiacet | | | | | | | | | |
| Mesotrione/fluthiacet | 2.5 oz | С | | | | | | | |
| Atrazine | 16 oz | С | | | | | | | |
| Glyphosate+AMS | 32 oz | С | | | | | | | |
| Atrazine/ | 16 oz | В | 100 | 100 | 92 | 100 | 91 | 100 | 121.2 |
| Pyroxasulfone/ | | | | | - | | - | | |
| Fluthiacet | | | | | | | | | |
| Glyphosate+AMS | 32 oz | В | | | | | | | |
| COC | 1% | B | | | | | | | |

Table 2. Weed control with pyroxasulfone, fluthiacet, thiencarbazone, flumetsulam, and clopyralid in glyphosate-resistant irrigated corn.

| Mesotrione/fluthiacet | 2.5 oz | В | 100 | 100 | 97 | 100 | 91 | 100 | 128.5 |
|--------------------------|--------|---|-----|-----|---------|-----|-----|-----|-------|
| Pyroxasulfone/fluthiacet | 4 oz | В | | | | | | | |
| Glyphosate+AMS | 32 oz | В | | | | | | | |
| COC | 1% | В | | | | | | | |
| Mesotrione/fluthiacet | 2.5 oz | В | 100 | 100 | 93 | 100 | 80 | 100 | 122.1 |
| Atrazine | 16 oz | В | | | | | | | |
| Glyphosate+AMS | 32 oz | В | | | | | | | |
| COC | 1% | В | | | | | | | |
| Mesotrione/fluthiacet | 2.5 oz | В | 100 | 100 | 85 | 81 | 76 | 100 | 137.4 |
| Glyphosate+AMS | 32 oz | В | | | | | | | |
| COC | 1% | В | | | | | | | |
| Dicamba/ | 5 oz | В | 100 | 100 | 75 | 84 | 78 | 100 | 121.8 |
| Diflufenzopyr | | | | | | | | | |
| Glyphosate+AMS | 32 oz | В | | | | | | | |
| Acetochlor/ | 2 qt | А | 100 | 100 | 83 | 80 | 73 | 75 | 92.8 |
| Atrazine | - | | | | | | | | |
| Flumetsulam/ | 4 oz | А | | | | | | | |
| Clopyralid | | | | | | | | | |
| Acetochlor/ | 2 pt | А | 100 | 100 | 97 | 73 | 96 | 100 | 137.4 |
| Clopyralid/ | - | | | | | | | | |
| Flumetsulam | | | | | | | | | |
| Glyphosate+AMS | 24 oz | С | | | | | | | |
| Acetochlor/ | 2 pt | В | 100 | 99 | 92 | 100 | 94 | 100 | 124.4 |
| Clopyralid/ | - | | | | | | | | |
| Flumetsulam | | | | | | | | | |
| Glyphosate+AMS | 24 oz | В | | | | | | | |
| Untreated control | | | 0 | 0 | 0 | 0 | 0 | 0 | 43.3 |
| LSD @ 5%= | | | 2.9 | 3.2 | 14.7 | 5.3 | 5.7 | 5.3 | 14.2 |
| 1 | | | > | 5.2 | 1 1.1 / | 5.5 | | 0.0 | ± 1.4 |

¹ AMS is ammonium sulfate at 2 or 2.5% w/v, COC is crop oil concentrate. ² A is preemergence, B is early postemergence, C is postemergence. ³ Russian thistle.

⁴ Kochia.

⁵ Palmer amaranth.

⁶ Green foxtail.

⁷ Crabgrass.
⁸ Shattercane.

Weed control in irrigated corn with combinations of thiencarbazone, isoxaflutole, pyroxasulfone, fluthiacet, dicamba, and tembotrione. Randall S. Currie and Patrick W. Geier. (K-State Research and Extension Center, 4500 E. Mary Street, Garden City, KS 67846) An experiment at the Kansas State University Southwest Research-Extension Center in Garden City, KS evaluated weed control in irrigated corn with preemergence, earlypostemergence, or preemergence followed by postemergence herbicide treats. Glyphosate-resistant corn was planted on April 24, 2014, with preemergence herbicides applied the following day. Early-postemergence and postemergence herbicides were applied on May 30 and June 16, 2014, respectively (Table 1). Preemergence herbicides were applied using a tractor-mounted, CO2-pressurized sprayer calibrated to deliver 20 gal/A at 30 psi and 4.1 mph. Early-postemergence and postemergence herbicides were applied with a CO₂-pressurized backpack sprayer delivering 20 gpa, at 27 psi and 3.0 mph. Soil was a Ulysses silt loam with 1.4% organic matter, pH of 8.0, and cation exchange capacity of 18.4. Plots were 10 by 35 feet arraigned in a randomized complete block with four replications. Weed control was visually determined 105 days after planting, which was 104, 69, and 52 days after application of the preemergence, early-postemergence, and postemergence herbicides, respectively. Yields were determined October 27, 2014 by harvesting the center two rows of each plot and adjusting the grain to 15.5% moisture. Most preemergence treatments followed by postemergence treatments provided better Palmer amaranth control than preemergence treatments alone or early postemergence treatments alone (Table 2). Treatments providing 86, 93, 89, 87, 84 or 91% control of Palmer amaranth, kochia, Russian thistle, crabgrass, green foxtail or shattercane, respectively, were not statistically superior to the best treatment for control of that weed species. All treatments elevated yield over the untreated control. Treatments elevating yield above 82.4 bu/A were not statistical different from the best yielding treatment.

| Table 1. | Application | information. |
|-----------|--------------|-----------------|
| 1 4010 1. | reppineation | million mation. |

| Application timing | Preemergence | Early-postemergence | Postemergence | | |
|-----------------------|----------------|---------------------|-----------------|--|--|
| Application date | April 25, 2014 | May 30, 2014 | June 16, 2014 | | |
| Air temperature (F) | 53 | 86 | 71 | | |
| Relative humidity (%) | 39 | 33 | 79 | | |
| Soil temperature (F) | 38 | 59 | 51 | | |
| Wind speed (mph) | 8 | 5 | 7 | | |
| Wind direction | Southwest | South-Southeast | South-Southeast | | |
| Soil moisture | Fair | Fair | Good | | |

| | 105 DAP ³ | | | | | | | | |
|------------------------|----------------------|---------------------|--------------------|--------------------|--------------------|--------------------|--------------------|--------------------|-------|
| Herbicide ¹ | Rate | Timing ² | AMAPA ⁴ | KCHSC ⁵ | SASKR ⁶ | DIGSS ⁷ | SETVI ⁸ | SORVU ⁹ | Yield |
| | oz/A | | | | % | | | | Bu/A |
| Untreated control | | | 0 | 0 | 0 | 0 | 0 | 0 | 44.8 |
| Thiencarbazone/ | 5.6 | А | 83 | 100 | 68 | 68 | 63 | 80 | 97.7 |
| Isoxaflutole | | | | | | | | | |
| Atrazine | 32 | А | | | | | | | |
| Glyphosate+AMS | 32 | А | | | | | | | |
| Isoxaflutole | 4.0 | А | 86 | 73 | 75 | 93 | 91 | 83 | 91.2 |
| Acetochlor | 46 | А | | | | | | | |
| Atrazine | 32 | А | | | | | | | |
| Glyphosate+AMS | 32 | А | | | | | | | |
| Isoxaflutole | 4.0 | А | 83 | 100 | 78 | 83 | 60 | 73 | 95.4 |
| Atrazine/ | 32 | А | | | | | | | |
| Pyroxasulfone/ | | | | | | | | | |
| Fluthiacet | | | | | | | | | |
| Glyphosate+AMS | 32 | А | | | | | | | |
| Isoxaflutole | 4.0 | А | 83 | 100 | 80 | 70 | 63 | 78 | 75.4 |
| S-metolachlor | 21 | А | | | | | | | |
| Atrazine | 32 | А | | | | | | | |
| Glyphosate+AMS | 32 | А | | | | | | | |
| Thiencarbazone/ | 3.0 | В | 84 | 100 | 98 | 88 | 83 | 100 | 102.0 |
| Tembotrione | | | | | | | | | |
| Dicamba | 8 | В | | | | | | | |
| Atrazine | 32 | В | | | | | | | |
| Glyphosate+AMS | 32 | В | | | | | | | |
| Superb HC | 0.5% | В | | | | | | | |
| Thiencarbazone/ | 3.3 | А | 93 | 100 | 83 | 90 | 86 | 98 | 109.7 |
| Isoxaflutole | | | | | | | | | |
| Atrazine | 32 | А | | | | | | | |
| Glyphosate+AMS | 32 | А | | | | | | | |
| Tembotrione | 3.0 | С | | | | | | | |
| Atrazine | 16 | С | | | | | | | |
| Glyphosate+AMS | 32 | С | | | | | | | |
| Destiny HC | 1.0% | С | | | | | | | |
| Isoxaflutole | 3.0 | А | 94 | 100 | 85 | 91 | 93 | 100 | 103.2 |
| Atrazine/ | 32 | А | | | | | | | |
| Pyroxasulfone/ | | | | | | | | | |
| Fluthiacet | | | | | | | | | |

Table 2. Weed control with thiencarbazone, isoxaflutole, tembotrione, and dicamba in glyphosate-resistant irrigated corn.

| Glyphosate+AMS | 32 | А | | | | | | | |
|-----------------|------|---|-----|-----|-----|-----|-----|-----|------|
| Thiencarbazone/ | 3.0 | С | | | | | | | |
| Tembotrione | | | | | | | | | |
| Atrazine | 16 | С | | | | | | | |
| Glyphosate+AMS | 32 | С | | | | | | | |
| Superb HC | 0.5% | С | | | | | | | |
| Thiencarbazone/ | 3.3 | А | 78 | 100 | 78 | 75 | 63 | 93 | 96.7 |
| Isoxaflutole | | | | | | | | | |
| Glyphosate+AMS | 32 | А | | | | | | | |
| Atrazine | 32 | А | | | | | | | |
| Dicamba/ | 10 | С | | | | | | | |
| Cyprosulfamide | | | | | | | | | |
| Glyphosate+AMS | 32 | С | | | | | | | |
| Destiny HC | 1.0% | С | | | | | | | |
| LSD @ 5% | = | | 8.0 | 7.3 | 9.5 | 5.6 | 6.9 | 9.2 | 20.8 |

¹ AMS is ammonium sulfate at 1.5 lb/A.
² A is preemergence, B is early postemergence, C is postemergence.
³ Days after planting.
⁴ Palmer amaranth.

⁵ Kochia.

⁶ Russian thistle.

⁷ Crabgrass.
⁸ Green foxtail.
⁹ Shattercane.

Efficacy of bicyclopyrone, mesotrione, saflufenacil, topramezone, and rimsulfuron in irrigated glyphosate-resistant corn. Randall S. Currie and Patrick W. Geier. (K-State Research and Extension Center, 4500 E. Mary Street, Garden City, KS 67846) An experiment at the Kansas State University Southwest Research-Extension Center in Garden City, KS evaluated weed control in irrigated corn with bicyclopyrone, mesotrione, topramezone, saflufenacil and rimsulfuron thank mixtures. Glyphosate-resistant corn was planted May 7, 2014, and preemergence herbicides were applied on May 9, 2014 using a tractor-mounted, compressed CO₂ sprayer delivering 20 gpa at 4.1 mph and 30 psi. Postemergence herbicides were applied July 2, 2014 with a CO₂-pressurized backpack sprayer delivering 20 gpa at 3.0 mph and 27 psi. Soil was a Ulysses silt loam with 1.4% organic matter, pH of 8.0, and cation exchange capacity of 18.4. Plots were 10 by 35 feet arraigned in a randomized complete block with four replications. Weed control was visually rated on August 21, 2014. This was 104 and 50 days after preemergence and postemergence treatments were applied, respectively. Corn yields were determined October 31, 2014 by mechanically harvesting the center two rows of each plot and adjusting grain moistures to 15.5%. All treatments provided statistically superior control of Palmer amaranth compared to the control or a single application of glyphosate. All treatments provided excellent control of all other weed species. Although all herbicide tank mixes elevated corn yield compared to the control there were no statistically significant difference between herbicides in their ability to do so.

| | | | • | | 106 Days at | fter planting | | | |
|------------------------|---------|---------------------|--------------------|--------------------|--------------------|--------------------|--------------------|--------------------|-------|
| Herbicide ¹ | Rate | Timing ² | SASKR ³ | AMAPA ⁴ | KCHSC ⁵ | SETVI ⁶ | DIGSS ⁷ | SORVU ⁸ | Yield |
| | | | | | % | <i>б</i> ———— | | | Bu/A |
| Mesotrione/ | 2.7 qt | А | 99 | 99 | 100 | 100 | 97 | 100 | 138.6 |
| S-metolachlor/ | | | | | | | | | |
| Atrazine | | | | | | | | | |
| Atrazine | 0.75 qt | А | | | | | | | |
| Glyphosate+AMS | 28 oz | В | | | | | | | |
| Mesotrione/ | 1.5 qt | А | 99 | 99 | 100 | 99 | 99 | 100 | 131.7 |
| S-metolachlor/ | - | | | | | | | | |
| Atrazine | | | | | | | | | |
| Atrazine | 0.5 qt | А | | | | | | | |
| S-metolachlor/ | 1 | | | | | | | | |
| Glyphosate | 3.5 pt | В | | | | | | | |
| Atrazine | 0.5 qt | В | | | | | | | |
| NIS | 0.5% | В | | | | | | | |
| AMS | 2% | В | | | | | | | |
| Bicyclopyrone/ | 2.5 qt | А | 100 | 100 | 100 | 99 | 96 | 100 | 113.2 |
| Mesotrione/ | 1 | | | | | | | | |
| S-metolachlor/ | | | | | | | | | |
| Atrazine | | | | | | | | | |
| Atrazine | 0.65 qt | А | | | | | | | |
| Glyphosate+AMS | 28 oz | В | | | | | | | |
| Bicyclopyrone/ | 1.25 qt | А | 100 | 99 | 100 | 99 | 96 | 100 | 132.6 |
| Mesotrione/ | 1 | | | | | | | | |
| S-metolachlor/ | | | | | | | | | |
| Atrazine | | | | | | | | | |
| Atrazine | 0.35 qt | А | | | | | | | |
| Glyphosate+AMS | 28 oz | В | | | | | | | |
| Bicyclopyrone/ | 1.25 qt | В | | | | | | | |
| Mesotrione/ | .1. | | | | | | | | |
| S-metolachlor/ | | | | | | | | | |
| Atrazine | | | | | | | | | |
| Atrazine | 0.35 qt | В | | | | | | | |
| COC | 1% | В | | | | | | | |
| AMS | 2% | B | | | | | | | |
| Dimethenamid | 17.5 oz | A | 100 | 99 | 100 | 100 | 95 | 100 | 115.8 |

Table. Weed control with mesotrione, bicyclopyrone, saflufenacil, topramezone, and rimsulfuron in irrigated glyphosate-resistant corn.

| Atrazine | 1 qt | А | | | | | | | |
|-----------------|---------|---|-----|-----|-----|-----|----|-----|------|
| Glyphosate+AMS | 22 oz | В | | | | | | | |
| Topramezone | 0.75 oz | А | 100 | 93 | 96 | 100 | 93 | 100 | 139. |
| Glyphosate+AMS | 22 oz | В | | | | | | | |
| Dimethenamid | 17.5 oz | А | 100 | 100 | 100 | 100 | 97 | 100 | 110. |
| Topramezone | 0.75 oz | А | | | | | | | |
| Atrazine | 1 qt | А | | | | | | | |
| Glyphosate+AMS | 22 oz | В | | | | | | | |
| Pendimethalin | 1 qt | А | 100 | 99 | 100 | 100 | 96 | 100 | 137. |
| Saflufenacil | 2 oz | А | | | | | | | |
| Atrazine | 1 qt | А | | | | | | | |
| Topramezone | 0.5 oz | В | | | | | | | |
| Dimethenamid | 12 oz | В | | | | | | | |
| Atrazine | 0.5 qt | В | | | | | | | |
| Glyphosate+AMS | 22 oz | В | | | | | | | |
| MSO | 1% | В | | | | | | | |
| Saflufenacil/ | 10 oz | А | 100 | 95 | 100 | 99 | 93 | 100 | 145. |
| Dimethenamid | | | | | | | | | |
| Atrazine | 1 qt | А | | | | | | | |
| Topramezone | 0.5 oz | В | | | | | | | |
| Dimethenamid | 12 oz | В | | | | | | | |
| Atrazine | 0.5 qt | В | | | | | | | |
| Glyphosate+AMS | 22 oz | В | | | | | | | |
| MSO | 1% | В | | | | | | | |
| Thiencarbazone/ | 3.3 oz | А | 99 | 96 | 100 | 98 | 96 | 100 | 136. |
| Isoxaflutole | | | | | | | | | |
| Atrazine | 1 qt | А | | | | | | | |
| Tembotrione | 2 oz | В | | | | | | | |
| Atrazine | 0.5 qt | В | | | | | | | |
| Glyphosate+AMS | 22 oz | В | | | | | | | |
| MSO | 1% | В | | | | | | | |
| Pyroxasulfone | 2 oz | А | 100 | 99 | 99 | 100 | 97 | 100 | 134. |
| Saflufenacil | 2 oz | А | | | | | | | |
| Atrazine | 1 qt | А | | | | | | | |
| Topramezone | 0.5 oz | В | | | | | | | |
| Dimethenamid | 12 oz | В | | | | | | | |
| Atrazine | 0.5 qt | В | | | | | | | |
| Glyphosate+AMS | 22 oz | В | | | | | | | |
| MSO | 1% | В | | | | | | | |
| Isoxaflutole | 3 oz | А | 100 | 98 | 100 | 99 | 94 | 100 | 136. |

| Atrazine | 1 qt | А | | | | | | | |
|-------------------|---------|---|-----|-----|-----|-----|-----|-----|-------|
| Tembotrione | 2 oz | В | | | | | | | |
| Atrazine | 0.5 qt | В | | | | | | | |
| Glyphosate+AMS | 22 oz | В | | | | | | | |
| MSO | 1% | В | | | | | | | |
| Saflufenacil/ | 10 oz | А | 100 | 95 | 100 | 100 | 91 | 100 | 139.8 |
| Dimethenamid | | | | | | | | | |
| Atrazine | 1 qt | А | | | | | | | |
| Topramezone | 0.75 oz | В | | | | | | | |
| Pendimethalin | 1 qt | В | | | | | | | |
| Atrazine | 0.5 qt | В | | | | | | | |
| Glyphosate+AMS | 22 oz | В | | | | | | | |
| MŠO | 1% | В | | | | | | | |
| Rimsulfuron | 1 oz | А | 100 | 95 | 100 | 96 | 95 | 100 | 132.6 |
| Mesotrione | 5 oz | А | | | | | | | |
| Atrazine | 1 qt | А | | | | | | | |
| Glyphosate+AMS | 22 oz | В | | | | | | | |
| Glyphosate+AMS | 22 oz | В | 98 | 75 | 100 | 100 | 85 | 100 | 140.1 |
| Untreated control | | | 0 | 0 | 0 | 0 | 0 | 0 | 64.7 |
| LSD@ 5%= | | | 2.4 | 4.2 | 1.9 | 2.9 | 3.0 | 4.1 | 26.3 |
| | | | | | | | | | |

 LSD = 3/0 2.4
 4.2
 1.9
 2.9
 3.0

 ¹ AMS is ammonium sulfate at 2% w/v, NIS is nonionic surfactant, COC is crop oil concentrate, and MSO is methylated seed oil.
 ² A is preemergence, B is postemergence.

 ³ Russian thistle.
 ³ Russian thistle.
 ³ Russian thistle.

⁴ Palmer amaranth.

⁵ Kochia.

⁶ Green foxtail.

⁷ Crabgrass.
⁸ Shattercane.

Sequential treatments of rimsulfuron, mesotrione, thifensulfuron, isoxaflutole, and glyphosate mixtures for weed control in irrigated corn. Randall S. Currie and Patrick W. Geier. (K-State Southwest Research-Extension Center, 4500 E. Mary Street, Garden City, KS 67846) Broadleaf and grass weed control was evaluated in irrigated corn at the Kansas State University Southwest Research-Extension Center in Garden City, KS. Glyphosate-resistant corn was planted on April 24, 2014, with preemergence herbicides applied the following day. Air temperature, soil temperature, wind speed, relative humidity and soil moisture conditions were 79 F, 48 F, 5 mph, 17%, and good, respectively, at the time of preemergence applications. Soil was a Ulysses silt loam with 1.4% organic matter, pH of 8.0, and cation exchange capacity of 18.4. Preemergence herbicides were applied with a tractor-mounted, CO₂pressurized sprayer calibrated to deliver 20 gal/A at 30 psi and 4.1 mph. Plots were 10 by 35 feet arraigned in a randomized complete block with four replications. Postemergence herbicides were applied June 6, 2014 using a CO₂-pressurized backpack sprayer delivering 20 gpa, at 27 psi and 3.0 mph. Air temperature, soil temperature, wind speed, relative humidity and soil moisture conditions were 77 F, 60 F, 10 mph, 46%, and good, respectively, at the time of postemergence applications. Weed control was visually estimated 101 days after planting (100 days after preemergence applications and 57 days after postemergence treatments). Yields were determined October 27, 2014 by harvesting the center two rows of each plot and adjusting the grain to 15.5% moisture. No treatment with less than 1.5 lb/A atrazine provided commercially acceptable Palmer amaranth control. The best level of Palmer amaranth control was produced by treatments that had good preemergence control augmented by a postemergence application with two or more modes of action that contained 0.5 lb/A atrazine. All treatments provided excellent kochia control. The best Russian thistle treatments provided from 77 to 88% control. The best foxtail or crabgrass treatments provided from 91 to 94% control. Excellent shattercane control was achieved by combinations of preemergence treatments followed by a postemergence treatment.

| | | _ | 101 Days after planting | | | | | | | |
|------------------------|---------|--------|-------------------------|--------------------|--------------------|--------------------|--------------------|--------------------|-------|--|
| Herbicide ¹ | Rate | Timing | AMAPA ² | KCHSC ³ | SASKR ⁴ | SETVI ⁵ | DIGSS ⁶ | SORVU ⁷ | Yield | |
| | | | | | | % | | | Bu/A | |
| Untreated | | | 0 | 0 | 0 | 0 | 0 | 0 | 55.4 | |
| Rimsulfuron | 1 oz | А | 98 | 98 | 70 | 91 | 89 | 96 | 113.6 | |
| Mesotrione | 5 oz | А | | | | | | | | |
| S-metolachlor | 1 pt | А | | | | | | | | |
| Glyphosate+AMS | 32 oz | А | | | | | | | | |
| Atrazine | 1.5 qt | В | | | | | | | | |
| Glyphosate+AMS | 32 oz | В | | | | | | | | |
| Rimsulfuron | 1 oz | А | 100 | 99 | 75 | 90 | 91 | 93 | 106.1 | |
| Mesotrione | 5 oz | А | | | | | | | | |
| S-metolachlor | 1 pt | А | | | | | | | | |
| Glyphosate+AMS | 32 oz | А | | | | | | | | |
| Rimsulfuron | 1.2 oz | В | | | | | | | | |
| Mesotrione | 2.5 oz | В | | | | | | | | |
| Isoxadifen | 0.3 oz | В | | | | | | | | |
| Atrazine | 1.5 qt | В | | | | | | | | |
| Glyphosate+AMS | 32 oz | В | | | | | | | | |
| Rimsulfuron | 1 oz | А | 98 | 100 | 78 | 95 | 93 | 100 | 101.4 | |
| Mesotrione | 5 oz | А | | | | | | | | |
| S-metolachlor | 1 pt | А | | | | | | | | |
| Glyphosate+AMS | 32 oz | А | | | | | | | | |
| Rimsulfuron | 0.92 oz | В | | | | | | | | |
| Thifensulfuron | 0.1 oz | В | | | | | | | | |
| Isoxadifen | 0.23 oz | В | | | | | | | | |
| Atrazine | 1.5 qt | В | | | | | | | | |
| Glyphosate+AMS | 32 oz | В | | | | | | | | |
| Rimsulfuron | 1 oz | А | 92 | 100 | 78 | 89 | 91 | 100 | 113.4 | |
| Mesotrione | 5 oz | А | | | | | | | | |
| S-metolachlor/atrazine | 1.5 pt | А | | | | | | | | |
| Glyphosate+AMS | 32 oz | А | | | | | | | | |
| Atrazine | 1.5 qt | В | | | | | | | | |
| Glyphosate+AMS | 32 oz | В | | | | | | | | |
| Rimsulfuron | 1 oz | А | 94 | 100 | 80 | 95 | 94 | 100 | 108.0 | |
| Mesotrione | 5 oz | А | | | | | | | | |
| S-metolachlor/atrazine | 1.5 pt | А | | | | | | | | |
| Glyphosate+AMS | 32 oz | А | | | | | | | | |

Table. Weed control in irrigated glyphosate-resistant corn with tank mixtures of rimsulfuron, mesotrione, thifensulfuron, atrazine, isoxaflutole, *S*-metolachlor, and pendimethalin.

| Rimsulfuron | 1.2 oz | В | | | | | | | |
|-------------------------------------|------------------|------|----|-----|----|----|----|-----|-------|
| Mesotrione | 2.5 oz | В | | | | | | | |
| Isoxadifen | 0.3 oz | В | | | | | | | |
| Atrazine | 1.5 qt | В | | | | | | | |
| Glyphosate+AMS | 32 oz | В | | | | | | | |
| Rimsulfuron | 1 oz | А | 91 | 100 | 84 | 86 | 91 | 100 | 109.6 |
| Mesotrione | 5 oz | А | | | | | | | |
| S-metolachlor/atrazine | 1.5 pt | А | | | | | | | |
| Glyphosate+AMS | 32 oz | А | | | | | | | |
| Rimsulfuron | 0.92 oz | В | | | | | | | |
| Thifensulfuron | 0.1 oz | В | | | | | | | |
| Isoxadifen | 0.23 oz | В | | | | | | | |
| Atrazine | 1.5 qt | В | | | | | | | |
| Glyphosate+AMS | 32 oz | В | | | | | | | |
| Mesotrione/ | 3 qt | А | 98 | 100 | 86 | 91 | 94 | 100 | 120.1 |
| S-metolachlor/atrazine | - | | | | | | | | |
| Glyphosate+AMS | 32 oz | А | | | | | | | |
| Atrazine | 1.5 qt | В | | | | | | | |
| Glyphosate+AMS | 32 oz | В | | | | | | | |
| Isoxaflutole | 1 oz | А | 85 | 100 | 68 | 58 | 70 | 58 | 72.9 |
| Atrazine | 1 qt | А | | | | | | | |
| Glyphosate+AMS | 32 oz | А | | | | | | | |
| Isoxaflutole | 1 oz | А | 86 | 100 | 88 | 88 | 75 | 94 | 111.1 |
| Atrazine | 1 qt | А | | | | | | | |
| Glyphosate+AMS | 32 oz | А | | | | | | | |
| S-metolachlor | 2 pt | В | | | | | | | |
| Glyphosate+AMS | 32 oz | В | | | | | | | |
| Isoxaflutole | 1 oz | А | 85 | 100 | 78 | 80 | 73 | 88 | 104.4 |
| Atrazine | 1 qt | А | | | | | | | |
| Glyphosate+AMS | 32 oz | А | | | | | | | |
| Pendimethalin | 2 pt | В | | | | | | | |
| Glyphosate+AMS | 32 oz | В | | | | | | | |
| LSD @ 5%= | | | 7 | 3 | 11 | 6 | 4 | 5 | 11.7 |
| ¹ AMS is ammonium sulfat | to at 1 5 to 2 (| 1h/A | | | | | | | |

¹ AMS is ammonium sulfate at 1.5 to 2.0 lb/A. ² Palmer amaranth.

³ Kochia.

⁴ Russian thistle.
⁵ Green foxtail.

⁶ Crabgrass.
⁷ Shattercane.

Fallow weed control with preemergence tank mixes of saflufenacil, pyroxasulfone, metribuzin, dicamba, atrazine, isoxaflutole, and thiencarbazone. Randall S. Currie and Patrick W. Geier. (K-State Southwest Research-Extension Center, 4500 E. Mary Street, Garden City, KS 67846) Broadleaf weed control was evaluated with preemergence herbicides applied at the Kansas State University Southwest Research-Extension Center in Garden City, KS. Applications were made March 14, 2014. Air temperature, soil temperature, wind speed, relative humidity and soil moisture conditions were 72 F, 32 F, 5 mph, 12%, and dry, respectively. Soil was a Ulysses silt loam with 1.4% organic matter, pH of 8.0, and cation exchange capacity of 18.4. Herbicides were applied with a tractor-mounted, CO₂-pressurized sprayer calibrated to deliver 20 gal/A at 30 psi and 4.1 mph. Plots were 10 by 35 feet arraigned in a randomized complete block with four replications. Weed control was visually determined 53 and 143 days after treatment (DAT). With the exception of the tankmix of saflufenacil and metribuzin all other tankmixes that provided 100% kochia control 53 DAT were three way tankmixes of a trazine herbicide plus dicamba and isoxaflutole or pyroxasulfone. Only two tankmixes provided 98% kochia control 143 DAT. These were also three way tank mixes of these chemistries. These combinations of isoxaflutole and metribuzin were needed to provide greater than 93% control of Russian thistle 143 DAT. No tankmix provided good control of Palmer amaranth 143 DAT. However, tankmixes of Saflufenacil, metribuzin and pyroxasulfone provided 84% control 143 DAT. This might provide a foundation for a subsequent postemergence application in a two pass weed control program.

| | | | after treatment | 143 Days after treatment | | | |
|----------------|--------|--------|-----------------|--------------------------|-----------------|-----------------|--|
| Herbicide | Rate | Kochia | Russian thistle | Kochia | Russian thistle | Palmer amarantl | |
| | (oz/A) | | - % | | % | | |
| Saflufenacil/ | 2 | 98 | 96 | 83 | 70 | 50 | |
| Imazethapyr | | | | | | | |
| Pyroxasulfone | 2 | | | | | | |
| Metribuzin | 5 | | | | | | |
| Dicamba | 8 | 100 | 100 | 86 | 65 | 79 | |
| Pyroxasulfone | 2.5 | | | | | | |
| Metribuzin | 5 | | | | | | |
| Saflufenacil | 2 | 98 | 100 | 80 | 60 | 47 | |
| Atrazine | 24 | | | | | | |
| Saflufenacil | 2 | 100 | 98 | 68 | 65 | 55 | |
| Metribuzin | 5 | | | | | | |
| Saflufenacil | 2 | 97 | 100 | 80 | 68 | 29 | |
| Dicamba | 8 | | | | | | |
| Atrazine | 24 | | | | | | |
| Saflufenacil | 2 | 93 | 96 | 84 | 73 | 84 | |
| Metribuzin | 5 | | | | | | |
| Pyroxasulfone | 2.5 | | | | | | |
| Isoxaflutole | 3 | 96 | 100 | 85 | 90 | 29 | |
| Metribuzin | 8 | | | | | | |
| Isoxaflutole | 2 | 98 | 100 | 88 | 93 | 32 | |
| Metribuzin | 5.4 | | | | | | |
| Isoxaflutole | 1.5 | 93 | 100 | 76 | 79 | 61 | |
| Metribuzin | 4 | 20 | 100 | | | 01 | |
| Isoxaflutole | 3 | 100 | 100 | 98 | 93 | 25 | |
| Metribuzin | 8 | 100 | 100 | 20 | 75 | 20 | |
| Dicamba | 12 | | | | | | |
| Isoxaflutole | 1.5 | 100 | 100 | 78 | 83 | 16 | |
| Metribuzin | 4 | 100 | 100 | | 00 | 10 | |
| Dicamba | 12 | | | | | | |
| Isoxaflutole | 3 | 98 | 100 | 89 | 89 | 42 | |
| Metribuzin | 8 | 20 | 100 | 07 | 07 | 12 | |
| Idosulfuron/ | 0.5 | | | | | | |
| Thiencarbazone | 0.0 | | | | | | |
| Isoxaflutole | 1.5 | 95 | 99 | 84 | 84 | 30 | |
| Metribuzin | 4 | 20 | | 01 | 01 | 50 | |
| Idosulfuron/ | 0.5 | | | | | | |
| iuosunuion/ | 0.5 | | | | | | |

Table. Weed control in fallow with pyroxasulfone, metribuzin, saflufenacil, isoxaflutole, dicamba, thiencarbazone, and atrazine.

| Thiencarbazone | | | | | | |
|-------------------|-----|-----|-----|------|------|------|
| Thiencarbazone/ | 3.5 | 96 | 100 | 91 | 83 | 34 |
| Isoxaflutole | | | | | | |
| Metribuzin | 8 | | | | | |
| Thiencarbazone/ | 3.5 | 98 | 100 | 93 | 91 | 34 |
| Isoxaflutole | | | | | | |
| Metribuzin | 8 | | | | | |
| Dicamba | 12 | | | | | |
| Thiencarbazone/ | 3.5 | 99 | 98 | 86 | 80 | 34 |
| Isoxaflutole | | | | | | |
| Atrazine | 16 | | | | | |
| Thiencarbazone/ | 3.5 | 100 | 100 | 98 | 95 | 24 |
| Isoxaflutole | | | | | | |
| Atrazine | 16 | | | | | |
| Dicamba | 16 | | | | | |
| Atrazine | 16 | 98 | 99 | 93 | 83 | 31 |
| Dicamba | 16 | | | | | |
| Untreated control | | 0 | 0 | 0 | 0 | 0 |
| LSD @ 5%= | | 6.7 | 3.4 | 11.6 | 12.5 | 18.1 |

Crop tolerance to fall herbicide applications in established perennial ryegrass grown for seed. Daniel W. Curtis, Kyle C. Roerig, Andrew G. Hulting and Carol A. Mallory-Smith. (Department of Crop and Soil Science, Oregon State University, Corvallis, OR 97331) A study was conducted in established perennial ryegrass grown for seed that had one previous harvest with the objective of determining yield responses to fall applications of preemergence herbicides. Plots were 8 x 36 ft arranged in a randomized complete block design with four replications. Perennial ryegrass had been carbon seeded in 12 inch rows on October 8, 2012. One lb ai of diuron was then applied on October 9, 2012. The plot area was swathed on July 10, 2013 and seed was thrashed and collected on August 2, 2013. Fifteen treatments consisting of fourteen herbicides or combinations of herbicides were applied on October 2, 2013. A second series of herbicide applications was made on November 15, 2013. Application information and soil data are summarized in Table 1. Herbicide treatments were applied with a compressed air pressurized boom mounted on a unicycle frame calibrated to deliver 20 gpa at 20 psi. Injury to the perennial ryegrass and percent control of volunteer perennial ryegrass seedlings (weed) were evaluated visually on May 9, 2014. The perennial ryegrass was swathed on July 3, 2014 and seed thrashed with a small plot combine on July 16, 2014. Seed was then cleaned with a Clipper cleaner and yields quantified (Table 2).

| Table 1. Application information and soil data, Hyslop Research Farm, Corvallis, OR | | | | | | | | | | |
|---|--------------------------|--|--|--|--|--|--|--|--|--|
| Application date October 2, 2013 | November 15, 2013 | | | | | | | | | |
| Crop growth stage Dormant, 4 inches | all 4 inches tall | | | | | | | | | |
| Sprout growth stage $1-2$ leaf | 1-3 leaf | | | | | | | | | |
| Air temperature (F) 46 | 45 | | | | | | | | | |
| Relative Humidity (%) 90 | 100 | | | | | | | | | |
| Wind (mph, direction) 1, N | 1, SSE | | | | | | | | | |
| Cloud cover (%) 100 | 100 | | | | | | | | | |
| First rainfall (inches) October 2, 0.14 inc | November 15, 0.05 inches | | | | | | | | | |
| Soil temperature at 2 inches (F) 48 | 44 | | | | | | | | | |
| Soil pH | 5.7 | | | | | | | | | |
| Soil OM (%) | 2.83 | | | | | | | | | |
| Soil CEC (meq/100g) | 14.9 | | | | | | | | | |
| Soil Texture | silty clay loam | | | | | | | | | |

Yields in the untreated check treatment and the oxyfluorfen treatment were reduced by uncontrolled volunteer crop seedlings. Yields for the flufenacet/metribuzin treatment which is registered in grasses grown for seed are comparable to the yields from the pyroxasulfone/flumioxazin treatments. Flufenacet/metribuzin + oxyfluorfen is an industry standard practice for the control of annual bluegrass and volunteer crop seedlings. The addition of diuron to flufenacet/metribuzin and pyroxasulfone/flumioxazin resulted in vield increases compared with those herbicides applied alone. The sequential treatments applied in November provided an additional increase in yields. Pyroxasulfone/flumioxazin is in the IR-4 project for registration in grasses grown for seed. Indaziflam also provided equivalent control and yields to flufenacet/metribuzin and would add a new mode of action to the grass seed cropping system if registered.

| | | Volunteer | Crop | Clean seed |
|--|--------------|------------------------|--------|------------|
| Treatment | Rate | seedlings | injury | Yield |
| | lb ai/A | % control ¹ | -%- | lb/A |
| Untreated check | 0 | 0 | 0 | 631 |
| Flufenacet/metribuzin | 0.425 | 93 | 0 | 789 |
| Diuron | 2 | 95 | 0 | 760 |
| Oxyfluorfen | 0.06 | 10 | 0 | 650 |
| Indaziflam | 0.02 | 93 | 9 | 788 |
| Flufenacet/metribuzin + diuron | 0.425 + 2 | 98 | 3 | 854 |
| Flufenacet/metribuzin + oxyfluorfen | 0.425 + 0.07 | 93 | 0 | 783 |
| Pyroxasulfone/flumioxazin | 0.095 | 93 | 0 | 790 |
| Pyroxasulfone/flumioxazin | 0.143 | 93 | 0 | 787 |
| Pyroxasulfone/flumioxazin + diuron | 0.143 + 2 | 100 | 3 | 856 |
| Pyroxasulfone/flumioxazin + oxyfluorfen | 0.143 + 0.07 | 99 | 3 | 786 |
| Flufenacet/metribuzin + diuron fb ² | 0.425 + 2 | 100 | 3 | 931 |
| dimethenamid-P | 0.98 | | | |
| Flufenacet/metribuzin + diuron fb | 0.425 + 2 | 100 | 5 | 973 |
| metolachlor | 0.95 | | | |
| Flufenacet/metribuzin + diuron fb | 0.425 + 2 | 100 | 5 | 916 |
| pyroxasulfone/flumioxazin | 0.143 | | | |
| Pyroxasulfone/flumioxazin +diuron fb | 0.143 + 2 | 100 | 8 | 932 |
| flufenacet/metribuzin | 0.425 | | | |
| LSD ($P = 0.05$) | | 11 | 5 | 117 |
| CV | | 9 | 143 | 10 |

 Table 2. Control of volunteer crop seedlings and grass seed yields with fall herbicide treatments in established perennial ryegrass grown for seed, 2013-2014.

¹% control and crop injury evaluated May 9, 2014. ² Abbreviations: fb, (followed by). Application made on November 15, 2013.

Palmer amaranth control and sorghum response to pyrasulfotole/bromoxynil tank mixtures. Randall S. Currie and Patrick W. Geier. (K-State Research and Extension Center, 4500 E. Mary Street, Garden City, KS 67846) An experiment conducted at the Kansas State University Southwest Research-Extension Center in Garden City, KS examined crop tolerance and Palmer amaranth control with pyrasulfotole/bromoxynil plus atrazine and other tank mix partners in irrigated grain sorghum. Grain sorghum was planted June 16, 2014. All herbicides were applied postemergence on July 11, 2014 when sorghum was 6 to 8 inches tall and Palmer amaranth was 1 to 5 inches tall. Treatments were applied using a CO₂-pressurized, backpack sprayer delivering 20 gpa at 3.0 mph and 27 psi. Soil was a Ulysses silt loam with 1.4% organic matter, pH of 8.0, and cation exchange capacity of 18.4. Plots were 10 by 35 feet, and arraigned as a randomized complete block replicated four times. Sorghum injury was visually determined on July 14 and July 31, 2014 (3 and 20 days after treatment). Visual weed control ratings were taken on July 31 and August 17, 2014, which was 20 and 37 days after treatment, respectively. Grain yields on were determined on November 18, 2014 by harvesting the center two rows of each plot and adjusting the weights to 14% moisture. Although pyrasulfotole and bromoxynil treatments caused significant chlorosis 28 DAP, by 45 DAP the sorghum recovered fully. All tankmixes of pyrasulfotole and bromoxynil provided good Palmer amaranth control at all rating dates. Fluroxypyr and bromoxynil provided poor Palmer amaranth control at all rating dates. All tankmixes of pyrasulfotole and bromoxynil significantly elevated yield compared to the untreated controls or fluroxypyr treatments.

| | | Sorg | hum | Palmer a | maranth | |
|------------------------|------|---------------------|--------|----------|---------|-------|
| | | Chlorosis | Injury | Con | trol | |
| Herbicide ¹ | Rate | 28 DAP ² | 45 DAP | 45 DAP | 59 DAP | Yield |
| | oz/A | % |) ——— | % | ó ——— | Bu/A |
| Pyrasulfotole/ | 13 | 21 | 0 | 100 | 99 | 52.4 |
| Bromoxynil | | | | | | |
| Atrazine | 16 | | | | | |
| Pyrasulfotole/ | 16 | 24 | 0 | 96 | 94 | 48.5 |
| Bromoxynil | | | | | | |
| Atrazine | 16 | | | | | |
| Pyrasulfotole/ | 13 | 23 | 0 | 100 | 96 | 44.3 |
| Bromoxynil | | | | | | |
| Atrazine | 16 | | | | | |
| 2,4-D ester | 4 | | | | | |
| Pyrasulfotole/ | 13 | 23 | 0 | 99 | 99 | 37.1 |
| Bromoxynil | | | | | | |
| Atrazine | 16 | | | | | |
| Dicamba | 4 | | | | | |
| Pyrasulfotole/ | 13 | 21 | 0 | 99 | 95 | 58.2 |
| Bromoxynil | | | | | | |
| Atrazine | 16 | | | | | |
| Fluroxypyr | 3 | | | | | |
| Fluroxypyr/ | 14 | 9 | 0 | 50 | 43 | 7.6 |
| Bromoxynil | | | | | | |
| Untreated control | | 0 | 0 | 0 | 0 | 4.2 |
| LSD @ 5%= | | 3.8 | ns | 6.7 | 5.3 | 27.8 |

Table. Palmer amaranth control with and crop response to pyrasulfotole/bromoxynil tank mixtures in grain sorghum.

¹ All pyrasulfotole/bromoxynil treatments included ammonium sulfate at 1 lb/A plus nonionic surfactant at 0.25% v/v.

² Days after planting.

Weed control and crop tolerance in acetolactase-synthase tolerant grain sorghum with liquid nicosulfuron tank mixtures. Randall S. Currie and Patrick W. Geier. (K-State Research and Extension Center, 4500 E. Mary Street, Garden City, KS 67846) An experiment conducted at the Kansas State University Southwest Research-Extension Center in Garden City, KS examined crop tolerance and weed control with liquid nicosulfuron tank mixtures as either stand-alone or sequential treatments in irrigated acetolactase synthase (ALS) tolerant irrigated grain sorghum. Sorghum was planted June 19, 2014, and preemergence herbicides were applied the following day (Table 1). Early postemergence (stand-alone) and postemergence (sequential) treatments were applied on July 11 and July 28, 2014 respectively. All herbicides were applied with a CO₂-pressurized, backpack sprayer delivering 20 gpa at 3.0 mph and 27 psi. Soil was a Ulysses silt loam with 1.4% organic matter, pH of 8.0, and cation exchange capacity of 18.4. Plots were 10 by 35 feet arraigned in a randomized complete block with four replications. Sorghum injury was evaluated July 14 (3 days after early postemergence treatments) and August 1, 2014 (4 days after postemergence treatments). Weed control was determined visually on August 20 2014, which was 1, 40, and 23 days after preemergence, early postemergence and postemergence applications, respectively. Grain yields were not determined. Although preemergence applications of S-metolachlor and atrazine provided excellent green foxtail control, it did not provide commercially acceptable levels of Palmer amaranth or crabgrass control (Table 2). All postemergence tankmixes of nicosulfuron raised the level of control achieved by the preemergence applications of S-metolachlor and atrazine to greater than 93% for these species. With the exception of the pyrasulfotole tank mix which provided excellent Palmer amaranth control, no total postemergence program provided greater than 86, 73 or 88% control of Palmer amaranth, crabgrass or green foxtail, respectively. Weed pressure of these species was extreme. Under conditions of extreme weed pressure it is clear that a foundation treatment of S-metolachlor and atrazine followed by a postemergence application would be needed for commercially acceptable levels of weed control. All treatments provided 100% control of shattercane seeded across the entire plot area.

Table 1. Application information.

| Application timing | Preemergence | Early postemergence | Postemergence |
|-----------------------|---------------|---------------------|---------------|
| Application date | June 20, 2014 | July 11, 2014 | July 28, 2014 |
| Air temperature (F) | 70 | 87 | 82 |
| Relative humidity (%) | 70 | 33 | 51 |
| Soil temperature (F) | 58 | 59 | 60 |
| Wind speed (mph) | 5 | 5 | 6 |
| Wind direction | South | South Southwest | Southeast |
| Soil moisture | Fair | Good | Good |

| • | | • | | Sorghum injur | | | Weed Control | |
|--------------------------|---------|---------------------|--------------------|---------------|-------------|-----------------|--------------|---------------|
| | | | 25 DAP^3 | 25 DAP | 43 DAP | | 62 DAP | |
| Herbicide ¹ | Rate | Timing ² | Epinasty | Chlorosis | Epinasty | Palmer amaranth | Crabgrass | Green foxtail |
| | | | | | - % | % | | % |
| | | | | | | | | |
| Untreated control | | | 0 | 0 | 0 | 0 | 0 | 0 |
| S-metolachlor/atrazine | 1.6 qt | А | 0 | 0 | 0 | 68 | 83 | 100 |
| S-metolachlor/atrazine | 1.6 qt | А | 0 | 0 | 14 | 100 | 93 | 100 |
| Nicosulfuron | 12 oz | С | | | | | | |
| Atrazine | 13 oz | С | | | | | | |
| 2,4-D ester | 8 oz | С | | | | | | |
| S-metolachlor/atrazine | 1.6 qt | А | 0 | 0 | 0 | 100 | 94 | 100 |
| Nicosulfuron | 12 oz | С | | | | | | |
| Atrazine | 13 oz | С | | | | | | |
| Pyrasulfotole/bromoxynil | 13 oz | С | | | | | | |
| S-metolachlor/atrazine | 1.6 qt | А | 0 | 0 | 15 | 100 | 93 | 100 |
| Nicosulfuron | 12 oz | С | | | | | | |
| Atrazine | 13 oz | С | | | | | | |
| Dicamba | 8 oz | С | | | | | | |
| Nicosulfuron | 12 oz | В | 10 | 24 | 0 | 70 | 80 | 88 |
| Atrazine | 13 oz | В | | | | | | |
| Nicosulfuron | 12 oz | В | 7 | 28 | 0 | 100 | 65 | 85 |
| Atrazine | 13 oz | B | | | | | | |
| Pyrasulfotole/bromoxynil | 13 0z | В | | | | | | |
| Nicosulfuron | 12 oz | В | 30 | 25 | 0 | 86 | 63 | 83 |
| Atrazine | 13 oz | B | | | - | | | |
| Dicamba | 8 oz | B | | | | | | |
| Nicosulfuron | 12 oz | B | 24 | 23 | 0 | 73 | 73 | 88 |
| Atrazine | 12 oz | B | - · | | Ŭ | | | |
| 2,4-D ester | 8 oz | B | | | | | | |
| Nicosulfuron | 12 oz | B | 24 | 24 | 2 | 74 | 68 | 83 |
| Atrazine | 12 oz | B | 2. | 2. | - | <i>,</i> , | 00 | 05 |
| Metsulfuron | 0.05 oz | B | | | | | | |
| 2,4-D ester | 8 oz | B | | | | | | |
| LSD @ 5%= | 0.02 | <u> </u> | 2.7 | 2.9 | 4.6 | 7.8 | 4.9 | 4.8 |
| LSD @ 570= | | | 2.1 | 2.) | T. U | 7.0 | т./ | 0 |

Table 2. Crop tolerance and weed control with liquid nicosulfuron, atrazine, pyrasulfotole, dicamba, and 2,4-D tank mixtures in ALS-tolerant grain sorghum.

¹ All early postemergence and postemergence herbicides included crop oil concentrate 1% v/v and ammonium sulfate at 2 lb/A. ² A is preemergence, B is early postemergence, C is postemergence. ³ Days after planting.

<u>Comparison of wild oat and broadleaf herbicides in irrigated spring wheat</u>. Kyle G. Frandsen, Don W. Morishita, Kelli M. Belmont. (Kimberly Research and Extension Center, University of Idaho, Kimberly, ID 83341). A study was conducted at the University of Idaho Research and Extension Center near Kimberly, Idaho to determine the effectiveness of various herbicides in controlling wild oat and broadleaf weeds in spring wheat. 'Pettit' spring wheat was planted March 21, 2014, at 100 lb/A. Experimental design was a randomized complete block with four replications and individual plots were 10 by 30 ft. Soil type was a Portneuf silt loam (20% sand, 71% silt, and 9% clay) with a pH of 8.1, 1.5% organic matter, and CEC of 17-meq/100 g soil. Herbicides were applied on May 8 with a CO₂-pressurized bicycle-wheel sprayer using 11001 flat fan nozzles calibrated to deliver 10 GPA at 20 PSI and 3 MPH. Environmental conditions at application were as follows: air temperature 51 F, soil temperature 52 F, relative humidity 53%, wind speed 2 MPH, and 10% cloud cover. Green foxtail, wild oat kochia, common lambsquarters and Russian thistle densities averaged 21, 5, 4, 75 and 1 plants/ft², respectively. Application began at 8:40 a.m. Crop injury and weed control was evaluated visually 50 days after application (DAA) on June 27. Grain was harvested August 19 with a small-plot combine.

Little or no crop injury (0 to 1%) was recorded for all treatments. Common lambsquarters control ranged from 56 to 94%. However, there was a great deal of variation between replications leaving only few statistical differences between treatments. Pinoxaden/fluroxypyr + thifensulfuron/tribenuron + MCPA LVE and Pinoxaden + thifensulfuron/tribenuron were among the treatments with the best control, a5 94 and 93%, respectively. Kochia control was good for all treatments ranging from 89 to 95%, except two treatments- pinoxaden/fluroxypyr + bromoxynil/MCPA and pinoxaden + thifensulfuron/tribenuron, which only had 65 and 34%, respectively. Russian thistle control was excellent for all treatments, ranging from 94 to 99%, with no differences among treatments. Wild oat control was excellent averaging 98 to 99% control for all treatments except those containing florasulam/pyroxsulam/fluroxypyr. For those two treatments wild oat control ranged from 46 to 54%. None of the treatments controlled green foxtail which ranged from 0 to 18%. However, poor green foxtail control may have been due to late emerging plants that emerged after unusual summer rains and likely were not competitive in the maturing grain. Therefore, it is possible that lack of green foxtail control did not significantly affect grain yield for the treatments. Due to a fertilizer misapplication error, the wheat in this study did not receive the recommended nitrogen rate. Consequently, all yields were below the area average. Grain yield for all herbicide treatments ranged from 74 to 98 bu/A and the untreated control yielded 59 bu/A. The two treatments containing florasulam/pyroxsulam/fluroxypyr both had yields averaging 75 bu/A that were statistically lower than other higher yielding herbicide treatments. This is likely due to the poor wild oat control associated with these treatments creating competition for available resources, thus reducing yield. Those treatments not containing florasulam/pyroxsulam/fluroxypyr had yields ranging from 85 to 99 bu/A.

| | | | | | | Weed Control ² | | | |
|------------------------------|------------------|------|-------------|--------|-------|---------------------------|-------|--------------|--------|
| | Applicatio | n | Crop injury | CHEAL | KCHSC | <u>SASKR</u> | AVEFA | <u>SETVI</u> | Grain |
| Treatment ³ | rate | date | 6/27 | 6/27 | 6/27 | 6/27 | 6/27 | 6/27 | Yield |
| | lb ae/a | | | | 9 | 6 | | | bu/A |
| Untreated Control | | | - | - | - | - | - | - | 59 d |
| A19278 + | 0.19 | 5/8 | 0 b | 61 cd | 89 a | 99 a | 99 a | 5 a | 85 abc |
| pinoxaden + | 0.054 | | | | | | | | |
| A20916A | 0.197 % v/v | | | | | | | | |
| A19278 + | 0.19 | 5/8 | 0 b | 56 d | 95a | 97 a | 98 a | 3 a | 99 a |
| pinoxaden/fluroxypyr + | 0.147 | | | | | | | | |
| A20916A | 0.197 % v/v | | | | | | | | |
| Flrsulm/pyrxsulm/flurxypyr · | +0.191 | 5/8 | 0 b | 84 abc | 90 a | 94 a | 46 b | 0 a | 76 bcd |
| MCPA LVE | 0.231 | | | | | | | | |
| Flrsulm/pyrxsulm/flurxypyr · | +0.191 | 5/8 | 1 a | 89 ab | 94 a | 96 a | 54 b | 0 a | 74 cd |
| MCPA LVE + | 0.231 | | | | | | | | |
| AMS | 2.5 lb ai/100 ga | 1 | | | | | | | |
| Pinoxaden/fluroxypyr+ | 0.135 | 5/8 | 1 a | 94 a | 95 a | 99 a | 98 a | 18 a | 95 ab |
| thifensulfuron/tribenuron | 0.0125 lb ai/a | | | | | | | | |
| MCPA LVE | 0.231 | | | | | | | | |
| pinoxaden /fluroxypyr+ | 0.135 | 5/8 | 0 b | 71 bcd | 65 b | 97 a | 98 a | 6 а | 95 ab |
| Bromoxynil/MCPA | 0.375 | | | | | | | | |
| Pinoxaden | 0.054 lb ai/a | 5/8 | 0 b | 93 a | 34 c | 95 a | 99 a | 18 a | 91 abc |
| thifensulfuron/tribenuron | 0.0125 lb ai/a | | | | | | | | |
| MCPA LVE | 0.231 | | | | | | | | |
| Axial XL + | 0.054 lb ai/a | 5/8 | 0 b | 83 abc | 94 a | 97 a | 99 a | 3 a | 98 a |
| bromoxynil/ pyrasulfotole | 0.217 lb ai/a | | | | | | | | |
| Pinoxaden + | 0.054 lb ai/a | 5/8 | 0 b | 77 a-d | 90 a | 96 a | 99 a | 10 a | 98 a |
| bromoxynil/ pyrasulfotole | 0.241 lb ai/a | | | | | | | | |

Table 2. Comparison of wild oat and broadleaf herbicides in irrigated spring wheat near Kimberly, ID¹

¹Means followed by same letter do not significantly differ (P=0.05, LSD).

²Weed species evaluated for control were: common lambsquarters (CHEAL), kochia (KCHSC), Russian thistle (SASKR), wild oat (AVEFA), and green foxtail (SETVI).

³A19278 is an unregistered chemical. Pinoxaden is sold as Axial XL. A20916A is an unregistered chemical. Pinoxaden/fluroxypyr is Axial Star.

Flrsulm/pyrxsulm/flurxypyr is florasulam/pyroxsulam/fluroxypyr and is sold as GoldSky. MCPA LVE is sold as Rhonox. AMS contains ammonium sulfate and crop oil and is sold as Class Act NG. Thifensulfuron/tribenuron-1 is a 1:1 formulation and sold as Affinity Broadspec. Bromoxynil/MCPA is a 1:1 formulation and sold as Bronate Advanced. Bromoxynil/pyrasulfotole is sold as Huskie.

<u>Broadleaf weed control in spring wheat with A19278A</u>. Drew Lyon, Brianna Cowan, Rod Rood and Henry Wetzel (Crop and Soil Sciences Department, Washington State University, Pullman, WA, 99164) A field study was conducted on the WSU Cook Agronomy Farm near Pullman, WA to evaluate the efficacy of an experimental herbicide from Syngenta on broadleaf weeds. The soil at the site is a Palouse silt loam with 4.2% organic matter and a pH of 5.0. On April 7, the study area received an application of glyphosate (0.84 lb ae/acre) plus AMS (12 lb per 100 gallons finished spray solution). On April 15, 90 lb/acre 'Diva' spring wheat was planted at a depth of 1.5 using a Horsch air drill with 12-inch row spacing. Fertilizer was applied concurrently at 100, 10 and 15 lb/acre of N:P:K. The experimental design was a randomized complete block with four replications. Plots were eight feet wide by 35 feet in length, trimmed to 33 feet prior to harvest. On May 20, herbicide applications were made using a CO₂ backpack sprayer set to deliver 15 gpa using a spray boom equipped with four, TeeJet XR11002 nozzles on a 20-inch spacing. Conditions were an air temperature of 68°F, relative humidity of 30% and the wind out of the west at 2 mph. The wheat was 6 to 8 inches tall and in the 2-leaf stage. Weeds present at the time of application were common lambsquarters (CHEAL) at 1- to 2-inch diameter and mayweed chamomile (ANTCO) at 1-inch diameter. Plots were harvested on August 22 using a Kincaid 8XP small plot combine.

No crop injury was observed in this experiment (data not shown). All treatments provided excellent control of CHEAL and ANTCO. No significant differences in grain yield were observed. Syngenta's A19278A applied with or without A20916A plus COC, caused no crop injury and provided excellent control of CHEAL and ANTCO.

| | - | July | 2 | August 22 |
|--------------------------|------------|-------------------------|-------------------|-----------|
| | | Common lambsquarters | Mayweed chamomile | |
| Treatment ¹ | Rate | control | control | Yield |
| | lb ae/a | % | | bu/a |
| A19278A | 0.19 | 99 | 94 | 32 |
| A20916A | 0.2% v/v | | | |
| COC | 1.0% v/v | | | |
| A19278A | 0.22 | 100 | 98 | 30 |
| A20916A | 0.2% v/v | | | |
| COC | 1.0% v/v | | | |
| A19278A | 0.25 | 100 | 100 | 39 |
| A20916A | 0.2% v/v | | | |
| COC | 1.0% v/v | | | |
| Pyrasulfotole/bromoxynil | 0.18 lb ai | 100 | 95 | 35 |
| NIS (1) | 0.5% v/v | | | |
| AMS | 1 lb | | | |
| Pyrasulfotole/bromoxynil | 0.18 lb ai | 99 | 91 | 31 |
| MCPA Ester | 0.37 | | | |
| A19278A | 0.19 | 100 | 99 | 32 |
| Pinoxaden/fluroxypyr | 0.15 lb ai | | | |
| A19278A | 0.19 | 100 | 99 | 34 |
| MCPA Ester | 0.37 | | | |
| Pyrasulfotole/bromoxynil | 0.22 lb ai | 100 | 96 | 36 |
| NIS (2) | 0.25% v/v | | | |
| UAN | 32 fl oz | | | |
| Pyrasulfotole/bromoxynil | 0.24 lb ai | 100 | 95 | 39 |
| NIS (2) | 0.25% v/v | | | |
| UAN | 32 fl oz | | | |
| Nontreated Check | | • | | 31 |
| LSD (5%) | | ns | ns | ns |

Broadleaf weed control in spring wheat with A19278A

¹ All treatments were applied POSPOS on May 20.

Italian ryegrass control in spring wheat. Traci A. Rauch and Joan M. Campbell. (Crop and Weed Science Division, University of Idaho, Moscow, ID 83844-2339) A study was established in 'Diva' spring wheat near Moscow, ID to evaluate Italian ryegrass control with pyroxasulfone alone and in combinations with flucarbazone, pinoxaden, and pyroxsulam/fluroxypyr. The plots were arranged in a randomized complete block design with four replications and included an untreated check. All herbicide treatments were applied using a CO₂ pressurized backpack sprayer calibrated to deliver 10 gpa at 32 psi and 3 mph (Table 1). Crop injury and Italian ryegrass control were evaluated visually during the growing season.

| Table 1. Application a | and soil | data. |
|------------------------|----------|-------|
|------------------------|----------|-------|

| S. wheat-variety/seeding date | | Diva – 4/21/14 | |
|--------------------------------|--------------------------|----------------|---------|
| Application date | 5/1/14 | 5/14/14 | 5/22/14 |
| Growth stage | | | |
| Spring wheat | preemergence- germinated | 1 leaf | 3 leaf |
| Italian ryegrass (LOLMU) | preemergence -germinated | spike | 3 leaf |
| Air temperature (F) | 80 | 72 | 79 |
| Relative humidity (%) | 32 | 38 | 46 |
| Wind (mph, direction) | 2, SE | 2, S | 1, NW |
| Cloud cover (%) | 20 | 10 | 0 |
| Soil moisture | good | good | good |
| Soil temperature at 2 inch (F) | 52 | 56 | 75 |
| pH | | 4.9 | |
| OM (%) | | 5.2 | |
| CEC (meq/100g) | | 16.6 | |
| Texture | | silt loam | |

On May 30, flucarbazone + ARY-0547-102 (thifensulfuron/tribenuron at 1:1 ratio) alone or combined with pyroxasulfone preemergence injured spring wheat 5% (Table 2). Pyroxsulam/florasulam/fluroxypyr treatments injured spring wheat 10%. By July 8, no spring wheat injury was visible (data not shown). No treatment at any application time adequately controlled Italian ryegrass. Pinoxaden alone or combined with pyroxasulfone suppressed Italian ryegrass 72% and did not differ from pyroxasulfone applied preemergence followed by flucarbazone + ARY-0547-102 at the 3 leaf stage (65%).

| | | Application | Spring wheat | Italian ryegrass |
|-----------------------------------|---------|---------------------|---------------------|----------------------|
| Treatment ¹ | Rate | timing ² | injury ³ | control ⁴ |
| | lb ai/A | | % | % |
| Pyroxasulfone | 0.053 | preemergence | 0 | 39 |
| Pyroxasulfone | 0.066 | preemergence | 0 | 45 |
| Pyroxasulfone + | 0.053 | preemergence | | |
| flucarbazone + | 0.027 | 3 leaf | | |
| ARY-0547-102 | 0.0125 | 3 leaf | 5 | 65 |
| Pyroxasulfone + | 0.053 | preemergence | | |
| pinoxaden | 0.054 | 3 leaf | 0 | 72 |
| Pyroxasulfone + | 0.053 | preemergence | | |
| Pyroxsulam/fluroxypyr/florasulam | 0.105 | 3 leaf | 10 | 45 |
| Pyroxasulfone + | 0.053 | 1 leaf | | |
| flucarbazone + | 0.027 | 1 leaf | | |
| ARY-0547-102 | 0.0125 | 1 leaf | 0 | 32 |
| Flucarbazone + | 0.027 | 3 leaf | | |
| ARY-0547-102 | 0.0125 | 3 leaf | 5 | 42 |
| Pinoxaden | 0.054 | 3 leaf | 0 | 72 |
| Pyroxsulam/fluroxypyr/florasulam | 0.105 | 3 leaf | 10 | 50 |
| | | | | |
| LSD (0.10) | | | 1 | 18 |
| Density (plants/ft ²) | | | | 10 |

Table 2. Italian ryegrass control in spring wheat with pyroxasulfone alone or in combination near Moscow, ID in 2014.

¹Flucarbazone and pyroxsulam/florasulam/fluroxypyr treatments were applied with ammonium sulfate at 1 lb ai/A and nonionic surfactant at 0.25% v/v. ARY-0547-102 is thifensulfuron/tribenuron at 1:1 ratio.

²Application timing based on wheat growth stage. Delayed pre = seed germinated but not emerged.

³Evaluation date May 30, 2014.

⁴Evaluation date July 8, 2014.

Pyroxasulfone on spring wheat – crop safety and efficacy on Italian ryegrass. Kyle C. Roerig, Andrew G. Hulting, Daniel W. Curtis, and Carol A. Mallory-Smith. (Department of Crop and Soil Science, Oregon State University, Corvallis OR 97331) In 2014 pyroxasulfone received registration in spring and winter wheat. Crop safety and weed control efficacy of pyroxasulfone on winter wheat in western Oregon is well documented. However, at the time of registration no trial had been conducted in western Oregon with pyroxasulfone in spring wheat. Therefore, This trial was conducted to evaluate pyroxasulfone in spring wheat under local conditions. The product label requires waiting until at least 80% of germinated seed have at least a 0.5 inch shoot in both spring and winter wheat. Past results indicate that an application of pyroxasulfone prior to germination is safe on winter wheat in western Oregon. 'Louise' spring wheat was planted and over seeded with Italian ryegrass on March 24, 2014, near Corvallis, Oregon. The first application of pyroxasulfone was made prior to germination at a rate that has been shown to be safe on winter wheat at that timing. Other treatments followed label recommendations. All applications of pyroxasulfone controlled Italian ryegrass. Early preemergent application reduced wheat emergence and reduced yield by 36 bushels per acre, compared to the untreated check. No injury or yield reduction was observed in the other treatments.

| | Rate | Applied | Italian ryegrass ^a control | Spring wheat ^b yield |
|------------------------------------|---------|-------------------------|--|------------------------------------|
| | lb ai/a | Applied | % | bu/a |
| Check | 10 ul/u | | 0 | 107 |
| Pyroxasulfone | 0.093 | pre-germ ^c | 100 | 71 |
| Pyroxasulfone | 0.0664 | germinated d | 100 | 119 |
| Pyroxasulfone | 0.0664 | germinated | 100 | 117 |
| + pyroxasulfone | 0.0664 | spike ^e | | |
| Pyroxasulfone | 0.106 | spike | 100 | 113 |
| Pyroxasulfone | 0.106 | three leaf ^f | 100 | 119 |
| + pinoxaden | 0.054 | three leaf | | |
| Pyroxasulfone | 0.106 | three leaf | 100 | 115 |
| + flucarbazone | 0.0273 | three leaf | | |
| Pyroxasulfone | 0.106 | three leaf | 100 | 118 |
| + florasulam-fluroxypyr-pyroxsulam | 0.105 | three leaf | | |
| LSD (P=.05) | | | 0 | 10.0 |

Table. Timings and tank mix applications of pyroxasulfone to spring wheat.

^aEvaluated 6/5/2014

^bHarvested 8/20/2014

^cApplied 3/26/2014, prior to wheat germination

^dApplied 4/2/2014, when 80% of germinated seed had at least a 0.5 inch shoot

^eApplied 4/8/2014, at wheat spiking

^fApplied 4/21/2014, to three leaf wheat

Wild oat control in spring wheat with flucarbazone-sodium. Drew Lyon, Brianna Cowan, Derek Appel, Rod Rood and Henry Wetzel (Crop and Soil Sciences Department, Washington State University, Pullman, WA, 99164) A study was conducted near Egypt, WA to determine the efficacy of flucarbazone-sodium on wild oat (AVEFA) in spring wheat. The soil at the site is a Broadax silt loam with 8.2% organic matter and a pH of 6.7. On May 17, 75 lb/acre 'Diva' soft white spring wheat was planted to a one inch depth using a Yielder 1818 drill on a 10-inch row spacing. Fertilizer was applied concurrently at a depth of three inches at 60, 10 and 10 lb/acre N:P:S. The experimental design was a randomized complete block with four replications. Plots were eight feet wide by 35 feet in length, trimmed to 33 feet prior to harvest. An early post-emergence (EPOST) herbicide application was made on June 6 with air temperature 78°F, relative humidity 18% and wind from the northeast at 5 to 7 mph. Wheat was at the three-leaf stage and wild oat had two leaves. A late post-emergence (LPOST) herbicide application was made on June 20 with air temperature was 66°F, relative humidity 60%, and the wind was from the south at 4 to 9 mph. The wheat had four to eight tillers and was 11 to 12 inches tall. The wild oat had two to five tillers and was four to seven inches tall. All herbicide applications were completed using a CO₂ backpack sprayer set to deliver 15 gpa using a spray boom equipped with four, TeeJet XR11002 nozzles on a 20-inch spacing. Plots were harvested on August 27 using a Kincaid 8XP plot combine.

On June 28, significant crop injury was observed with all LPOST treatments except pinoxaden. By July 16, no significant crop injury was observed in any treatment. On June 28, wild oat control with all EPOST treatments was excellent, but insufficient time had elapsed following the LPOST treatments to accurately evaluate control. On July 16, all EPOST treatments were still providing excellent control of wild oat, as were all LPOST treatments except for flucarbazone-sodium plus thifensulfuron/tribenuron or florasulam/fluroxypyr/pyroxsulam, which were providing fair to good control. For these last two treatments, the two week delay in application between EPOST and LPOST treatments resulted in a significant reduction in wild oat control. No significant differences in grain yield were observed.

| | | | Jur | ie 28 | Ju | ly 16 | Aug 27 |
|--|-------------------------|---------------------|----------------|---------------------|----------------|-------------------|--------|
| Treatment | Rate | Timing ¹ | Crop injury | Wild oat control | Crop injury | Wild oat control | Yield |
| | lb ai/a | | injur j | ••••••• | jui j | • • • • • • • • • | bu/a |
| Flucarbazone-sodium | 0.027 0.25% | EPOST | 6 | 100 | 0 | 94 | 55 |
| NIS | v/v | | | | | | |
| AMS | 1 lb | | | | | | |
| Flucarbazone-sodium Thifensulfuron/ tribenuron | 0.027 0.012 0.25% | EPOST | 4 | 100 | 0 | 100 | 51 |
| NIS | v/v | | | | | | |
| AMS | 1 lb | | | | | | |
| Florasulam/fluroxypyr/ pyroxsulam | 0.1 0.25% | EPOST | 5 | 100 | 0 | 99 | 65 |
| NIS | v/v | | | | | | |
| AMS | 1 lb | | | | | - | |
| Pinoxaden | 0.054 | EPOST | 1 | 100 | 0 | 100 | 59 |
| Flucarbazone-sodium | 0.98 0.25% | LPOST | 13 | 38 | 0 | 95 | 47 |
| NIS | v/v | | | | | | |
| AMS | 1 lb | | | | | | |
| Flucarbazone-sodium Thifensulfuron/ | 0.027 | LPOST | 9 | 30 | 0 | 83 | 53 |
| tribenuron | 0.012 0.25% | | | | | | |
| NIS | v/v | | | | | | |
| AMS | 1 lb | | | | | | |
| Florasulam/fluroxypyr/ pyroxsulam | 0.1 0.25% | LPOST | 18 | 43 | 1 | 78 | 54 |
| NIS | v/v | | | | | | |
| AMS | 1 lb | | | | | | |
| Pinoxaden | 0.054 | LPOST | 4 | 50 | 0 | 99 | 55 |
| Nontreated check | • | | • | • | • | • | 56 |
| LSD (5%) | | | 7 | 9 | ns | 14 | ns |

Table. Wild oat control in spring wheat with flucarbazone-sodium.

¹ Treatments were applied on June 6 and 20, EPOST and LPOST, respectively.

Italian ryegrass control with pyroxasulfone/carfentrazone in wheat. Traci A. Rauch and Joan M. Campbell. (Crop and Weed Science Division, University of Idaho, Moscow, ID 83844-2339) Studies were established to evaluate Italian ryegrass (LOLMU) control with pyroxasulfone/carfentrazone in winter wheat near Moscow and spring wheat near Potlatch, ID. The plots were arranged in a randomized complete block design with four replications and included an untreated check. All herbicide treatments were applied using a CO₂ pressurized backpack sprayer calibrated to deliver 10 gpa at 32 psi and 3 mph (Table 1). At Moscow, the entire study was oversprayed 5 days after planting with glyphosate at 0.77 lb ae/A. Both sites were oversprayed with pyrasulfotole/bromoxynil at 0.21 lb ai/A, clopyralid/fluroxypyr at 0.188 lb ae/A and thifensulfuron/tribenuron at 0.031 lb ai/A for broadleaf weed control on May 15 at Moscow and June 16, 2014 at Potlatch. Wheat injury, Italian ryegrass and mayweed chamomile control were evaluated visually during the growing season. Grain was harvested with a small plot combine on August 18 at Moscow and September 8, 2014 at Potlatch.

| Location | | Moscow, | ID | | Potlate | h, ID | | |
|--------------------------------|------------------------------|---------------|---------------|--------------------------|---------------|------------|-----------|--|
| Wheat variety – seeding date | Winter-'Trifecta' - 10/10/13 | | | Spring – 'Whit' – 5/1/14 | | | | |
| Application date | 10/9/13 | 10/16/13 | 5/2/14 | 5/1/14 | 5/8/14 | 5/22/14 | 6/5/14 | |
| Application timing | preplant | postplant pre | postemergence | preplant | postplant pre | early post | late post | |
| Wheat | | pre | 1 tiller | | pre | 1 tiller | 2 tiller | |
| Mayweed chamomile | | | | pre | pre | 0.5 inch | 2 inch | |
| Italian ryegrass | pre | pre | 3 leaf | pre | pre | 2 leaf | 3 leaf | |
| Air temperature (F) | 50 | 61 | 69 | 75 | 58 | 81 | 63 | |
| Relative humidity (%) | 81 | 54 | 54 | 42 | 69 | 28 | 63 | |
| Wind (mph, direction) | 0 | 1, SW | 0 | 2, S | 4, ESE | 0 | 2, SW | |
| Cloud cover (%) | 30 | 60 | 10 | 10 | 100 | 0 | 0 | |
| Soil moisture | adequate | adequate | adequate | adequate | adequate | adequate | adequate | |
| Soil temperature at 2 inch (F) | 40 | 45 | 52 | 50 | 44 | 59 | 59 | |
| Dew present? | no | no | yes | no | no | no | no | |
| Next rain occurred | 10/9/13 | 11/2/13 | 5/4/14 | 5/4/14 | 5/28/14 | 5/28/14 | 6/17/14 | |
| pH | 4.7 | | | | 4.6 | 5 | | |
| OM (%) | 4.4 | | | 4.0 | | | | |
| CEC (meq/100g) | 14.1 | | | 14.8 | | | | |
| Texture | | silt loan | 1 | | silt lo | am | | |

Table 1. Application and soil data.

At Moscow, pyroxasulfone/carfentrazone preplant and postplant pre treatments, except alone preplant at 0.094 lb ai/A and alone postplant pre at 0.078 lb ai/A, injured winter wheat 10 to 16% (Table 2). By mid-June, strips of winter wheat were drying down at a faster rate in portions of some of the plots making injury ratings confounded. The winter wheat dry down was caused by gravel strips in the soil. Italian ryegrass control was 90% or greater with all preplant and postplant pre treatments. Winter wheat yield and test weight were confounded by the gravel strips.

At Potlatch, pyroxasulfone/carfentrazone preplant and pyroxasulfone/carfentrazone + pyroxsulam/fluroxypyr/ florasulam treatments injured wheat 5 to 12% on June 4 (Table 3). By July 14, only flucarbazone + pyroxsulam/fluroxypyr/florasulam caused 14% wheat injury. Pyrasulfotole/bromoxynil and pyroxsulam/ fluroxypyr/florasulam treatments, except at the 2 tiller timing, controlled mayweed chamomile 90% or greater. Pyroxasulfone/carfentrazone + sulfentrazone suppressed mayweed chamomile 77%. On June 5, pyroxasulfone/carfentrazone preplant alone or in combination controlled Italian ryegrass 84 to 94%, while pyroxasulfone/carfentrazone applied postplant pre or postemergence with pyroxsulam/fluroxypyr/florasulam and flucarbazone + pyroxsulam/fluroxypyr/florasulam controlled Italian ryegrass 71 to 89%. By July 14, pyroxsulam/fluroxypyr/florasulam combined with flucarbazone or pyroxasulfone/carfentrazone preplant suppressed Italian ryegrass 70 and 71%, respectively. No treatment controlled Italian ryegrass by that date. Spring wheat yield was 33 to 40% greater in all pyroxasulfone/carfentrazone preplant treatments compared to the untreated check. Wheat test weight did not differ between treatments including the untreated check.

| | | | Wheat | LOLMU | Wheat ⁵ | | |
|-----------------------------------|---------|---------------------------------|---------------------|----------------------|--------------------|-------------|--|
| Treatment ¹ | Rate | Application timing ² | injury ³ | control ⁴ | Yield | Test weight | |
| | lb ai/A | | % | % | bu/A | lb/bu | |
| Pyroxasulfone/carfentrazone | 0.094 | preplant | 6 | 92 | 35 | 58.3 | |
| Pyroxasulfone/carfentrazone | 0.117 | preplant | 12 | 94 | 36 | 58.6 | |
| Pyroxasulfone/carfentrazone | 0.078 | postplant pre | 5 | 94 | 38 | 58.5 | |
| Pyroxasulfone/carfentrazone | 0.117 | postplant pre | 11 | 92 | 34 | 58.7 | |
| Pyroxasulfone/carfentrazone + | 0.094 | postplant pre | | | | | |
| sulfentrazone | 0.125 | postplant pre | 16 | 94 | 32 | 57.9 | |
| Pyroxasulfone/carfentrazone + | 0.094 | postplant pre | | | | | |
| pyrasulfotole/bromoxynil + | 0.241 | 1 tiller | | | | | |
| MCPA ester | 0.463 | 1 tiller | 12 | 94 | 34 | 58.0 | |
| Pyroxasulfone/carfentrazone + | 0.094 | preplant | | | | | |
| pyroxsulam | 0.105 | 1 tiller | 10 | 92 | 32 | 57.6 | |
| Pyroxasulfone/carfentrazone + | 0.078 | postplant pre | | | | | |
| pyroxsulam | 0.105 | 1 tiller | 14 | 90 | 34 | 58.3 | |
| Pyroxasulfone/carfentrazone + | 0.094 | 1 tiller | | | | | |
| pyroxsulam | 0.105 | 1 tiller | 4 | 66 | 32 | 57.7 | |
| Flucarbazone + | 0.027 | 1 tiller | | | | | |
| pyroxsulam | 0.105 | 1 tiller | 0 | 44 | 32 | 58.3 | |
| Pyrasulfotole/bromoxynil + | 0.241 | 1 tiller | | | | | |
| MCPA ester | 0.463 | 1 tiller | 0 | | 27 | 57.2 | |
| Untreated check | | | | | 32 | 58.7 | |
| LSD (0.05) | | | 9 | 13 | NS | NS | |
| Density (plants/ft ²) | | | | 20 | | | |

Table 2. Winter wheat response and Italian ryegrass control with pyroxasulfone/carfentrazone near Moscow, ID in 2014.

¹A 90% nonionic surfactant at 0.25% v/v and ammonium sulfate at 1.5 lb ai/A was applied with pyroxsulam.

²Application timing based on winter wheat growth stage. Preplant = 1 day before planting. Postplant pre = post-plant preemergence wheat that was germinated.

³Wheat injury evaluated on May 16, 2014

 4 LOLMU = Italian ryegrass. Evaluation date May 16, 2014. Pyrasulfotole/bromoxynil + MCPA ester does not control grass weeds and therefore was excluded from the Italian ryegrass control analysis.

⁵Wheat yield and test weight confounded by differential dry down in random strips thought out study.

| | | | | | We | ed control | | | |
|-----------------------------------|---------|---------------------|--------|---------|--------------------|------------|--------|-------|-------------|
| | | Application | Wheat | injury | | LOL | MU^4 | | Wheat |
| Treatment ¹ | Rate | timing ² | June 4 | July 14 | ANTCO ³ | 6/5 | 7/14 | Yield | Test weight |
| | lb ai/A | | % | % | % | % | % | bu/A | lb/bu |
| Pyroxasulfone/carfentrazone | 0.094 | preplant | 5 | 2 | 20 | 84 | 35 | 40 | 61.3 |
| Pyroxasulfone/carfentrazone | 0.117 | preplant | 5 | 1 | 42 | 89 | 68 | 43 | 61.2 |
| Pyroxasulfone/carfentrazone | 0.078 | postplant pre | 0 | 5 | 45 | 20 | 28 | 32 | 60.9 |
| Pyroxasulfone/carfentrazone | 0.117 | postplant pre | 0 | 4 | 42 | 18 | 43 | 33 | 60.8 |
| Pyroxasulfone/carfentrazone + | 0.094 | postplant pre | | | | | | | |
| sulfentrazone | 0.125 | postplant pre | 1 | 2 | 77 | 22 | 32 | 34 | 61.1 |
| Pyroxasulfone/carfentrazone + | 0.094 | postplant pre | | | | | | | |
| pyrasulfotole/bromoxynil + | 0.241 | 1 tiller | | | | | | | |
| MCPA ester | 0.463 | 1 tiller | 0 | 2 | 95 | 30 | 31 | 33 | 60.7 |
| Pyroxasulfone/carfentrazone + | 0.094 | preplant | | | | | | | |
| pyroxsulam/fluroxypyr/florasulam | 0.105 | 1 tiller | 12 | 2 | 95 | 94 | 71 | 39 | 60.7 |
| Pyroxasulfone/carfentrazone + | 0.078 | postplant pre | | | | | | | |
| pyroxsulam/fluroxypyr/florasulam | 0.105 | 1 tiller | 6 | 5 | 94 | 89 | 51 | 38 | 60.8 |
| Pyroxasulfone/carfentrazone + | 0.094 | 1 tiller | | | | | | | |
| pyroxsulam/fluroxypyr/florasulam | 0.105 | 1 tiller | 6 | 1 | 90 | 71 | 38 | 32 | 61.1 |
| Flucarbazone + | 0.027 | 1 tiller | | | | | | | |
| pyroxsulam/fluroxypyr/florasulam | 0.105 | 2 tiller | 2 | 14 | 40 | 75 | 70 | 37 | 61.2 |
| Pyrasulfotole/bromoxynil + | 0.241 | 1 tiller | | | | | | | |
| MCPA ester | 0.463 | 1 tiller | 0 | 0 | 95 | | | 24 | 60.6 |
| Untreated check | | | | | | | | 26 | 60.6 |
| LSD (0.05) | | | 4 | 7 | 19 | 23 | 22 | 7 | NS |
| Density (plants/ft ²) | | | | | 10 | 3 | 0 | | |

Table 3. Spring wheat response, mayweed chamomile and Italian ryegrass control with pyroxasulfone/carfentrazone near Potlatch, ID in 2014.

¹A 90% nonionic surfactant at 0.25% v/v and ammonium sulfate at 1 lb ai/A was applied with pyroxsulam/fluroxypyr/florasulam and flucarbazone treatments.

²Application timing based on wheat growth stage. Preplant = 4 hours before planting. Postplant pre = post-plant preemergence wheat that was germinated. ³ANTCO = mayweed chamomile. Evaluation date June 4, 2014

 4 LOLMU = Italian ryegrass. Pyrasulfotole/bromoxynil + MCPA ester does not control grass weeds and therefore was excluded from the Italian ryegrass control analysis.

<u>Rattail fescue and downy brome control in winter wheat</u>. Traci A. Rauch and Joan M. Campbell. (Crop and Weed Science Division, University of Idaho, Moscow, ID 83844-2339) A study was established in 'Ovation' winter wheat to evaluate rattail fescue and downy brome control with flucarbazone, flufenacet/metribuzin and pyroxasulfone combinations near Moscow, ID. The plots were arranged in a randomized complete block design with four replications and included an untreated check. All herbicide treatments were applied using a CO_2 pressurized backpack sprayer calibrated to deliver 10 gpa at 32 psi and 3 mph (Table 1). The entire study was oversprayed on May 7, 2014 with pyrasulfotole/bromoxynil at 0.19 lb ai/A and thifensulfuron/tribenuron at 0.025 lb ai/A for broadleaf weed control and with azoxystrobin/propiconazole at 0.09 lb ai/A for stripe rust control. Crop injury, rattail fescue and downy brome control were evaluated visually during the growing season.

| Winter wheat seeding date | | 10/15/13 | |
|--------------------------------|-----------------------|-----------|----------|
| Application date | 10/24/13 | 5/1/14 | 5/13/14 |
| Growth stage | | | |
| Winter wheat | pre (seed germinated) | 3 tiller | 3 tiller |
| Rattail fescue (VLPMY) | pre | 1 tiller | 2 tiller |
| Downy brome (BROTE) | pre | 1 tiller | 2 tiller |
| Air temperature (F) | 65 | 39 | 61 |
| Relative humidity (%) | 56 | 98 | 50 |
| Wind (mph, direction) | 1, E | 0 | 3, N |
| Cloud cover (%) | 0 | 0 | 20 |
| Dew present? | no | yes | no |
| Soil moisture | adequate | adequate | adequate |
| Soil temperature at 2 inch (F) | 45 | 40 | 45 |
| Next rain occurred | 11/2/13 | 5/4/14 | 5/28/14 |
| pH | | 4.5 | |
| OM (%) | | 3.6 | |
| CEC (meq/100g) | | 16 | |
| Texture | | silt loam | |

Table 1. Application and soil data.

Flufenacet/metribuzin and pyroxasulfone treatments, except pyroxasulfone + pinoxaden, injured wheat 15 to 34% (Table 2). Shallow seeding, lack of row closure, and a thick rattail fescue residue layer (poor seed to soil contact) increased the level of injury caused by the herbicides. Flufenacet/metribuzin alone at 0.0425 lb ai/A, flufenacet/metribuzin and pyroxasulfone combinations (except with pinoxaden), flucarbazone treatments, and pyroxasulfone or flufenacet/metribuzin combined with pyroxsulam or flucarbazone plus ARY-0547-102 (thifensulfuron/tribenuron at a 1 to 1 ratio) controlled downy brome 91 to 94%. Pinoxaden or flucarbazone alone and ARY-0454-122 (new flucarbazone formulation) + ARY-0547-102 did not control downy brome.

| | | Application | Wheat | Rattail fescue | Downy brome |
|-----------------------------------|---------|---------------------|--------|----------------------|----------------------|
| Treatment ¹ | Rate | timing ² | injury | control ³ | control ⁴ |
| | lb ai/A | | % | % | % |
| Flufenacet/metribuzin | 0.34 | pre | 15 | 48 | 83 |
| Flufenacet/metribuzin | 0.425 | pre | 19 | 98 | 90 |
| Pyroxasulfone | 0.067 | pre | 21 | 78 | 80 |
| Flufenacet/metribuzin + | 0.34 | pre | | | |
| flucarbazone + | 0.27 | 2 tiller | | | |
| ARY-0547-102 | 0.0125 | 2 tiller | 34 | 98 | 94 |
| Pyroxasulfone + | 0.067 | pre | | | |
| flucarbazone + | 0.027 | 2 tiller | | | |
| ARY-0547-102 | 0.0125 | 2 tiller | 21 | 99 | 93 |
| Flufenacet/metribuzin + | 0.34 | pre | | | |
| pyroxsulam | 0.0164 | 2 tiller | 28 | 93 | 94 |
| Pyroxasulfone + | 0.067 | pre | | | |
| pyroxsulam | 0.0164 | 2 tiller | 21 | 98 | 91 |
| Flufenacet/metribuzin + | 0.34 | pre | | | |
| pinoxaden | 0.054 | 2 tiller | 20 | 75 | 80 |
| Pyroxasulfone + | 0.067 | pre | | | |
| pinoxaden | 0.054 | 2 tiller | 2 | 80 | 84 |
| ARY-0454-122+ | 0.027 | 1 tiller | | | |
| ARY-0547-102 | 0.0125 | 1 tiller | 0 | 91 | 46 |
| Flucarbazone + | 0.027 | 1 tiller | | | |
| ARY-0547-102 | 0.0125 | 1 tiller | 6 | 86 | 66 |
| Pyroxsulam | 0.0164 | 1 tiller | 8 | 53 | 91 |
| Flucarbazone | 0.027 | 2 tiller | 12 | 90 | 46 |
| Flucarbazone + | 0.027 | 2 tiller | | | |
| ARY-0547-102 | 0.0125 | 2 tiller | 13 | 95 | 80 |
| Pyroxsulam | 0.0164 | 2 tiller | 10 | 90 | 72 |
| Pinoxaden | 0.054 | 2 tiller | 5 | 6 | 35 |
| LSD (0.05) | | | 14 | 32 | 26 |
| Density (plants/ft ²) | | | | 15 | 10 |

Table 2. Rattail fescue control in winter wheat with flucarbazone, flufenacet/metribuzin, and pyroxasulfone combinations near Moscow, ID in 2014.

¹Glyphosate at 0.75 lb ae/A and ammonium sulfate at 1 lb ai/A were applied to the entire study at the preemergence timing, except the untreated check plots. ARY-0547-102 is a 1:1 ratio of thifensulfuron and tribenuron. ARY-0454-122 is a new formulation of flucarbazone. A non-ionic surfactant at 0.25% v/v and ammonium sulfate at 1 lb ai/A were applied with flucarbazone and pyroxsulam treatments.

²Application timing based on grass weed growth stage.

³Evaluation date June 28, 2014. Only 3 replications were analyzed.

⁴Evaluation date May 27, 2014.

Italian ryegrass control with flumioxazin and pyroxasulfone in winter wheat. Traci A. Rauch and Joan M. Campbell. (Crop and Weed Science Division, University of Idaho, Moscow, ID 83844-2339) Studies were established in winter wheat to evaluate Italian ryegrass control with flumioxazin, pyroxasulfone, and flufenacet/metribuzin. The plots were arranged in a randomized complete block design with four replications and included an untreated check. All herbicide treatments were applied using a CO_2 pressurized backpack sprayer calibrated to deliver 10 gpa at 32 psi and 3 mph (Table 1). Fertilizer was applied with the seed drill in the direct seed system and before planting in the conventional tillage systems. Crop injury and weed control were evaluated visually during the growing season.

| Location | Moscow, ID | Genesee, ID | Lapwai, ID |
|-----------------------------------|-----------------------|----------------------|-------------------------------|
| Tillage system | conventional | conventional | direct seed |
| Winter wheat-variety/seeding date | 'Trifecta' - 10/10/13 | 'Ovation' - 10/14/13 | 'Ovation' - 10/17/13 |
| Application date | 11/1/13 | 11/11/13 | 10/22/13 |
| Growth stage | | | |
| Winter wheat | spike | spike | preemergence - not germinated |
| Italian ryegrass (LOLMU) | spike | spike | preemergence - not germinated |
| Mayweed chamomile (ANTCO) | | | preemergence - not germinated |
| Air temperature (F) | 53 | 54 | 64 |
| Relative humidity (%) | 72 | 82 | 65 |
| Wind (mph, direction) | 1, S | 0 | 1, NE |
| Cloud cover (%) | 0 | 60 | 0 |
| Soil moisture | adequate | wet | dry |
| Soil temperature at 2 inch (F) | 34 | 42 | 45 |
| Next moisture occurred on: | 11/2/13 | 11/16/13 | 11/2/13 |
| pH | 4.7 | 5.0 | 5.0 |
| OM (%) | 4.4 | 4.0 | 3.7 |
| CEC (meq/100g) | 14.1 | 18.6 | 21.1 |
| Texture | silt loam | silt loam | silt loam |

At Moscow on May 16, pyroxasulfone plus flumioxazin at 0.048 lb ai/A and flufenacet/metribuzin injured wheat 22 and 28%, respectively, but did not differ from pyroxasulfone plus flumioxazin at 0.032 ib ai/A (18%) (Table 2). By mid-June, strips of winter wheat were drying down at a faster rate in portions of some of the plots making injury ratings confounded. The accerlated winter wheat dry down was caused by gravel strips in the soil. All treatments, except flumioxazin alone, controlled Italian ryegrass 86 to 93%.

At Genesee on May 20, pyroxasulfone plus flumioxazin at 0.048 lb ai/A injured wheat 17% (Table 2). By June 23, no wheat injury was visible (data not shown). At Genesee, Italian ryegrass control ranged from 74 to 90% with all treatments except flumioxazin alone (41%).

At Lapwai on May 16, flufenacet/metribuzin and pyroxasulfone flumioxazin combinations injured winter wheat 12 to 30% (Table 3). By July 7, wheat injury (19 to 29%) was still visible with pyroxasulfone flumioxazin combinations only. All treatments containing pyroxasulfone controlled Italian ryegrass 88 to 95%. Flufenacet/metribuzin suppressed Italian ryegrass 72%. Flumioxazin alone did not control Italian ryegrass (45%).

| | | Winter w | neat injury | Italian ryegrass control | | |
|-----------------------------------|---------|---------------------|----------------------|--------------------------|----------------------|--|
| Treatment | Rate | Moscow ¹ | Genesee ² | Moscow ³ | Genesee ⁴ | |
| | lb ai/A | % | % | % | % | |
| Flumioxazin | 0.032 | 10 | 8 | 57 | 41 | |
| Pyroxasulfone | 0.053 | 10 | 0 | 91 | 78 | |
| Pyroxasulfone + | 0.053 | | | | | |
| flumioxazin | 0.032 | 18 | 8 | 86 | 87 | |
| Pyroxasulfone + | 0.053 | | | | | |
| flumioxazin | 0.048 | 22 | 17 | 93 | 90 | |
| Flufenacet/metribuzin | 0.425 | 28 | 2 | 91 | 73 | |
| | | | | | | |
| LSD (0.06) | | 11 | 8 | 12 | 20 | |
| Density (plants/ft ²) | | | | 15 | 10 | |

Table 2. Winter wheat injury and Italian ryegrass control with flumioxazin, pyroxasulfone, and flufenacet/ metribuzin in conventional tillage systems in 2014.

¹Evaluation date May 16, 2014.

²Evaluation date May 20, 2014. Only three replications were analyzed.

³Evaluation date May 16, 2014. Only three replications were analyzed.

⁴Evaluation date July 15, 2014.

Table 3. Winter wheat injury, mayweed chamomile and Italian ryegrass control with flumioxazin, pyroxasulfone, and flufenacet/metribuzin in a direct seed system near Lapwai, ID in 2014.

| | | Winter wh | neat injury | ANTCO | LOLMU | |
|-----------------------------------|---------|-----------|-------------|----------------------|----------------------|--|
| Treatment | Rate | May 16 | July 7 | control ¹ | control ¹ | |
| | lb ai/A | % | % | % | % | |
| Flumioxazin | 0.032 | 0 | 0 | 60 | 45 | |
| Pyroxasulfone | 0.08 | 4 | 5 | 38 | 88 | |
| Pyroxasulfone/flumioxazin | 0.143 | 30 | 29 | 92 | 95 | |
| Pyroxasulfone + | 0.08 | | | | | |
| flumioxazin | 0.032 | 15 | 19 | 88 | 90 | |
| Flufenacet/metribuzin | 0.34 | 12 | 8 | 28 | 72 | |
| LSD (0.05) | | 9 | 8 | 15 | 20 | |
| Density (plants/ft ²) | | | | 8 | 10 | |

¹Evaluation date May 16, 2014. ANTCO = mayweed chamomile. LOLMU = Italian ryegrass.

<u>Cereal rye control winter wheat</u>. Traci A. Rauch and Joan M. Campbell. (Crop and Weed Science Division, University of Idaho, Moscow, ID 83844-2339) A study was established in two gene imidazolinone-tolerant 'WB 1081' winter wheat near Kendrick, ID to evaluate cereal rye control with imazamox. Cereal rye has been difficult to control in single-gene imidazolinone-tolerant winter wheat due to winter wheat injury from fall applications of imazamox. The plots were arranged in a randomized complete block design with four replications and included an untreated check. All herbicide treatments were applied using a CO_2 pressurized backpack sprayer calibrated to deliver 10 gpa at 32 psi and 3 mph (Table 1). Crop injury and cereal rye control were evaluated visually during the growing season.

| Table 1. | Application | and | soil | data. |
|----------|-------------|-----|------|-------|
|----------|-------------|-----|------|-------|

| W. wheat variety/seeding date | | 'WB 1081' – 10/11/13 | |
|--------------------------------|--------------|----------------------|----------|
| Application date | 10/30/13 | 11/11/13 | 5/2/14 |
| Growth stage | | | |
| Winter wheat | spike | 1 leaf | 5 tiller |
| Cereal rye | preemergence | 1 leaf | 7 tiller |
| Air temperature (F) | 47 | 52 | 76 |
| Relative humidity (%) | 52 | 83 | 64 |
| Wind (mph, direction) | 0 | 3, SW | 1, SW |
| Cloud cover (%) | 10 | 20 | 30 |
| Soil moisture | good | good | good |
| Soil temperature at 2 inch (F) | 34 | 40 | 55 |
| Next moisture occurred on: | 11/2/13 | 11/23/13 | 5/4/14 |
| pH | | 5.1 | |
| OM (%) | | 4.2 | |
| CEC (meq/100g) | | 23.9 | |
| Texture | | silt loam | |

No treatment at any timing injured winter wheat (data not shown). Imazamox split and spring applications controlled cereal rye 99% (Table 2). Pyroxasulfone did not control cereal rye.

| Table 2. | Cereal r | ve control in | winter | wheat | with | imazamox | near] | Kendrick, | ID in | n 2014. |
|----------|----------|---------------|--------|-------|------|----------|--------|-----------|-------|---------|
| | | | | | | | | | | |

| 11 . / A | | |
|----------|---|---|
| lb ai/A | | % |
| 0.08 | preemergence | 5 |
| 0.094 | 1 leaf | 65 |
| 0.078 | 1 leaf | |
| 0.047 | 7 tiller | 99 |
| 0.0625 | 1 leaf | |
| 0.0625 | 7 tiller | 99 |
| 0.047 | 1 leaf | |
| 0.078 | 7 tiller | 99 |
| 0.094 | 7 tiller | 99 |
| 0.125 | 7 tiller | 99 |
| | 0.08 0.094 0.078 0.047 0.0625 0.0625 0.047 0.047 0.078 0.094 | 0.08 preemergence 0.094 1 leaf 0.078 1 leaf 0.047 7 tiller 0.0625 1 leaf 0.0625 7 tiller 0.047 1 leaf 0.0625 7 tiller 0.047 1 leaf 0.047 7 tiller |

Density (plants/ft²) 1 ¹Imazamox 1 leaf timing treatments were applied with ammonium sulfate at 1 lb ai/A and nonionic surfactant at

0.25% v/v. Imazamox 7 tiller timing treatments were applied with ammonium sulfate at 1 lb ai/A and nonionic suffactant at 0.25% v/v. Imazamox 7 tiller timing treatments were applied with ammonium sulfate at 1 lb ai/A and modified seed oil at 1% v/v.

²Application timing based on cereal rye growth stage.

³Evaluation date July 18, 2014.

Management of multiple resistant annual ryegrass with pyroxasulfone. Kyle C. Roerig, Andrew G. Hulting, Daniel W. Curtis, and Carol A. Mallory-Smith. (Department of Crop and Soil Science, Oregon State University, Corvallis OR 97331) Herbicide resistant Italian ryegrass remains a severe problem wheat fields in western Oregon. As demonstrated by this and other trials flufenacet-metribuzin and pyroxsulam provide unacceptable control in many wheat fields. Pyroxasulfone (Zidua) is a new group 15 herbicide registered for pre and early post-emergent control of grass weeds in wheat. This trial was a continuation of several years of studying pyroxasulfone in winter wheat. Results in this trial were similar to results from previous trials in different locations with different populations of Italian ryegrass. This trial was conducted in a winter wheat field near Amity, Oregon, planted October 18, 2012. Preemergent treatments applied October 25, 2012. Post-emergent applications were applied December 24, 2012 to one tiller wheat. All pyroxasulfone + pyroxsulam treatments controlled 98% or more Italian ryegrass and these plots yielded 105 bushels per acre or more. Flufenacet-metribuzin + pyroxsulam provided poor control of Italian ryegrass and plots yielded 72 bushels per acre. Pyroxsulam alone provided no visually discernible control and these plots vield only 45 bushels per acre. Flufenacet-metribuzin and pyroxsulam provide excellent control of susceptible populations of Italian ryegrass either alone or in combination. In fields where resistant Italian ryegrass is present, pyroxasulfone stands to have a significant positive effect on yield; however, the potential for resistance to pyroxasulfone seems high.

| | | | Italian ryegrass ^a | Winter wheat ^b |
|-----------------------|---------|------------|-------------------------------|---------------------------|
| | Rate | Applied | control | yield |
| | lb ai/a | | % | bu/a |
| Check | | | 0 | 28 |
| Pyroxasulfone | 0.08 | 10/25/2012 | 99 | 105 |
| + pyroxsulam | 0.0164 | 12/24/2012 | | |
| Pyroxasulfone | 0.093 | 10/25/2012 | 98 | 111 |
| + pyroxsulam | 0.0164 | 12/24/2012 | | |
| Pyroxasulfone | 0.106 | 10/25/2012 | 99 | 110 |
| + pyroxsulam | 0.0164 | 12/24/2012 | | |
| Pyroxasulfone | 0.093 | 10/25/2012 | 98 | 111 |
| + saflufenacil | 0.0445 | 10/25/2012 | | |
| + pyroxsulam | 0.0164 | 12/24/2012 | | |
| Flufenacet-metribuzin | 0.426 | 10/25/2012 | 36 | 72 |
| + pyroxsulam | 0.0164 | 12/24/2012 | | |
| Flufenacet-metribuzin | 0.426 | 10/25/2012 | 18 | 52 |
| + pendimethalin | 0.71 | 10/25/2012 | | |
| + pyroxsulam | 0.0164 | 12/24/2012 | | |
| Pendimethalin | 0.71 | 10/25/2012 | 8 | 29 |
| + pyroxsulam | 0.0164 | 12/24/2012 | | |
| Pendimethalin | 1.43 | 10/25/2012 | 0 | 45 |
| + pyroxsulam | 0.0164 | 12/24/2012 | | |
| Pyroxasulfone | 0.08 | 10/25/2012 | 99 | 112 |
| + pendimethalin | 0.71 | 10/25/2012 | | |
| + pyroxsulam | 0.0164 | 12/24/2012 | | |
| Pyroxsulam | 0.0164 | 12/24/2012 | 0 | 45 |
| LSD (P=.05) | | | 16.6 | 19.2 |

Table. Pyroxasulfone applied to multiple resistant Italian ryegrass.

^aEvaluated 6/5/2013

^bHarvested 7/31/2014

Weed seed management during winter wheat harvest. Kyle C. Roerig, Andrew G. Hulting, Daniel W. Curtis, and Carol A. Mallory-Smith. (Department of Crop and Soil Science, Oregon State University, Corvallis OR 97331) Italian ryegrass resistant to multiple herbicide sites of action continues to limit winter wheat production in western Oregon. Italian ryegrass resistant to diclofop was first documented in western Oregon in 1987 (Stanger and Appleby 1989), after less than 10 years of use. Since that time the list of herbicides Italian ryegrass populations have been documented to be resistant to has grown to include diclofop (WSSA group 1), diuron (WSSA group 7), flucarbazone (WSSA group 2), flufenacet (WSSA group 15), mesosulfuron (WSSA group 2), pinoxaden (WSSA group 1), propoxycarbazone (WSSA group 2) and pyroxsulam (WSSA group 2). For example in a 2013 wheat field trial, plots treated with pyroxsulam alone and flufenacet-metribuzin followed by pyroxsulam yielded 45 and 72 bu/a respectively. Untreated plots and plots where Italian ryegrass was controlled yielded 28 and 110 bu/a respectively (Roerig et al. unpublished data). In 2014, pyroxasulfone a new group 15 herbicide that provides pre-emergent and early post-emergent control of grass weeds, including those resistant to flufenacet, was registered for use in wheat. Previous patterns of resistance development in Italian ryegrass indicate that Italian ryegrass will likely develop resistance to pyroxasulfone as well. An Italian ryegrass plant does not have the means to distribute its seed more than a few feet, however harvest equipment does. This factor makes harvest equipment important in the distribution of resistant Italian ryegrass. Some progress has been made in controlling weeds seeds in the chaff, such as use of chaff collection carts, narrow windrow burning and placing the chaff on top of the straw for baling. Additionally, the Harrington Seed Destructor has been in limited use in Australia for several years. This device routes chaff exiting the combine through a cage mill where 90-99% of weeds seeds are destroyed (Walsh et al. 2012). There has also been discussion of major equipment manufacturers integrating milling or microwave systems to destroy weed seeds into the combines they manufacture. This type of equipment may become available for growers in the Pacific Northwest in the future.

Two trials were initiated to test the feasibility and efficacy of weed seed management at harvest. The first was started in 2012. 'Goetze' winter wheat was planted with Italian ryegrass on a 7.2 acre field at the Hyslop Research Farm, near Corvallis, Oregon. The trial area has been maintained according to grower standards including fertilizer, fungicide applications and broadleaf herbicides. Plots are 60 feet wide and 200 feet long. A 10 foot border in one direction and a 30 foot border in the other ensure that plots are not cross contaminated by tillage or harvest operations. The larger border separates plots where tillage and harvest equipment would travel from one plot to the other or turn around. Plots are organized in a randomized complete block with four replications. Treatments include an untreated check (no herbicide, standard harvest practices), propoxycarbazone, propoxycarbazone plus harvest using a chaff collection system and chaff collection alone. Propoxycarbazone was chosen for the herbicide treatment because it is expected to provide marginal control of Italian ryegrass. Thus Italian ryegrass with no herbicide resistance could be planted and we could achieve approximately 50-70% control thereby simulating the level of control which might occur in a wheat field with resistant Italian ryegrass using the best herbicides available. Chaff is collected by an Echo Bearcat debris loader capable of moving 2500 cubic feet per minute which is mounted on a tractor and attached by a hose to a funnel on the back of a John Deere 7700 combine. The mounting system and funnel were fabricated by GK Machine, Donald, Oregon. The chaff is vacuumed as is exits the combine off the sieve and is blown into a wagon towed by the tractor. Following harvest in 2013, the trial area was replanted to 'Goetze' winter wheat and plots were treated with the same herbicide and harvest method as the previous year. No additional Italian ryegrass seed has or will be planted since the initial planting. The field has been planted for a third year of winter wheat and will be treated the same in 2015. In the fall of 2015, the field will be planted to a broadleaf crop typically found in a wheat rotation followed by one more year of wheat. The herbicide treatment will be a graminicide instead of propoxycarbazone during the non-wheat year. The trial is expected to conclude following harvest in 2017. Effects of the treatments have been and will be monitored by measuring the number of plants per square foot in the plots and wheat yield. Plant counts indicate the amount of seed distributed by the combine or shattered from the plant in previous years which is available for germination. Wheat yield will also indicate the relative status of the seed bank and the efficacy of chaff collection in maintaining wheat yield. At the conclusion of the trial soil samples will be collected and Italian ryegrass seedlings will be counted to estimate total seed bank in each plot.

The second trial was established in 2014. A 7.2 acre field adjacent to the first trial was planted with 'Bobtail' winter wheat. This trial will be maintained according to grower standards including fertilizer, fungicide applications and broadleaf herbicides. The previous trial focused on the reduction of the population, while this trial focuses on the prevention of the movement of seed. To accomplish this a strip on one end of each plot was planted with Italian ryegrass. Harvest will be conducted in one direction starting on the end where the Italian ryegrass was planted. The

treatments will be the same for this trial and it will conclude following the third year of wheat harvest. In addition to counts of plants per square foot and yield, this trial will also include seed counts from a series of catch basins placed in the center of the path of the combine during harvest to measure the number of and distance seed is carried inside the combine before being deposited. Tillage between cropping seasons will be conducted opposite of the harvest direction to prevent the possibility of additive effects.

Results for the first year of the first trial were mixed. Following harvest in 2013, emerged seedlings were counted in several sub-samples of each plot. Propoxycarbazone, propoxycarbazone plus chaff collection and chaff collection alone had average populations of 10, 7, and 8 Italian ryegrass plants per square foot, respectively, while the check had an average of 20 plants per square foot. The number of Italian ryegrass plants was not different in the treated plots at p-value 0.05. Yields following one year of harvest were only affected by herbicide treatments and were not affected by chaff collection in the previous year (Table). It would be expected that the plots with a lower population would yield better than the check. However, this was not the case and the reason for these seemingly contradictory results is not clear. Continued evaluation over the coming years of this trial may provide a clearer picture. It was observed that the majority of seed produced by Italian ryegrass shattered before harvest and was not collected by the chaff collection system. It is not clear whether the removal of the remaining seed has an impact on the overall population. No data for the second trial have been collected yet. It is anticipated that the effect of the chaff collection treatment in this setting will be that the seeds from the end of the plot will not be distributed across the plot or may decrease the total population in the plot.

| | Rate | Italian ryegrass count ^a | Winter wheat grain yield ^b |
|-----------------------------------|---------|--|--|
| | lb ai/a | plants/ft ² | bu/a |
| Check | | 20 | 56 |
| Propoxycarbazone | 0.028 | 10 | 90 |
| Propoxycarbazone | 0.028 | 7 | 96 |
| + chaff collection | | | |
| Chaff collection | | 8 | 62 |
| LSD (P=.05) | | 5.4 | 8.4 |
| ^a Evaluated 12/30/2013 | | Э.т | 0.4 |

Table. Italian ryegrass population and wheat yield following one year of chaff collection.

^aEvaluated 12/30/2013

^bHarvested 07/30/2014

Appleby, A. P., P. D. Olsen, D. R. Colbert. 1976. Winter Wheat Yield Reduction from Interference by Italian Ryegrass. Agron. J. 68:463-466

Stanger, C. E., A. P. Appleby. 1989. Italian Ryegrass (*Lolium multiflorum*) Accessions Tolerant to Diclofop. Weed Sci. 37:350-352

Walsh, M. J., R. B. Harrington, S. B. Powles. 2012. Harrington Seed Destructor: A New Nonchemical Weed Control Tool for Global Grain Crops. Weed Sci. 52:1343-1347 ORCF-102 Clearfield[®] winter wheat tolerance to tank-mixes of imazamox and sulfonylurea herbicides. Drew Lyon, Brianna Cowan, Rod Rood and Henry Wetzel (Crop and Soil Sciences Department, Washington State University, Pullman, WA, 99164) A field study was conducted near Prescott, WA to determine the crop safety of tank-mixes of imazamox herbicide with the sulfonylurea (SU) herbicides, thifensulfuron, tribenuron and metsulfuron, on one-gene Clearfield wheat. The purpose of this study was to determine if ORCF-102 has sufficient tolerance to ALS-inhibitors to allow tank-mixing of SU herbicides with imazamox. The soil at this site is a Walla Walla silt loam with 3.8% organic matter and a pH of 5.0. ORCF-102 was planted on October 8, 2013 using a Great Plains drill with 10-inch row spacing and set to a depth between 1.5 to 2 inches. The seeding rate was 95 lb/acre along with 100, 15 and 15 lb/acre of N:P:S. The experimental design was a randomized complete block with four replications. Plots were eight feet wide by 35 feet in length, trimmed to 33 feet prior to harvest. Post-emergence applications took place on April 1 using a CO₂ backpack sprayer set to deliver 15 gpa using a spray boom equipped with four, TeeJet XR11002 nozzles on a 20-inch spacing. The air temperature was 52°F, relative humidity was 66% with the wind out of the southeast at 3 mph. Wheat was at the 3-tiller stage and was between 6 and 10 inches tall. Light weed pressure in the plots prior to herbicide treatment applications was largely controlled by the herbicide treatments or by subsequent hand weeding. Harvest took place on July 17 using an 8XP Kincaid plot combine.

One week after the herbicide treatments were applied, some visual crop injury was noted in all treatments. By one month after application, this visual injury was no longer apparent in treatments without an SU herbicide and in treatments containing thifen/triben/met + pyrasulfotole/bromoxynil + dicamba. Adding clopyralid/fluroxypyr to imazamox + thifen/triben reduced crop injury compared to treatments containing imazamox + thifen/triben alone, but slight crop injury was still visible. No herbicide treatments had significantly reduced head counts when compared to the nontreated check. Plant heights were reduced by all herbicide treatments compared to the nontreated plants. Plots treated with SU herbicides exhibited the greatest reduction in plant height. While several treatments containing an SU herbicide had grain yields significantly lower than the nontreated check, only in the case of imazamox + thifen/triben/met was the higher thifen/triben/met use rate (0.016 lb ai/a) also significantly lower yielding than the lower use rate (0.0097 lb ai/a). The single-gene Clearfield wheat variety, ORCF-102, appears to have marginal tolerance to imazamox plus an SU herbicide tank-mix partner. It does appear, however, that including a synthetic auxin (Group 4) herbicide, such as dicamba or clopyralid/fluroxypyr, may provide some safening from crop injury when an SU herbicide is added to imazamox.

| | | April 8 | April 28 | June 4 | June 4 | July 17 |
|--------------------------------|---------|---------|----------|-------------|-----------------|---------|
| Treatment ¹ | Rate | Crop | injury | Head counts | Plant height | Yield |
| | lb ai/a | | % | #/foot row | inches | bu/a |
| Imazamox | 0.047 | 9 | 0 | 41 | 36 | 99 |
| Imazamox | 0.047 | 9 | 6 | 46 | 33 | 95 |
| Thifen/triben/met ² | 0.0097 | | | | | |
| Imazamox | 0.047 | 15 | 10 | 53 | 34 | 88 |
| Thifen/triben/met | 0.016 | | | | | |
| Imazamox | 0.047 | 11 | 0 | 41 | 35 | 93 |
| Thifen/triben/met | 0.0097 | | | | | |
| Pyrasulfotole/bromoxynil | 0.22 | | | | | |
| Dicamba | 0.062 | | | | | |
| Imazamox | 0.047 | 10 | 0 | 38 | 36 | 96 |
| Thifen/triben/met | 0.016 | | | | | |
| Pyrasulfotole/bromoxynil | 0.22 | | | | | |
| Dicamba | 0.062 | | | | | |
| Imazamox | 0.047 | 15 | 10 | 48 | 34 | 90 |
| Thifen/triben | 0.019 | | | | | |
| Imazamox | 0.047 | 9 | 11 | 47 | 33 | 96 |
| Thifen/triben | 0.025 | | | | | |
| Imazamox | 0.047 | 13 | 5 | 47 | 34 | 94 |
| Thifen/triben | 0.019 | | | | | |
| Clopyralid/fluroxypyr | 0.25 | | | | | |
| Imazamox | 0.047 | 11 | 4 | 42 | 34 | 95 |
| Thifen/triben | 0.025 | | | | | |
| Clopyralid/fluroxypyr | 0.25 | | | | | |
| Pyrasulfotole/bromoxynil | 0.22 | 11 | 0 | 45 | 35 | 97 |
| Dicamba | 0.062 | | | | | |
| Imazamox | 0.047 | 9 | 0 | 44 | 35 | 99 |
| Clopyralid/fluroxypyr | 0.25 | | | | | |
| Nontreated Check | • | • | • | 46 | 37 | 100 |
| LSD (5%) | | ns | 4 | 7 | 2 | 7 |

Table. ORCF-102 Clearfield® winter wheat tolerance to tank-mixes of imazamox and sulfonylurea herbicides.

¹ All treatments were applied post-emergence on April 1 and tank-mixed with 32% UAN and NIS at 2.5% v/v and 0.25% v/v, respectively.

² Thifen is thifensulfuron, triben is tribenuron and met is metsulfuron.

Winter wheat response to pyroxasulfone applied at two timings and followed by irrigation. Traci A. Rauch and Joan M. Campbell. (Crop and Weed Science Division, University of Idaho, Moscow, ID 83844-2339) A study was established near Moscow, ID to evaluate winter wheat response to pyroxasulfone applied at two timings with the early timing supplemented by sprinkler irrigation. The plots were arranged in a randomized complete block design with four replications and included an untreated check. All herbicide treatments were applied using a CO₂ pressurized backpack sprayer calibrated to deliver 10 gpa at 32 psi and 3 mph (Table 1). 'Ovation' winter wheat was planted in the morning on October 14, 2013. Immediately after seeding, pyroxasulfone, 0 days after planting (DAP) timing, was applied. Sprinkler irrigation added ½ inch of water to the entire study by evening At 10 DAP, pyroxasulfone and flufenacet/metribuzin were applied to germinated wheat seed on October 24. No additional irrigation was used. The entire study was oversprayed on April 29, 2014 with pyrasulfotole/bromoxynil at 0.19 lb ai/A and thifensulfuron/tribenuron at 0.025 lb ai/A for broadleaf weed control and with azoxystrobin/propiconazole at 0.09 lb ai/A for stripe rust control. Crop injury was evaluated during the growing season and grain was harvested with a small plot combine on July 30, 2014.

| Table 1. | Application | and soil data | |
|------------|-------------|---------------|---|
| I doite I. | application | and son data | • |

| Tuble 1. Application and son data. | | | |
|------------------------------------|----------------------|--------------------------|--|
| Application date | 10/14/13 | 10/24/13 | |
| Application timing | seeding day (0 DAP) | seed germinated (10 DAP) | |
| Air temperature (F) | 60 | 66 | |
| Relative humidity (%) | 52 | 50 | |
| Wind (mph, direction) | 0 | 1, SE | |
| Cloud cover (%) | 30 | 0 | |
| Soil moisture | adequate | adequate | |
| Soil temperature at 2 inch (F) | 42 | 50 | |
| Next moisture occurred | 10/14/13 - irrigated | 11/2/13 - rain | |
| pH | | 5.2 | |
| OM (%) | 3.2 | | |
| CEC (meq/100g) | 18 | | |
| Texture | silt loam | | |
| | | | |

No visual winter wheat injury was present at any evaluation time (Table 2). Grain yield and test weight did not differ among treatments, including the untreated check.

Table 2. Winter wheat response to pyroxasulfone with two application times and irrigation following 0 DAP timing near Moscow, Idaho in 2014.

| | | Application | _ | | Injury | | | _ | Test |
|-----------------------|---------|-------------|-------|-----|--------|------|------|-------|--------|
| Treatment | Rate | timing | 11/11 | 4/8 | 5/14 | 6/17 | 7/16 | Yield | weight |
| | lb ai/A | DAP | % | % | % | % | % | bu/A | lb/bu |
| Pyroxasulfone | 0.07 | 0 | 0 | 0 | 0 | 0 | 0 | 135 | 61.9 |
| Pyroxasulfone | 0.13 | 0 | 0 | 0 | 0 | 0 | 0 | 139 | 62.1 |
| Pyroxasulfone | 0.07 | 10 | 0 | 0 | 0 | 0 | 0 | 138 | 61.6 |
| Pyroxasulfone | 0.08 | 10 | 0 | 0 | 0 | 0 | 0 | 138 | 62.1 |
| Pyroxasulfone | 0.13 | 10 | 0 | 0 | 0 | 0 | 0 | 142 | 62.3 |
| Pyroxasulfone | 0.16 | 10 | 0 | 0 | 0 | 0 | 0 | 140 | 62.2 |
| Flufenacet/metribuzin | 0.425 | 10 | 0 | 0 | 0 | 0 | 0 | 139 | 61.6 |
| Untreated check | | | | | | | | 138 | 61.4 |
| LSD (0.05) | | | NS | NS | NS | NS | NS | NS | NS |

<u>Newly reported exotic species in Idaho for 2014.</u> Larry Lass and Timothy S. Prather. (Idaho Agricultural Experiment Station, University of Idaho, Moscow, Idaho, 83844-2339). The Lambert C. Erickson Weed Diagnostic Laboratory received 172 specimens and digital images for identification in 2014 (Figure 1). Ninety introduced species were identified. The lab received 23 exotic species that were new weed records for the county with five of these species being state records (see Table 1 and Figure 2). A total of 27 counties in Idaho submitted samples (Figure 3) and we had on-line photo submissions from western states, Missouri, New Mexico, New York, North Dakota, Wyoming and British Columbia and Ontario, Canada. Latah and Twin Falls counties sent in *Setaria italica*, a new species to Idaho. *Setaria italica*, also known as foxtail millet or Chinese millet, is a cultivated millet dating back to 6,000 BC (Copper Age). Seeds were valued and traded across Asia and the Fertile Crescent into Europe. Seed first appeared in central Europe in 2,000 BC (Bronze Age). Chinese millet is currently the second most widely planted millet in the world. Although listed as a weedy species in the Southeastern United States, it has recently found new life as a cover crop or a fall crop in many western states. *Setaria italica* has the potential to be weedy along roadsides and field borders in Idaho based on information from adjacent states.

| COUNTY | FAMILY | GENUS | SPECIES | COMMON NAME |
|-------------|------------------|--------------|--------------|----------------------|
| Ada* | Asteraceae | Centaurea | calcitrapa | purple starthistle |
| Ada | Chenopodiaceae | Chenopodium | murale | nettleleaf goosefoot |
| Benewah | Fabaceae | Lotus | corniculatus | birdsfoot trefoil |
| Blaine | Asteraceae | Centaurea | cyanus | cornflower |
| Bonneville | Brassicaceae | Lepidium | campestre | field pepperweed |
| Camas | Liliaceae | Ornithogalum | umbellatum | star of Bethlehem |
| Canyon* | Solanaceae | Datura | quercifolia | oakleaf datura |
| Cassia | Ranunculaceae | Ranunculus | acris | tall buttercup |
| Gem | Brassicaceae | Sisymbrium | altissimum | tumble mustard |
| Gooding | Euphorbiaceae | Euphorbia | dentata | toothed spurge |
| Latah | Boraginaceae | Anchusa | arvensis | small bugloss |
| Latah | Chenopodiaceae | Salsola | iberica | Russian thistle |
| Latah* | Poaceae | Setaria | italica | foxtail millet |
| Latah | Papaveraceae | Papaver | dubium | field poppy |
| Latah | Ranunculaceae | Ranunculus | repens | creeping buttercup |
| Madison | Scrophulariaceae | Veronica | arvensis | corn speedwell |
| Nez Perce | Amaranthaceae | Amaranthus | blitoides | prostrate pigweed |
| Nez Perce* | Caryophyllaceae | Silene | vulgaris | bladder campion |
| Nez Perce* | Solanaceae | Solanum | nigrum | black nightshade |
| Nez Perce | Tamaricaceae | Tamarix | ramosissima | saltcedar |
| Owyhee | Cucurbitaceae | Bryonia | alba | white bryony |
| Twin Falls* | Asteraceae | Centaurea | calcitrapa | purple starthistle |
| Twin Falls* | Poaceae | Setaria | italica | foxtail millet |
| Twin Falls | Scrophulariaceae | Verbascum | blattaria | moth mullein |
| Washington | Poaceae | Echinochloa | crus-galli | barnyardgrass |

Table 1. Identified introduced species new to county and state based on Erickson Weed Diagnostic Laboratory records and the USDA Plants Database.

*= New to state

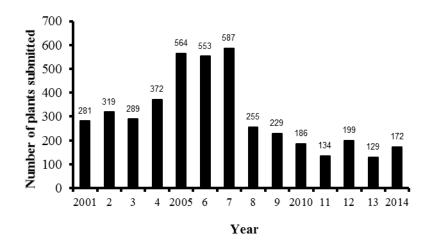


Figure 1. Erickson Weed Diagnostic Laboratory received 172 plants for identification in 2014.

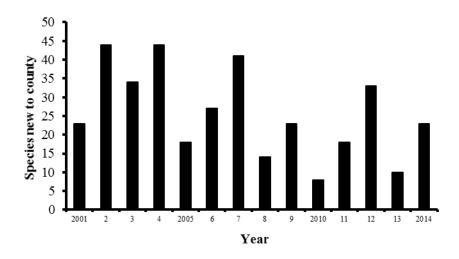


Figure 2. The lab identified 23 exotic species that were new Idaho records in 2014.

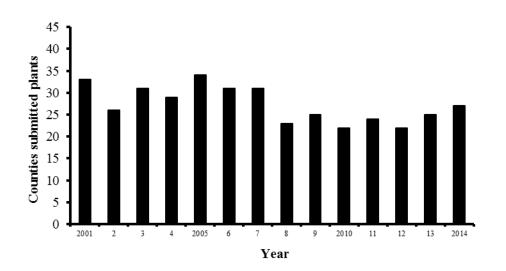


Figure 3. Twenty-seven Idaho counties submitted plants in 2014.

| Anderson, Randy | 21 |
|----------------------|--------------------------|
| Appel, Derek | |
| Belmont, Kelli | |
| Callihan, Robert | |
| Campbell, Joan | |
| Cowan, Brianna | |
| Currie, Randall | |
| Curtis, Daniel | |
| Geier, Patrick | , 35, 38, 42, 45, 50, 52 |
| Frandsen, Kyle | |
| Hulting, Andrew | |
| Lass, Larry | |
| Lym, Rodney | |
| Lyon, Drew | |
| Mallory-Smith, Carol | |
| Morishita, Don | |
| Prather, Timothy. | 77 |
| Rauch, Traci | 58, 63, 66, 68, 70, 76 |
| Roerig, Kyle | |
| Rood, Rod | |
| Turner, Stuart | |
| Umeda, Kai | 16 |
| Wetzel, Henry | |

AUTHOR INDEX

KEYWORD INDEX

| 2, 4-D (RRW97) | |
|---|------------------------|
| 2, 4-D amine (2, 4-D LV4) | |
| 2, 4-D | |
| A19278 | |
| A20916A | |
| acetochlor (Harness Xtra 6.0) | |
| acetochlor (Harness) | |
| acetochlor (Surestart II) | |
| acetochlor (Warrant) | |
| alfalfa (Medicago sativa L.) | 21 |
| amaranth, Palmer (Amaranthus palmeri S.Wats.) | |
| aminocyclopyrachlor (Perspective) | 7, 10, 11, 14 |
| aminocyclopyrachlor (Rejuvra) | |
| aminocyclopyrachlor (RRW97) | |
| aminopyralid (Milestone) | |
| ammonium sulfate (Bronc Max) | |
| ammonium sulfate (Bronc) | |
| ammonium sulfate (Class Act NG) | |
| ammonium sulfate (Premium Blend Max) | |
| ammonium sulfate (S-Sul) | 32, 35, 38, 42, 50, 52 |
| atrazine (Aatrex 4L) | 32, 35, 38, 42, 50, 52 |
| atrazine (Acuron) | |
| atrazine (Anthem ATZ) | |
| atrazine (Cinch ATZ) | |
| atrazine (Harness Xtra 6.0) | |
| atrazine (Lumax EZ) | |
| atrazine (Lumax) | |
| barnyardgrass [Echinochloa crus-galli (L.)P. Beauv] | 77 |
| beet, sugar (Beta vulgaris L.) | |
| bermudagrass, common [Cynodon dactylon (L.) Pers.] | 16 |
| bicyclopyrone (Acuron) | |
| brome, downy (Bromus tectorum L.) | |
| bromoxynil (Bronate Advanced) | |
| bromoxynil (Huskie) | 50, 52, 54, 56, 63, 74 |
| bromoxynil (Starane NXT) | |
| bryony, white (Bryonia alba L.) | 77 |
| bugloss, small [Anchusa arvensis (L.) M. Bieb] | 77 |
| buttercup, creeping (Ranunculus repens L.) | 77 |
| buttercup, tall (Ranunculus acris L.) | 77 |
| campion, bladder (Silene vulgaris Roth) | 77 |
| carfentrazone (Anthem Flex) | |
| chamomile, mayweed (Anthemis cotula L.) | |
| chickpea (Cicer arietinum L.) | |
| chlorosis | |

| | 7 10 11 14 |
|---|--------------------|
| chlorsulfuron (Perspective) | |
| chlorsulfuron | |
| Clearfield wheat | |
| clopyralid (Hornet WDG) | |
| clopyralid (Stinger) | - |
| clopyralid (Surestart II) | |
| clopyralid (Transline) | |
| clopyralid (Widematch) | |
| corn (Zea mays L.) | |
| cornflower (Centaurea cyanus L.) | |
| crabgrass (Digitaria spp.) | |
| crop oil concentrate (Agri-Dex) | |
| crop oil concentrate (Class Act NG) | |
| crop tolerance | |
| datura, oakleaf (Datura quercifolia Kunth) | |
| desmedipham (Betamix) | |
| dicamba (Banvel) | 11, 35, 45, 50 |
| dicamba (Clarity) | |
| dicamba (DiFlexx) | |
| dicamba (Status) | |
| dicamba | 5 |
| diflufenzopyr (Status) | |
| dimethenamid (Outlook) | 23, 26, 29, 38, 48 |
| dimethenamid (Verdict) | |
| diuron | |
| dogbane, prairie (Apocynum cannabinum L.) | 5 |
| epinasty | |
| EPTC (Eptam) | |
| ethofumesate (Nortron SC) | |
| exotic species | |
| fallow | 45 |
| fescue, rattail [Vulpia myuros (L.) C.C. Gmel.] | |
| florasulam (GoldSky) | |
| flucarbazone (ARY-0454-122) | |
| flucarbazone (Everest 2.0) | |
| flufenacet (Axiom) | |
| flumetsulam (Hornet WDG) | |
| flumetsulam (Surestart II) | |
| flumioxazin (Fierce) | |
| flumioxazin (Valor SX) | |
| fluroxypyr (Axial Star) | |
| fluroxypyr (GoldSky) | |
| fluroxypyr (Starane Ultra) | |
| fluroxypyr (Widematch) | |
| fluthiacet (Anthem ATZ) | |
| fluthiacet (Anthem) | |
| | |

| fluthiacet (Solstice) | 32 |
|---|----|
| foramsulfuron (Revolver) | |
| foramsulfuron (Tribute Total) | |
| foxtail, green [Setaria viridis (L.) Beauv.] | |
| foxtail, yellow (<i>Setaria pumila</i> (Poir.) Roem. & Schult) | |
| | |
| glyphosate (Abundit Extra) | |
| glyphosate (Durango DMA) | |
| glyphosate (Halex GT) | |
| glyphosate (Roundup Power Max) | |
| glyphosate (RT-3) | |
| glyphosate (Touchdown Total) | |
| goosefoot, nettleleaf (Chenopodium murale L.) | |
| goosegrass (Eleusine indica L.) | |
| halosulfuron (Tribute Total) | |
| harvest methods | |
| herbicide efficacy | |
| herbicide resistance | |
| herbicide timing | |
| imazamox (Beyond) | |
| imazapic (Pursuit) | 7 |
| imazethapyr (Optill) | |
| indaziflam (Alion) | |
| iodosulfuron (Autumn Super) | |
| isoxadifen (Instigate) | |
| isoxaflutole (Balance Flexx) | |
| isoxaflutole (Balance Pro). | |
| isoxaflutole (Corvus) | |
| kochia (Kochia scoparia (L.) Schrad.) | |
| lambsquarters, common (Chenopodium album L.) | |
| linuron (Lorox) | |
| mallow, common (Malva neglecta Wallr.) | |
| MCPA (Bronate Advanced) | |
| MCPA ester (Rhonox) | |
| mesotrione (Acuron) | |
| mesotrione (Callisto) | |
| mesotrione (Halex GT) | |
| mesotrione (Lumax EZ) | |
| mesotrione (Lumax) | |
| mesotrione (Solstice) | |
| methylated seed oil (Destiny HC) | |
| methylated seed oil (Bestiny IIC) | |
| methylated seed oil (MSO Concentrate) | |
| methylated seed oil (MSO Concentrate) | |
| metolachlor (Acuron) | |
| metolachlor (Cinch ATZ) | |
| metolachlor (Cinch) | |
| | |

| metaleshlar (Dusl Masnum) | 20.48 |
|---|---------------------------------------|
| metolachlor (Dual Magnum) | |
| metolachlor (Halex GT) | |
| metolachlor (Lumax EZ) | |
| metolachlor (Lumax) | |
| metoloachlor (Dual Magnum II) | |
| metribuzin (Axiom) | |
| metribuzin (Sencor) | |
| metsulfuron (Ally Extra) | |
| metsulfuron (Ally XP) | |
| metsulfuron (Rejuvra) | · · · · · · · · · · · · · · · · · · · |
| milkweed, common (Asclepias syriaca L.) | |
| millet, foxtail [Setaria italica (L.) P. Beauv] | |
| mullein, moth (Verbascum blattaria L.) | |
| mustard, tumble (Sisymbrium altissimum L.) | |
| nicosulfuron (Zest) | |
| nightshade, black (Solanum nigrum L.) | 77 |
| nightshade, hairy (Solanum physalifolium Rusby) | |
| no till | |
| non-ionic surfactant (Activator 90) | |
| non-ionic surfactant (Class Act NG) | 54 |
| non-ionic surfactant (Induce) | |
| non-ionic surfactant (R-11) | |
| non-ionic surfactant (Super Spread MSO) | |
| non-ionic surfactant (Superb HC) | |
| oat, wild (Avena fatua L.) | |
| organic farming | |
| oxyfluorfen (Goal) | |
| pendimethalin (Prowl H2O) | |
| peppermint (Mentha piperita L.) | |
| pepperweed, field [Lepidium campestre (L.) W. T. Alton] | |
| phenmedipham (Betamix) | |
| picloram (Tordon 22K) | |
| pigweed, prostrate (Amaranthus blitoides S. Watson) | |
| pigweed, redroot (Amaranthus retroflexus L.) | |
| pinoxaden (Axial Star) | |
| pinoxaden (Axial XL) | |
| poppy, field (Papaver dubium L.) | |
| propoxycarbazone (Olympus) | |
| pyrasulfotole (Huskie) | |
| pyroxasulfone (Anthem ATZ) | |
| pyroxasulfone (Anthem Flex) | |
| pyroxasulfone (Anthem) | |
| pyroxasulfone (Fierce) | |
| pyroxasulfone (V-10206) | |
| pyroxasulfone (V-10200) | |
| pyroxasunone (Zidua) | |
| | |

| pyroxsulam (PowerFlex) | 63, 66, 71 |
|--|------------|
| ragweed, common (<i>Ambrosia artemisiifolia</i> L.) | |
| residual weed control | |
| rimsulfuron (Resolve) | |
| rotation design | , |
| rye, cereal (<i>Secale cereal</i> L.) | |
| rye, cereal (Secale cereal L.) | |
| ryegrass, Italian (<i>Lolium multiflorum</i> L.) | |
| ryegrass, perennial (<i>Lolium perenne</i> L.) | |
| saflufenacil (Optill) | |
| saflufenacil (Sharpen) | |
| saflufenacil (Verdict) | |
| salsify, meadow (<i>Tragopogon pratensis</i> L.) | |
| saltcedar (<i>Tamarix ramosissima</i> Ledeb) | |
| | |
| seed bank managementseed destruction | |
| | |
| shattercane (<i>Sorghum bicolor</i> (L.) Moench) | |
| sorghum, grain (<i>Sorghum bicolor</i> (L.) Moench) | |
| sowthistle, annual (Sonchus oleraceus L.) | |
| sowthistle, perennial (Sonchus arvensis L.) | |
| soybean (<i>Glycine max</i> Merrill) | |
| speedwell, corn (Veronica arvensis L.) | |
| spurge, toothed (<i>Euphorbia dentata</i> Subils) | |
| star-of-Bethlehem (Ornithogalum umbellatum L.) | |
| starthistle, purple (Centaurea calcitrapa L.) | |
| stunting | |
| sulfentrazone (Spartan 4F) | |
| tembotrione (Capreno) | |
| tembotrione (Laudis) | |
| thiencarbazone (Autumn Super) | |
| thiencarbazone (Capreno) | |
| thiencarbazone (Corvus) | |
| thiencarbazone (Tribute Total) | |
| thifensulfuron (Affinity BroadSpec) | |
| thifensulfuron (Ally Extra) | 74 |
| thifensulfuron (ARY-0547-102) | |
| thifensulfuron (Harmony SG) | |
| thistle, Canada (Cirsium arvense L.) | |
| thistle, Russian (Salsola tragus L.) | |
| topramezone (Armezon) | |
| topramezone (Pylex) | 16 |
| tree damage | |
| tree, cottonwood (Populus deltoides W. Burtram ex Marshal) | 14 |
| trefoil, birdsfoot (Lotus corniculatus L.) | 77 |
| tribenuron | 5 |
| tribenuron (Affinity BroadSpec) | |
| | |

| tribenuron (Ally Extra) | |
|---|--------------------------------|
| tribenuron (ARY-0547-102) | |
| triclopyr (Truflon Ester) | |
| triflusulfuron (UpBeet) | |
| urea ammonium nitrate (UAN 32%) | |
| weed seed dispersal | |
| weed seed | |
| wheat, spring (Triticum aestivum L.) | |
| wheat, winter (Triticum aestivum L.) | 63, 65, 68, 70, 71, 72, 74, 75 |
| woodworm, absinth (Artemisia absinthium L.) | |